

1776 Tribute Road, Suite 205 Sacramento, CA 95815 Office: 916.927.7223 Fax: 916.263.3341 www.calfairs.com

AGENDA CALIFORNIA AUTHORITY OF RACING FAIRS BOARD OF DIRECTORS MEETING JOHN ALKIRE, CHAIR 12:30 P.M., TUESDAY, JUNE 7, 2011 VIA TELECONFERENCE

Notice is hereby given that a meeting of the California Authority of Racing Fairs' Board of Directors will commence at 12:30 p.m., Tuesday, June 7, 2011. The meeting will be held at the CARF Conference Room located at 1776 Tribute Road, Sacramento, California 95815.

AGENDA

- I. Date, time and location of next meeting: September 6, 2011 in Sacramento.
- II. Approval of minutes.
- III. Report, discussion and action, if any, on legislative programs for 2011 and beyond.
- IV. Report, discussion and action, if any, on funding disbursements from F&E for CARF programs.
- V. Report, discussion and action, if any, on re-allocation of Change Fund.
- VI. Report, discussion and action, if any, on Finance Committee recommendations regarding 2011 agency dues.
- VII. Discussion and action, if any, on Finance Committee recommendations regarding return of equipment replacement fund deposits held at CARF.
- VIII. Report on Calfairs.net
 - IX. Report on Kiosk project.
 - X. Financials
 - XI. Executive Director's Report



NOTICE CALIFORNIA AUTHORITY OF RACING FAIRS BOARD OF DIRECTORS MEETING JOHN ALKIRE, CHAIR 12:30 P.M., TUESDAY, JUNE 7, 2011 VIA TELECONFERENCE

Notice is hereby given that a meeting of the California Authority of Racing Fairs Board of Directors will commence at 12:30 p.m., Tuesday, June 7, 2011. The meeting will be held at the CARF Conference Room located at 1776 Tribute Road, Sacramento, California 95815.

CARF Board of Directors Meeting Toll Free Dial In Number: (800) 791-2345 Participant Code: 83711#

The Public and members of the California Authority of Racing Fairs Board of Directors may participate from the locations on the following page or in person.



CALIFORNIA AUTHORITY OF RACING FAIRS **Teleconference Meeting Locations**

Alameda County Fair 4501 Pleasanton Avenue Pleasanton, CA 94566

Antelope Valley Fair 2551 West Ave. H Suite 102 Lancaster, CA 93536

The Big Fresno Fair 1121 S. Chance Avenue Fresno, CA 93702

California State Fair 1600 Exposition Blvd. Sacramento, CA 95815

Humboldt County Fair 1250 5th Street Ferndale, CA 95536

Kern County Fair 1142 South P Street Bakersfield, CA 93307

Monterey County Fair 2004 Fairground Road Monterey, CA 93940

National Orange Show 689 South E Street San Bernardino, CA 92408

Riverside National Date Festiva Sonoma County Fair 46-350 Arabia Street Indio, CA 92201

San Bernardino Co. Fair 14800 Seventh Street Victorville, CA 92395

San Joaquin Fair 1658 S. Airport Way Stockton, CA 95206

Santa Barbara Co. Fair 937 Thornburg Street Santa Maria, CA 93458

Shasta District Fair 1890 Briggs Street Anderson, CA 96007 **Solano County Fair** 900 Fairgrounds Drive Vallejo, CA 94589

1350 Bennett Valley Road Santa Rosa, CA 95404

Southern CA Fair 18700 Lake Perris Dr. Perris, CA 92570

Stanislaus County 900 North Broadway Turlock, CA 95380

Tulare County Fair 215 Martin Luther King Tulare, CA 93274

Ventura County Fair 10 West Harbor Blvd Ventura, CA 93001-2706

CALIFORNIA AUTHORITY OF RACING FAIRS Board of Directors Tuesday, May 3, 2011

MINUTES

A teleconference meeting of the California Authority of Racing Fairs Board of Directors was held at 12:30 P.M., Tuesday, May 3, 2011. The meeting was hosted at the California Authority of Racing Fairs Board Room, 1776 Tribute Road, Sacramento, California, 95815.

CARF Board Members attending: John Alkire, Norb Bartosik, Dan Jacobs, Mike Paluszak and Rick Pickering. Joining by conference call: Vince Agnifili and Kelly Violini.

Staff and Guests attending: Christopher Korby, Larry Swartzlander, Heather Haviland, Amelia White, Rick Wood, Raechelle Gibbons, Stuart Titus, Rebecca Desmond, Troy West, Tawny Tesconi, Tom Sawyer, Chris Carpenter and Richard Lewis. Joining by conference call: Louie Brown.

Agenda Item 1 – Date, Time and Location of Next Meeting. The next CARF Board of Directors meeting will be scheduled for June 7, 2011 in Sacramento.

Agenda Item 2 – Approval of Minutes. Mr. Paluszak requested to amend Agenda Item 3, last paragraph, to reflect 15% in initial disbursements from F&E. Mr. Paluszak moved to approve the meeting minutes as amended. Mr. Pickering seconded, unanimously approved.

Agenda Item 3 – Report, Discussion and Action, if any, on Legislative Program for 2011 and Beyond. Mr. Korby reported that the CARF sponsored bill, AB 270, carried by Assembly Member Henry Perea which contains language to eliminate the satellite supervisor position for Fairs in financial hardship is moving forward without opposition.

Agenda Item 4 – Report, Discussion and Action, if any, on Funding Applications and Disbursement Plan for Funds from CDFA F&E for CARF Programs. Mr. Korby reported that the completed application forms have been included as a bound report in the meeting packet. The Sonoma County Fair proposal did not make the original deadline for the packet, but is available as a handout. The Ventura County Fair did not submit an application and has not been in contact with the CARF office. Once the applications are approved by the Board, a two-step disbursement process will begin with F&E releasing 15% of the allocations to Fairs.

Mr. Korby reported that the Live Racing Committee took action to recommend the Board approve the funding applications as presented, with the understanding that the opportunity exists for individual live racing Fairs to return to the Committee with a revised proposal, which could include using a portion of the funds to supplement purses.

Mr. Korby reported that staff has reviewed the proposals and recommends that the Live Racing Committee approve the projects as presented.

Mr. Paluszak moved to approve the applications as recommended by Staff and the Live Racing Committee with the additional caveat to grant the Executive Director authority to approve the Ventura County Fair application after receipt and review. Mr. Pickering seconded, unanimously approved.

Mr. Korby reported that the San Mateo County Fair presented a special set of circumstances in that the Fair has outstanding loans with CARF and F&E. During the April 5, 2011 meeting, the CARF Board recommended that the satellite Capital Improvements' funding for San Mateo County Fair include the following conditions: 1) the SMCF signs a declaration that its 20-mile consent radius for other satellite facilities will apply only within the County of San Mateo; 2) SMCF gives its advance written consent to implementation of a satellite facility at the Cow Palace; 3) SMCF agrees that the funding allocation will be used exclusively to pay down debt on the satellite facility loans from CARF and F&E. In the event that SMCF does not agree to these conditions, the CARF Board recommended that this allocation be disbursed according to a pro-rata formula, based on pari-mutuel handle, to other CARF member Fairs. The Board authorized the Executive Director to work with F&E and San Mateo County Fair on the details of this debt repayment.

Mr. Carpenter reported that he presented the before-mentioned conditions to his Board of Directors. Two of the conditions were deemed acceptable, but the Board will not agree to relinquish the 20-mile radius protection surrounding the satellite. The SMCF Board felt it was unjust to ask the Fair to agree to conditions not placed on other Fairs in order to receive funding. The SMCF Board respectfully requests the CARF Board resend the condition regarding the 20-mile radius protection.

Included in the meeting packet was a written response from F&E regarding Mr. Carpenter's concerns.

Mr. Korby suggested, as a compromise beneficial to all parties, that the San Mateo County Fair waive the 20-mile radius protection for the Alameda County Fair only, for a prospective mini-satellite location in Alameda County. Mr. Carpenter responded that he would be willing to present the proposed compromise to his Board.

Mr. Pickering moved to amend the funding conditions imposed on the San Mateo County Fair during the April 5, 2011 CARF Board of Directors to rescind the requirement for San Mateo to relinquish 20-mile consent radius outside of San Mateo County. As a substitute condition, San Mateo County Fair would enter into an agreement with the Alameda County Fair to allow a mini-satellite wagering facility operated by the Alameda County Fair in Alameda County. Mr. Jacobs seconded, unanimously approved.

Mr. Korby offered to amend the agreement immediately in order to offer the SMCF Board time to review the revised consent requirements.

Mr. Jacobs moved that the CARF Board of Directors grant the Executive Director the authority to accept the agreement with no further Board action if the San Mateo County Fair agrees to the revised consent requirement as approved by the CARF Board. If the San Mateo County Fair does not agree to the revised terms, the funding will be distributed proportionally between the remaining CARF members. Mr. Paluszak seconded, unanimously approved.

Ms. Desmond requested that the Board discuss the details of the San Mateo County Fair loan repayment, specifically percentages. Ms. Desmond recommended either 70/30 or 55/45 split with F&E receiving the larger share in either scenario.

Mr. Pickering moved to recommend a 50/50 split for discussion. Mr. Pickering amended his motion to direct that the San Mateo County Fair loan repayment be structure so that F&E is granted 55 percent of the allocation and CARF is granted 45 percent. Mr. Paluszak seconded, unanimously approved.

Agenda Item 5 – Report, Discussion and Action, on Re-Allocation of Change Fund. Mr. Korby reported that the Live Racing Committee adopted three motions, as a recommendation to the CARF Board, regarding the allocation and disbursements by F&E regarding the Change Fund.

Mr. Korby presented the motions and recommended the CARF Board adopt the motions as a recommendation to F&E. The motions were presented as follows:

Motion:

Recommendation for Allocation of Change Fund

The CARF Board finds the following:

- California Fairs simulcast network cannot operate without a cash bank.
- The Change Fund of \$1,014,000 was first allocated by F&E to CARF in 1987 when simulcasting started in CA. CARF held the Change Fund in trust for twenty-four years.
- The Change Fund is a critical management tool for settlements, reconciliations and distributions when Fairs conduct live horse racing. It plays an essential role in CARF cash flow management during racing operations. CARF uses the Change Fund so as to manage prompt and timely payment of purses to horsemen, payment of commissions to Racing Fairs and payment of commissions ("2% location fees") to satellite Fairs. Fairs and horsemen are reliant on prompt payment of these revenues.
- CARF has continued to hold the Change Fund as security collateral for its share continuing Northern California simulcast operations.
- CARF has also holds the Change Fund on behalf of its members against the eventuality that private tracks in Northern California will close operations and Fairs will once again be required to furnish a cash bank to continue simulcast operations.

Therefore, the CARF Board recommends that the Change Fund of \$1,014,000 be allocated for the purposes noted above.

Motion:

Disbursement of Funding for Change Fund

CARF Board recommends that the Change Fund of \$1,014,000 will be disbursed to two Racing Fairs conducting live racing in 2011 and which <u>not</u> on the "at-risk" Fairs list. Specifically, the CARF Board formally endorses and recommends that F&E disburse the Change Fund to two Fairs: Cal Expo and Fresno District Fair in single payments of \$507,000 to each Fair. These funds are to be used exclusively for the CARF Change Fund.

Motion Directed to Trustee Fairs:

Disbursement of Change Fund

The CARF Board moves that the Fairs entrusted with managing the Track Safety and Maintenance Program funds (Cal Expo and the Fresno District Fair) remit the Change Fund to CARF for use on behalf of all Fairs which conduct live racing within 30 days for to ensure continuation of timely payment of commissions, satellite location fees and purses.

Mr. Pickering moved to approve all three motions, as adopted by the CARF Live Racing Committee, regarding the allocation and disbursements of the Change Fund from F&E, as a recommendation to F&E. Mr. Paluszak seconded, unanimously approved.

Agenda Item 6 – Discussion and Action, if any, on FY2011/2012 Expenditure Plan Proposed by CDFA F&E. Mr. Korby stated that the 2011/2012 CDFA Network of Fairs Expenditure Plan was recently released and is included in the meeting packet.

Ms. Desmond reported that the expenditure plan will focus on community relevance, fiscal and policy oversight and intervention and transition. Ms. Desmond stated that F&E is facing a new era of oversight and administrative support while retaining approximately half of the current staff.

Mr. Pickering thanked Ms. Desmond for working diligently to return funds to CARF for use at live racing and satellite wagering Fairs.

Agenda Item 7 – Report, Discussion and Action, if any, on Possible of Restructuring of Fairs. Mr. Korby stated that a report is included in the meeting packet titled "Concept and Proposal – Revise California Food & Agricultural Code to Create a New Category of Fair: Agricultural Fair." The concept of an Agricultural Fairs, which is a category modeled on Citrus Fruit Fairs, could offer many benefits for DAA Fairs. Lancaster is also proposing innovative restructuring of their Fair through legislation, SB 1085, the results of which could benefit other California Fairs.

Agenda Item 8 – Financials. Mr. Korby reported that the CARF Finance Committee is currently reviewing the CARF dues structure. Historically, dues are based on categories determined by annual handle ratios. A spreadsheet illustrating a 10-year analysis of CARF member dues and CARF member handle is included in the meeting packet. The Finance Committee will continue to review the dues structure and will develop a recommendation for the CARF Board's consideration.

In addition, the Finance Committee is assessing the possibility of changing policy requirements regarding the Equipment Replacement Fund (ERF) deposits that CARF holds on behalf of member fairs who participate in the satellite ERF program. Given the elimination of state funding, staff is looking for ways to make resources available to members Fairs as long as the orderly replacement of satellite equipment is not disrupted. A spreadsheet of Fair funds on deposit, current as of March 31, 2011, was included in the meeting packet.

Mr. Korby reported that Chris Borovansky submitted a written request to withdraw the deposit being held for the Stanislaus County Fair in Turlock.

Mr. Alkire expressed a desire to take into account the sensitivity of the Stanislaus County Fair's hardship and requested that the Board consider sending Turlock half of their funds on deposit immediately while policy changes are being considered. A precedence to relinquish the funds was set when the San Joaquin County Fair withdrew their deposit a few years ago. Mr. Pickering stated that he had voted against returning the deposit in the case of Stockton and it is critical for live racing Fairs to insure that the satellite network facilities remain well maintained. Mr. Pickering recommended releasing the full amount in the form of a loan.

Mr. Jacobs moved to release 50 percent of the monies CARF is holding on behalf of the Stanislaus County Fair as a deposit on satellite equipment. Part of the motion includes a policy review within 30 days. Mr. Palusak seconded. YES VOTE: John Alkire, Vince Agnifili, Dan Jacobs, Mike Paluszak and Kelly Violini. ABSTAIN: Rick Pickering.

Agenda Item 9 – Executive Director's Report. Mr. Korby reported that the Santa Maria satellite wagering facility is scheduled to close May 31, 2011.

Norb Bartosik joined the meeting.

CARF and the Monterey County Fair have deferred the Salinas mini-satellite application hearing pending required background checks, but the project is still moving forward.

Mr. Korby stated that he would be taking some time next week to attend to family issues.

Respectfully submitted, Heather Haviland

CA Authority of Racing Fairs Legislative Report - Last 10 Days 5/27/2011

AB 156 (Lara) Gambling control. (A-03/14/2011 <a href="https://https://html.ncbi.nlm

Status: 05/23/2011-In Senate. Read first time. To Com. on RLS. for assignment.

Current Location: 05/23/2011-S RLS.

Digest: Existing law establishes the California Gambling Control Commission and prescribes the requirements for obtaining a gambling license and defines a gambling establishment or licensed premises for these purposes. Existing law limits the transfer of property if the transferee has to be approved or licensed by the commission, and specifically prohibits a contract for sale or lease of real or personal property that requires approval of the commission, as specified, from specifying a closing date earlier than 90 days after the submission of the contract to the commission, as specified.

This bill would permit a contract for the sale or lease of real or personal property, subject to the limitations described above, to specify a closing date earlier than 90 days after the submission of the contract to the commission if the commission has approved the contract and the parties have requested it.

Existing law requires the department to approve the play of any controlled game, including, but not limited to, placing restrictions and limitations on how a controlled game is played. This bill would provide that a gambling establishment that conducts play of a controlled game that has been approved by the department, but is later found to be unlawful, has an absolute defense to any criminal, administrative, or civil action provided the game was being played in the manner approved and, during the time for which it was approved, and play ceases upon notice that the game has been found unlawful.

Vote: majority. Appropriation: no. Fiscal committee: yes. State-mandated local program: no.

Laws: An act to amend Section 19902 of, and to add Section 19943.5 to, the Business and Professions Code, relating to gaming.

History:

May 23 Read third time. Passed. Ordered to the Senate. (Ayes 74. Noes 0.)

May 23 In Senate. Read first time. To Com. on RLS. for assignment.

May 19 Read second time. Ordered to third reading.

May 18 From committee: Do pass. (Ayes 17. Noes 0.) (May 18).

May 4 From committee: Do pass and re-refer to Com. on APPR. (Ayes 17. Noes 0.) (May 4). Re-referred to Com. on APPR.

Apr. 13 In committee: Set, first hearing. Hearing canceled at the request of author.

Mar. 15 Re-referred to Com. on G.O.

Mar. 14 From committee chair, with author's amendments: Amend, and re-refer to Com. on

G.O. Read second time and amended.

Feb. 3 Referred to Com. on G.O.

Jan. 19 From printer. May be heard in committee February 18.

Jan. 18 Read first time. To print.

Organization

CARF

AB 240 (Bonilla) Compensation recovery actions: liquidated damages. (A-03/08/2011 html pdf)

Status: 05/19/2011-Referred to Com. on L. & I.R.

Current Location: 05/19/2011-S L. & I.R.

Digest: Existing law authorizes the Labor Commissioner, who is the Chief of the Division of Labor Standards Enforcement, to investigate employee complaints and to provide for a hearing

in any action to recover wages, penalties, and other demands for compensation properly before the commissioner or the division and to determine all matters arising under his or her jurisdiction.

Existing law permits an employee to recover liquidated damages in a court action alleging payment of less than the state minimum wage.

This bill would permit an employee to recover liquidated damages pursuant to a complaint brought before the Labor Commissioner alleging payment of less than the state-minimum wage fixed by an order of the Industrial Welfare Commission or by statute.

Vote: majority. Appropriation: no. Fiscal committee: no. State-mandated local program: no.

Laws: An act to amend Sections 98 and 1194.2 of the Labor Code, relating to employment.

History:

May 19 Referred to Com. on L. & I.R.

May 5 Read third time. Passed. Ordered to the Senate. (Ayes 50. Noes 22. Page 1237.)

May 5 In Senate. Read first time. To Com. on RLS. for assignment.

Apr. 25 Read second time. Ordered to third reading.

Apr. 14 From committee: Do pass. (Ayes 5. Noes 1.) (April 13).

Mar. 9 Re-referred to Com. on L. & E.

Mar. 8 From committee chair, with author's amendments: Amend, and re-refer to Com. on L. & E. Read second time and amended.

Feb. 18 Referred to Com. on L. & E.

Feb. 4 From printer. May be heard in committee March 6.

Feb. 3 Read first time. To print.

Organization

CARF

AB 270 (Perea) Satellite wagering. (A-05/12/2011 html pdf)

Status: 05/19/2011-In Senate. Read first time. To Com. on RLS. for assignment.

Current Location: 05/19/2011-S RLS.

Digest: Existing law requires that every person who participates in, or has anything to do with, the racing of horses and every employee of a parimutuel department to be licensed by the California Horse Racing Board. Existing law requires the board to set forth requirements for the position of satellite facility supervisor for all satellite wagering facilities operated by the state or on public land. The supervisor is required to monitor the performance of licensees at the facilities.

This bill would create an exception from that provision by authorizing a *fair* satellite facility *generating less than* \$10,000,000 annually in total handle to elect not to be subject to the requirements related to a satellite facility supervisor if the board of directors of the *fair* satellite facility, after a public hearing, deems those requirements to be not economically feasible and notice of the fair board's action is provided to the California Horse Racing Board within 10 days of approval by the fair board, in which case the bill would require the fair satellite facility to continue to abide by all laws and regulations pertaining to the operation of a satellite facility. Vote: majority. Appropriation: no. Fiscal committee: no. State-mandated local program: no.

Laws: An act to amend Section 19522 of the Business and Professions Code, relating to satellite wagering.

History:

May 19 Read third time. Passed. Ordered to the Senate. (Ayes 76. Noes 0.)

May 19 In Senate. Read first time. To Com. on RLS. for assignment.

May 12 Read third time and amended. Ordered to third reading. (Page 1335.)

Apr. 4 Read second time. Ordered to third reading.

Mar. 31 From committee: Do pass. (Ayes 17. Noes 0.) (March 30).

Feb. 18 Referred to Com. on G.O.

Feb. 8 From printer. May be heard in committee March 10.

Feb. 7 Read first time. To print.

OrganizationPositionCARFSponsor

AB 280 (Silva) Horse racing: California-bred horses and parimutuel tickets. (A-03/14/2011 httml

Status: 05/19/2011-In Senate. Read first time. To Com. on RLS. for assignment.

Current Location: 05/19/2011-S RLS.

Digest: Under existing law, the California Horse Racing Board is responsible for adopting rules and regulations for the protection of the public and the control of horse racing and parimutuel wagering, as well as enforcing all laws, rules, and regulations dealing with horse racing and parimutuel wagering. Existing law prohibits any person from altering or counterfeiting, or attempting to alter or counterfeit, any parimutuel ticket.

Existing law establishes a California Standardbred Sires Stakes Program for standardbred horses, including harness horses, bred in this state. Existing law defines a "California-bred standardbred horse" as a standardbred foal conceived in California by a stallion registered with the California Standardbred Sires Stakes Program. Existing law requires that California standardbred sires stakes races be scheduled for 2-year-old and 3-year-old trotters and 2-year-old and 3-year-old pacers at the discretion of the California Standardbred Sires Stakes Committee, except as specified. Existing law requires that base purses for each set of races, as defined, conducted during any given year at any race meeting be determined by the committee and requires that those purses be equal for all 2-year-old and 3-year-old races regardless of sex and gait, except that, if divisions are raced, the base purse for each division shall be no less than 75% of the original base purse and, if elimination heats are raced, the base purse shall be determined by the committee.

This bill would revise the definition of a California-bred standardbred horse to delete the requirement that the standardbred foal be conceived in California. The bill would also delete the requirement that base purses for each set of races be equal for all two-year-old and three-year-old races regardless of sex and gait, including the exception described above requiring a minimum base purse of 75% of the original base purse if divisions are raced, and instead require that all base purses for each set of races conducted during any given year at any race meeting be determined by the committee.

Existing law prohibits any person from altering or counterfeiting, or attempting to alter or counterfeit, any parimutuel ticket.

The bill would make a technical, nonsubstantive change to that provision.

Vote: majority. Appropriation: no. Fiscal committee: no. State-mandated local program: no.

Laws: An act to amend Sections 19406, 19619, and 19666 of the Business and Professions Code, relating to horse racing.

History:

This

May 19 Read third time. Passed. Ordered to the Senate. (Ayes 78. Noes 0.)

May 19 In Senate. Read first time. To Com. on RLS. for assignment.

May 16 Read second time. Ordered to consent calendar.

May 12 From committee: Do pass. Ordered to consent calendar. (Ayes 15. Noes 0.) (May 11).

Mar. 15 Re-referred to Com. on G.O.

Mar. 14 Referred to Com. on G.O. From committee chair, with author's amendments: Amend, and re-refer to Com. on G.O. Read second time and amended.

Feb. 9 From printer. May be heard in committee March 11.

Feb. 8 Read first time. To print.

Organization

CARF

AB 363 (Hayashi) California State Lottery. (A-04/14/2011 httml/pdf)

Status: 05/19/2011-In Senate. Read first time. To Com. on RLS. for assignment.

Current Location: 05/19/2011-S RLS.

Digest: The California State Lottery Act of 1984, enacted by initiative, authorizes a California State Lottery and provides for its operation and administration by the California State Lottery Commission and the Director of the California State Lottery, with certain limitations. Existing law requires the commission to establish the percentage of total annual revenues of the state lottery to be allocated to the benefit of public education at a level that maximizes the total net revenues allocated for the benefit of public education. Existing law requires the Controller, by September 1 of each fiscal year for 5 years following the enactment of this provision, to report to the Legislature whether specified events relating to the total net revenues allocated to the benefit of public education have occurred and, if so, to notify the Legislature and the Governor. Existing law further requires the Controller to convene a lottery review group to report to the Legislature, no later than December 31 following the final fiscal year of that 5-year period, on whether certain provisions have furthered the purposes of the California State Lottery Act of 1984. Under existing law, those provisions shall remain in effect only until December 31 of the year of notification from the Controller to the Legislature and the Governor that those specified events relating to the total net revenues allocated to the benefit of public education have occurred, and the prior law will be restored at that time.

This bill would instead require the Controller to make those reports by December 31 and February 28-March 31, respectively. The bill also would extend the operation of the provisions described above until April 1 of the year following notification of the Legislature and the Governor by the Controller that the specified events have occurred.

The California State Lottery Act of 1984 provides that none of its provisions may be changed except to further its purpose by a bill passed by a 2/3 vote of each house of the Legislature and signed by the Governor.

This bill would declare that its provisions further the purposes of the act.

Vote: 2/3. Appropriation: no. Fiscal committee: no. State-mandated local program: no.

Laws: An act to amend Sections 8880.4, 8880.4.5, 8880.63, and 8880.64 of the Government Code, relating to the California State Lottery.

History:

May 19 Read third time. Passed. Ordered to the Senate. (Ayes 78. Noes 0.)

May 19 In Senate. Read first time. To Com. on RLS. for assignment.

May 16 Read second time. Ordered to third reading.

May 12 From committee: Do pass. (Ayes 15. Noes 0.) (May 11).

Apr. 25 Re-referred to Com. on G.O.

Apr. 14 From committee chair, with author's amendments: Amend, and re-refer to Com. on

G.O. Read second time and amended.

Feb. 24 Referred to Com. on G.O.

Feb. 15 From printer. May be heard in committee March 17.

Feb. 14 Read first time. To print.

Organization

CARF

Status: 05/23/2011-In Senate. Read first time. To Com. on RLS. for assignment.

Current Location: 05/23/2011-S RLS.

Digest: Existing law authorizes a thoroughbred racing association or fair to distribute the audiovisual signal and accept wagers on the results of out-of-state thoroughbred races conducted in the United States during the calendar period the association or fair is conducting a race meeting, as specified, without the consent of the organization that represents horsemen participating in the race meeting and without regard to the amount of purses. Existing law prohibits the total number of thoroughbred races imported by associations or fairs on a statewide basis, as specified, from exceeding 32 per day on days when live thoroughbred or fair racing is being conducted in the state. Certain well-known races are excluded from this limitation, including the Kentucky Derby and the Belmont Stakes.

This bill would add the Wood Memorial to the list of races that are not included for purposes of determining compliance with that prohibition.

Vote: majority. Appropriation: no. Fiscal committee: no. State-mandated local program: no.

Laws: An act to amend Section 19596.2 of the Business and Professions Code, relating to horse racing.

History:

May 23 Read third time. Passed. Ordered to the Senate. (Ayes 75. Noes 0.)

May 23 In Senate. Read first time. To Com. on RLS. for assignment.

May 16 Read second time. Ordered to third reading.

May 12 From committee: Do pass. (Ayes 15. Noes 0.) (May 11).

Mar. 3 Referred to Com. on G.O.

Feb. 17 From printer. May be heard in committee March 19.

Feb. 16 Read first time. To print.

Organization

CARF

AB 897 (Hall) Horse racing: quarter horse racing. (I-02/17/2011 html pdf)

Status: 05/26/2011-Referred to Com. on G.O.

Current Location: 05/26/2011-S G.O.

Digest: Existing law vests jurisdiction and supervision over horse racing in this state in the California Horse Racing Board. Existing law permits the board to authorize a licensed quarter horse racing association that is conducting a live racing meeting to accept wagers on certain races conducted by the racing association that conducts the American Quarter Horse Racing Challenge, if the races are conducted on the same day as the American Quarter Horse Racing Challenge, as specified.

This bill would additionally permit the board to authorize a licensed quarter horse racing association that is conducting a live racing meeting to accept wagers on the full card of races conducted by another racing association on the day that other association conducts the Texas Classic Futurity and Remington Park Futurity, as specified.

Vote: majority. Appropriation: no. Fiscal committee: yes. State-mandated local program: no.

Laws: An act to amend Section 19596 of the Business and Professions Code, relating to horse racing.

History:

May 26 Referred to Com. on G.O.

May 12 Read third time. Passed. Ordered to the Senate. (Ayes 72. Noes 0. Page 1343.)

May 12 In Senate. Read first time. To Com. on RLS. for assignment.

May 9 Read second time. Ordered to third reading.

May 5 From committee: Do pass. (Ayes 17. Noes 0.) (May 4).

Apr. 14 From committee: Do pass and re-refer to Com. on APPR. (Ayes 15. Noes 0.) (April 13).

Re-referred to Com. on APPR. Mar. 14 Referred to Com. on G.O.

Feb. 18 From printer. May be heard in committee March 20.

Feb. 17 Read first time. To print.

Organization

CARF

AB 1020 (Chesbro) Tribal gaming: compact ratification. (A-05/05/2011 html pdf)

Status: 05/23/2011-In Senate. Read first time. To Com. on RLS. for assignment.

Current Location: 05/23/2011-S RLS.

Digest: Existing federal law, the Indian Gaming Regulatory Act, provides for the negotiation and execution of tribal-state gaming compacts for the purpose of authorizing certain types of gaming on Indian lands within a state. The California Constitution authorizes the Governor to negotiate and conclude compacts, subject to ratification by the Legislature. Existing law ratified the tribal-state gaming compact entered into between the State of California and the Habematolel Pomo of Upper Lake, executed on September 2, 2009, but which that compact was later rejected by the federal Bureau of Indian Affairs.

The California Environmental Quality Act (CEQA) requires a lead agency to prepare, or cause to be prepared, and certify the completion of, an environmental impact report on a project, as defined, that it proposes to carry out or approve that may have a significant effect on the environment, as defined, or to adopt a negative declaration if it finds that the project will not have that effect.

This bill would repeal the ratification of the tribal-state gaming compact entered into between the State of California and the Habematolel Pomo of Upper Lake, executed on September 2, 2009, and would ratify a new tribal-state gaming compact entered into between the State of California and the Habematolel Pomo of Upper Lake, executed on March 17, 2011. The bill would require that related revenue contributions be deposited into the General Fund, except as specified, and would also provide that, in deference to tribal sovereignty, certain actions may not be deemed projects for purposes of the California Environmental Quality Act. By imposing additional duties on a lead agency with regard to the implementation of CEQA requirements, this bill would increase the service provided by a local agency, thereby creating a statemandated local program.

The California Constitution requires the state to reimburse local agencies and school districts for certain costs mandated by the state. Statutory provisions establish procedures for making that reimbursement.

This bill would provide that no reimbursement is required by this act for a specified reason. This bill would declare that it is to take effect immediately as an urgency statute.

Vote: majority-2/3. Appropriation: no. Fiscal committee: yes. State-mandated local program: yes.

Laws: An act to repeal and add Section 12012.54 of the Government Code, relating to tribal gaming, and declaring the urgency thereof, to take effect immediately.

History:

May 23 Read third time. Urgency clause adopted. Passed. Ordered to the Senate. (Ayes 76. Noes 0.).

May 23 In Senate. Read first time. To Com. on RLS. for assignment.

May 19 Read second time. Ordered to consent calendar. Ordered to third reading.

May 18 From committee: Do pass. Ordered to consent calendar. (Ayes 17. Noes 0.) (May 18).

May 9 Re-referred to Com. on APPR.

May 5 Read second time and amended.

May 4 From committee: Do pass as amended and re-refer to Com. on APPR. (Ayes 17. Noes 0.) (May 4).

Apr. 4 Re-referred to Com. on G.O.

Mar. 31 Referred to Com. on G.O. From committee chair, with author's amendments: Amend, and re-refer to Com. on G.O. Read second time and amended.

Feb. 20 From printer. May be heard in committee March 22.

Feb. 18 Read first time. To print.

Organization

CARF

AB 1417 (Committee on Governmental Organization) Tribal gaming. (I-03/21/2011 html pdf)
Status: 05/26/2011-In Senate. Read first time. To Com. on RLS. for assignment.

Current Location: 05/26/2011-S RLS.

Digest: Existing federal law, the Indian Gaming Regulatory Act of 1988, provides for the negotiation and execution of tribal-state gaming compacts for the purpose of authorizing certain types of gaming on Indian lands within a state. The California Constitution authorizes the Governor to negotiate and conclude compacts, subject to ratification by the Legislature. Existing law ratifies a number of tribal-state gaming compacts between the State of California and specified Indian tribes. Existing law creates in the State Treasury the Indian Gaming Revenue Sharing Trust Fund and the Indian Gaming Special Distribution Fund for the receipt and deposit of moneys received by the state from Indian tribes pursuant to the terms of gaming compacts entered into with the state, and authorizes moneys in those funds to be used for certain purposes. Existing law, until January 1, 2021, establishes the method of calculating the distribution of appropriations from the Indian Gaming Special Distribution Fund for grants to local government agencies impacted by tribal gaming.

This bill would reorganize and make technical, nonsubstantive changes to these provisions. Vote: majority. Appropriation: no. Fiscal committee: yes. State-mandated local program: no.

Laws: An act to add Title 16.5 (commencing with Section 98020) to, to repeal Sections 12012.25, 12012.30, 12012.35, 12012.40, 12012.45, 12012.46, 12012.465, 12012.47, 12012.475, 12012.48, 12012.485, 12012.49, 12012.495, 12012.5, 12012.51, 12012.515, 12012.52, 12012.53, 12012.75, 12012.85, and 12012.90 of, to repeal Chapter 7.5 (commencing with Section 12710) of Part 2 of Division 3 of Title 2 of, and to repeal Chapter 3 (commencing with Section 98055) of Title 16.5 of, the Government Code, relating to gaming.

History:

May 26 Read third time. Passed. Ordered to the Senate.

May 26 In Senate. Read first time. To Com. on RLS. for assignment.

May 19 Read second time. Ordered to consent calendar.

May 18 From committee: Do pass. Ordered to consent calendar. (Ayes 17. Noes 0.) (May 18).

May 4 From committee: Do pass and re-refer to Com. on APPR. with recommendation: to consent calendar. (Ayes 17. Noes 0.) (May 4). Re-referred to Com. on APPR.

Mar. 25 Referred to Com. on G.O.

Mar. 22 From printer. May be heard in committee April 21.

Mar. 21 Read first time. To print.

Organization

CARF

AB 1418 (Committee on Governmental Organization) Gambling control: key employees. (I-

03/21/2011 html pdf)

Status: 05/26/2011-In Senate. Read first time. To Com. on RLS. for assignment.

Current Location: 05/26/2011-S RLS.

Digest: The Gambling Control Act provides for the licensure of certain individuals and establishments involved in various gambling activities, and for the regulation of those activities, by the California Gambling Control Commission. Existing law requires certain persons employed in the operation of a gambling enterprise, known as key employees, to apply for and obtain a key employee license. Existing law defines a key employee as any natural person employed in the operation of a gambling enterprise in a supervisory capacity or empowered to make discretionary decisions that regulate gambling operations, as specified.

This bill would revise the definition of key employee as any natural person employed in the operation of a gambling enterprise in a supervisory capacity or empowered to make discretionary decisions with regard to gambling operations, delete the term "pit boss" in this context, change the term "shift boss" to "shift manager," and specifically include surveillance managers or supervisors within the definition.

Vote: majority. Appropriation: no. Fiscal committee: yes. State-mandated local program: no.

Laws: An act to amend Section 19805 of the Business and Professions Code, relating to gambling.

History:

May 26 Read third time. Passed. Ordered to the Senate.

May 26 In Senate. Read first time. To Com. on RLS. for assignment.

May 19 Read second time. Ordered to consent calendar.

May 18 From committee: Do pass. Ordered to consent calendar. (Ayes 17. Noes 0.) (May 18).

May 4 From committee: Do pass and re-refer to Com. on APPR. with recommendation: to consent calendar. (Ayes 17. Noes 0.) (May 4). Re-referred to Com. on APPR.

Mar. 25 Referred to Com. on G.O.

Mar. 22 From printer. May be heard in committee April 21.

Mar. 21 Read first time. To print.

Organization

CARF

AB 1421 (Committee on Governmental Organization) Harness racing organizations. (I-03/21/2011 html pdf)

Status: 05/26/2011-In Senate. Read first time. To Com. on RLS. for assignment.

Current Location: 05/26/2011-S RLS.

Digest: Existing law, the Horse Racing Law, governs, among other types of horse races, harness horse racing, in which horses that meet specified criteria are harnessed to a sulky or similar vehicle and raced at either the trotting or pacing gait. Existing law vests jurisdiction and supervision over all horse racing meetings, including harness races, in this state in the California Horse Racing Board. Existing law requires, until January 1, 2014, the harness racing association and the organization representing harness horsemen and horsewomen to form an organization to which certain funds, that may be deducted from the total amount handled in conventional parimutuel pools of harness races, are distributed for purposes of reducing the workers' compensation insurance costs for trainers who are racing horses at the applicable harness racing association meet, as specified.

This bill would additionally require that organization to account to the California Horse Racing Board on or before August 1 of each year with respect to the distribution of funds received pursuant to those provisions during the immediately preceding fiscal year and to obtain an independent audit of those distributions. The bill would also require that a copy of the completed audit be forwarded to the board within 45 days of its receipt by the organization. Vote: majority. Appropriation: no. Fiscal committee: yes. State-mandated local program: no.

Laws: An act to amend Section 19605.77 of the Business and Professions Code, relating to harness racing organizations.

History:

May 26 Read third time. Passed. Ordered to the Senate.

May 26 In Senate. Read first time. To Com. on RLS. for assignment.

May 19 Read second time. Ordered to consent calendar.

May 18 From committee: Do pass. Ordered to consent calendar. (Ayes 17. Noes 0.) (May 18).

May 4 From committee: Do pass and re-refer to Com. on APPR. with recommendation: to consent calendar. (Ayes 17. Noes 0.) (May 4). Re-referred to Com. on APPR.

Mar. 25 Referred to Coms. on G.O. and INS.

Mar. 22 From printer. May be heard in committee April 21.

Mar. 21 Read first time. To print.

Organization

CARF

AB 1423 (Committee on Revenue and Taxation) Sales and use taxes: exemptions. (I-03/22/2011 html pdf)

Status: 05/26/2011-Referred to Com. on GOV. & F.

Current Location: 05/26/2011-S G. & F.

Digest: Existing laws impose a sales tax on retailers measured by the gross receipts from the sale of tangible personal property sold at retail in this state, or a use tax on the storage, use, or other consumption in this state of tangible personal property purchased from a retailer for storage, use, or other consumption in this state. Existing law provides various exemptions from the taxes imposed by those laws, including partial exemptions for the sale of, or the storage, use, or other consumption of, liquified petroleum gas, farm equipment and machinery, timber harvesting equipment and machinery, and racehorse breeding stock, when purchased for use for specified activities by a qualified person, as defined. Existing law provides that those exemptions became effective September 1, 2001, unless the State Board of Equalization determined that implementation by that date was not feasible, in which case the board was required to report to the Legislature regarding the reason for delayed implementation and to implement the exemption no later than October 1, 2001. The State Board of Equalization adopted regulations implementing these exemptions, which were operative September 1, 2001.

This bill would delete the provisions relating to an authorization for a delayed implementation in 2001 of these exemptions.

Vote: majority. Appropriation: no. Fiscal committee: no. State-mandated local program: no.

Laws: An act to amend Sections 6353, 6356.5, 6356.6, and 6358.5 of, the Revenue and Taxation Code, relating to taxation.

History:

May 26 Referred to Com. on GOV. & F.

May 16 Read third time. Passed. Ordered to the Senate. (Ayes 77. Noes 0. Page 1393.)

May 16 In Senate. Read first time. To Com. on RLS. for assignment.

May 11 Read second time. Ordered to consent calendar.

May 10 From committee: Do pass. Ordered to consent calendar. (Ayes 9. Noes 0.) (May 9).

Mar. 31 Referred to Com. on REV. & TAX.

Mar. 23 From printer. May be heard in committee April 22.

Mar. 22 Read first time. To print.

Organization

CARF

SB 162 (Anderson) California Gambling Control Commission: Gaming Policy Advisory

Committee. (A-05/16/2011 httml pdf)

Status: 05/24/2011-Read second time. Ordered to third reading.

Current Location: 05/24/2011-S THIRD READING

Calendar Events: 05/27/11 181 SEN SENATE BILLS-THIRD READING FILE

Digest: (1) Existing law establishes the California Gambling Control Commission and requires the commission to establish a 10-member Gaming Policy Advisory Committee composed of representatives of controlled gambling licensees and members of the general public in equal numbers. Existing law requires the executive director of the commission to convene this advisory committee, from time to time, for the purpose of discussing recommended controlled gambling regulatory policy. Existing law grants the Attorney General the authority to structure the Department of Justice, pursuant to which the Bureau of Gambling Control was created within the department.

This bill would delete the requirement that the committee be composed of 10 members and would require that at least 3 members of the committee be members of the general public. The bill would require the advisory committee to meet at least twice a year and would require the commission and the Department of Justice to consult with the committee on recommended proposed regulations and would require the committee to present its recommendations to the Department of Justice.

(2) Existing law requires the Department of Justice to make appropriate investigations whether there has been any violation of violations of the Gambling Control Act or any regulations adopted under the act and authorizes the department to take action to suspend a license or permit.

This bill would require a notice of violation from the department regarding a noncriminal violation of the Gambling Control Act to be filed on or before 12 months after the violation occurs. The bill would also prohibit the commission from commencing an action against a gambling establishment, its owners, or its employees for a violation of the act committed independently by a 3rd-party provider of proposition player services or its employees. Vote: majority. Appropriation: no. Fiscal committee: yes. State-mandated local program: no.

Laws: An act to amend Section 19817 of, and to add Section 19934 to, the Business and Professions Code, relating to gaming.

History:

May 24 Read second time. Ordered to third reading.

May 23 From committee: Do pass. (Aves 9, Noes 0, Page 1085.) (May 23).

May 16 From committee with author's amendments. Read second time and amended. Rereferred to Com. on APPR.

May 13 Set for hearing May 23.

May 12 Set, second hearing. Hearing canceled at the request of author.

May 6 Set for hearing May 16.

May 2 Set, first hearing. Hearing canceled at the request of author.

Apr. 25 Read second time and amended. Re-referred to Com. on APPR. Set for hearing May 2.

Apr. 14 From committee: Do pass as amended and re-refer to Com. on APPR. (Ayes 11. Noes 0. Page 617.) (April 12).

Mar. 30 Set for hearing April 12.

Mar. 29 From committee with author's amendments. Read second time and amended. Rereferred to Com. on G.O.

Feb. 10 Referred to Com. on G.O.

Feb. 3 From printer. May be acted upon on or after March 5.

Feb. 2 Introduced. Read first time. To Com. on RLS. for assignment. To print.

Organization

CARF

SB 305 (Calderon) Satellite wagering: minisatellite facilities. (I-02/14/2011 html pdf)

Status: 05/19/2011-Referred to Com. on G.O.

Current Location: 05/19/2011-A G.O.

Digest: Existing law generally regulates horse racing, including satellite wagering on horse races. Existing law authorizes the California Horse Racing Board to authorize certain fairs and racing associations to operate satellite wagering facilities. Existing law authorizes the board to approve minisatellite wagering sites, as defined, under specified conditions. Existing law directs the board to license a minisatellite facility for a period of 2 years.

This bill would, instead, direct the board to license a minisatellite facility for a period of up to 5 years. The bill would also make other technical changes.

Vote: majority. Appropriation: no. Fiscal committee: yes. State-mandated local program: no.

Laws: An act to amend Section 19605.25 of the Business and Professions Code, relating to horse racing.

History:

May 19 Referred to Com. on G.O.

May 9 Read third time. Passed. (Ayes 40. Noes 0. Page 905.) Ordered to the Assembly.

May 9 In Assembly. Read first time. Held at Desk.

May 4 Read second time. Ordered to consent calendar.

May 3 From committee: Be placed on second reading file pursuant to Senate Rule 28.8 and ordered to consent calendar.

Apr. 14 Set for hearing May 2.

Apr. 12 From committee: Do pass and re-refer to Com. on APPR. with recommendation: To consent calendar. (Ayes 13. Noes 0. Page 617.) (April 12). Re-referred to Com. on APPR.

Mar. 9 Set for hearing April 12.

Feb. 24 Referred to Com. on G.O.

Feb. 15 From printer. May be acted upon on or after March 17.

Feb. 14 Introduced. Read first time. To Com. on RLS. for assignment. To print.

Organization

CARF

SB 374 (Strickland) Gambling control: key employee licenses. (I-02/15/2011 html pdf)

Status: 05/23/2011-Referred to Com. on G.O.

Current Location: 05/23/2011-A G.O.

Digest: The Gambling Control Act provides for the licensure of certain individuals and establishments involved in various gambling activities, and for the regulation of those activities, by the California Gambling Control Commission. Existing law requires certain persons employed in the operation of a gambling enterprise, known as key employees, to apply for and obtain a key employee license. A key employee license entitles the holder to work in any key employee position at any gambling establishment, provided that the key employee terminates employment with one gambling establishment before commencing work for another. Existing law requires the commission to establish a program for portable personal licenses for key employees, to be implemented on or before July 1, 2008.

This bill would authorize a key employee with a valid personal portable license to work as a key employee in any key employee position in more than one gambling establishment. Vote: majority. Appropriation: no. Fiscal committee: yes. State-mandated local program: no.

Laws: An act to amend Section 19854 of the Business and Professions Code, relating to gambling.

History:

May 23 Referred to Com. on G.O.

May 16 Read third time. Passed. (Ayes 37. Noes 0. Page 987.) Ordered to the Assembly.

May 16 In Assembly. Read first time. Held at Desk.

May 11 Read second time. Ordered to consent calendar.

May 10 From committee: Be placed on second reading file pursuant to Senate Rule 28.8 and ordered to consent calendar.

Apr. 29 Set for hearing May 9.

Apr. 26 From committee: Do pass and re-refer to Com. on APPR. with recommendation: To consent calendar. (Ayes 12. Noes 0. Page 738.) (April 26). Re-referred to Com. on APPR.

Mar. 15 Set for hearing April 26.

Feb. 24 Referred to Com. on G.O.

Feb. 16 From printer. May be acted upon on or after March 18.

Feb. 15 Introduced. Read first time. To Com. on RLS. for assignment. To print.

Organization

CARF

SB 732 (Wyland) Horse racing: northern zone: vanning of starters. (A-04/11/2011 <a href="https://https

Status: 05/23/2011-In Assembly. Read first time. Held at Desk.

Current Location: 05/23/2011-A DESK

Digest: Existing law requires the California Horse Racing Board to determine the number of usable stalls that each association or fair is required to make available and maintain in order to conduct a racing meeting. Existing law divides the state into 3 geographical zones for purposes of regulating horse racing, including the northern zone, as specified, and, with respect to racing meetings conducted in the northern zone, requires the association or fair conducting the meeting to provide all stabling required by the board without cost to participating horsemen. Existing law requires, when satellite wagering is conducted in certain areas, as specified, that an amount not to exceed 1.25 % of the total amount handled by all of those satellite wagering facilities be deducted from the funds otherwise allocated for distribution as commissions, purses, and owners' premiums and instead distributed to an organization formed and operated by thoroughbred racing associations, fairs conducting thoroughbred racing, and the organization representing thoroughbred horsemen and horsewomen, to administer a fund to provide reimbursement for offsite stabling at board-approved auxiliary training facilities for additional stalls beyond the number of usable stalls the association or fair is required to make available and maintain, and for the vanning of starters from these additional stalls on racing days for thoroughbred horses. with respect to northern zone thoroughbred meetings only, the association conducting the meeting to provide, at the option of the horse owner, vanning of participating racehorses from any board-approved offsite stabling facility in the northern zone. This bill would require that the off-site stabling at board-approved training facilities for which reimbursement is provided also be located within a reasonable travel distance from the association or fair delete the latter requirement and instead authorize with respect to the northern zone and subject to the availability of the specified funds, at the option of the horse owner, vanning of participating racehorses from any board-approved offsite stabling facility. Vote: majority. Appropriation: no. Fiscal committee: no. State-mandated local program: no.

Laws: An act to amend Section 19535 of the Business and Professions Code, relating to horse racing.

History:

May 23 Read third time. Passed. (Ayes 39. Noes 0. Page 1067.) Ordered to the Assembly.

May 23 In Assembly. Read first time. Held at Desk.

May 18 Ordered to special consent calendar.

May 11 Read second time. Ordered to third reading.

May 10 From committee: Do pass. (Ayes 11. Noes 0. Page 930.) (May 10).

Apr. 11 From committee with author's amendments. Read second time and amended. Rereferred to Com. on G.O.

Mar. 30 Set for hearing May 10.

Mar. 3 Referred to Com. on G.O.

Feb. 19 From printer. May be acted upon on or after March 21.

Feb. 18 Introduced. Read first time. To Com. on RLS. for assignment. To print.

Organization

CARF

SB 939 (Committee on Governmental Organization) California State Lottery. (I-03/21/2011 html pdf)

Status: 05/23/2011-Referred to Com. on G.O.

Current Location: 05/23/2011-A G.O.

Digest: The California State Lottery Act of 1984, enacted by initiative, authorizes the California State Lottery and provides for its operation and administration by the California State Lottery Commission and the Director of the California State Lottery, with certain limitations. The act requires that not less than 84% of the total annual revenues from the sale of state lottery tickets or shares be returned to the public in the form of prizes and net revenues to benefit public education, and that no more than 16% of those revenues be used for expenses of the lottery. The act specifies that none of its provisions may be changed except to further its purpose by a bill passed by a 2/3 vote of each house of the Legislature and signed by the Governor. A provision of the act requires the commission to promulgate regulations to establish a system of verifying the validity of prizes and to effect payment of the prizes, as specified. This bill would amend the act, and a related provision, to correct incorrect references to the provision of the act that requires the commission to promulgate regulations, and would make other technical, nonsubstantive changes to the act and the related provision. Vote: majority. Appropriation: no. Fiscal committee: no. State-mandated local program: no.

Laws: An act to amend Sections 8880.4 and 12419.5 of the Government Code, relating to the California State Lottery.

History:

May 23 Referred to Com. on G.O.

May 16 Read third time. Passed. (Ayes 37. Noes 0. Page 988.) Ordered to the Assembly.

May 16 In Assembly. Read first time. Held at Desk.

May 11 Read second time. Ordered to consent calendar.

May 10 From committee: Do pass. Ordered to consent calendar. (Ayes 11. Noes 0. Page 931.) (May 10).

Mar. 30 Set for hearing May 10.

Mar. 24 Referred to Com. on G.O.

Mar. 22 From printer. May be acted upon on or after April 21.

Mar. 21 Introduced. Read first time. To Com. on RLS. for assignment. To print.

Organization

CARF

Total Position Forms: 17

CA Authority of Racing Fairs 5/27/2011

AB 27(Gorell) State budget. (I-12/06/2010 html pdf)

Introduced: 12/06/2010

Status: 02/03/2011-Referred to Com. on BUDGET.

2YR/Dead | 1st Desk | 1st Policy | 1st Fiscal | 1st Floor | 2nd Desk | 2nd Policy | 2nd Fiscal | 2nd Floor | Conf./Conc. | Enrolled | Vetoed | Chaptered

Summary: Would require that the Budget Bill be in print and posted on a publicly accessible Internet Web site for 72 hours before it could be passed and sent to the Governor. This bill contains other related provisions and other existing laws.

Organization: CARF

AB 156(Lara) Gambling control. (A-03/14/2011 httml pdf)

Introduced: 01/18/2011

Status: 05/23/2011-In Senate. Read first time. To Com. on RLS. for assignment.

2YR/Dead 1st Desk 1st Policy 1st Fiscal 1st Floor 2nd Desk 2nd Policy 2nd Fiscal 2nd Floor Conf./Conc. Enrolled Vetoed Chaptered

Summary: Would permit a contract for the sale or lease of real or personal property, subject to the limitations described above, to specify a closing date earlier than 90 days after the submission of the contract to the commission if the commission has approved the contract and the parties have requested it. This bill contains other related provisions and other existing laws.

Organization: CARF

AB 240(Bonilla) Compensation recovery actions: liquidated damages. (A-03/08/2011 httml pdf)

Introduced: 02/03/2011

Status: 05/19/2011-Referred to Com. on L. & I.R.

2YR/Dead | 1st Desk | 1st Policy | 1st Fiscal | 1st Floor | 2nd Desk | 2nd Policy | 2nd Fiscal | 2nd Floor | Conf./Conc. | Enrolled | Vetoed | Chaptered |

Summary: Would permit an employee to recover liquidated damages pursuant to a complaint brought before the Labor Commissioner alleging payment of less than the minimum wage fixed by an order of the Industrial Welfare Commission or by statute. This bill contains other existing laws.

Organization: CARF

AB 241(Hall) Gambling: moratorium. (I-02/03/2011 html pdf)

Introduced: 02/03/2011

Status: 05/04/2011-In committee: Set, first hearing. Referred to APPR. suspense file.

2YR/Dead 1st Desk 1st Policy 1st Fiscal 1st Floor 2nd Desk 2nd Policy 2nd Fiscal 2nd Floor Conf./Conc. Enrolled Vetoed Chaptered

Summary: Would extend the operation of these provisions to January 1, 2020.

Organization: CARF

AB 270(Perea) Satellite wagering. (A-05/12/2011 html pdf)

Introduced: 02/07/2011

Status: 05/19/2011-In Senate. Read first time. To Com. on RLS. for assignment.

2YR/Dead 1st Desk 1st Policy 1st Fiscal 1st Floor 2nd Desk 2nd Policy 2nd Fiscal 2nd Floor Conf./Conc. Enrolled Vetoed Chaptered

Summary: Would create an exception from that provision by authorizing a fair satellite facility generating less than \$10,000,000 annually in total handle to elect not to be subject to the requirements related to a satellite facility supervisor if the board of directors of the fair satellite facility, after a public hearing, deems those requirements to be not economically feasible and notice of the fair board's action is provided to the California Horse Racing Board within 10 days of approval by the fair board, in which case the bill would require the fair satellite facility to continue to abide by all laws and regulations pertaining to the operation of a satellite facility.

Organization: CARF **Position:** Sponsor

AB 280(Silva) Horse racing: California-bred horses and parimutuel tickets. (A-03/14/2011 https://html.pdf)

Introduced: 02/08/2011

Status: 05/19/2011-In Senate. Read first time. To Com. on RLS. for assignment.

2YR/Dead | 1st Desk | 1st Policy | 1st Fiscal | 1st Floor | 2nd Desk | 2nd Policy | 2nd Fiscal | 2nd Floor | Conf./Conc. | Enrolled | Vetoed | Chaptered

Summary: Would revise the definition of a California-bred standardbred horse to delete the requirement that the standardbred foal be conceived in California. The bill would also delete the requirement that base purses for each set of races be equal for all two-year-old and three-year-old races regardless of sex and gait, including the exception described above requiring a minimum base purse of 75% of the original base purse if divisions are raced, and instead require that all base purses for each set of races conducted during any given year at any race meeting be determined by the committee. This bill contains other related provisions and other existing laws.

Organization: CARF

AB 363(Hayashi) California State Lottery. (A-04/14/2011 <a href="https://html.ncbi.nlm.ncbi.n

Introduced: 02/14/2011

Status: 05/19/2011-In Senate. Read first time. To Com. on RLS. for assignment.

2YR/Dead 1st Desk 1st Policy 1st Fiscal 1st Floor 2nd Desk 2nd Policy 2nd Fiscal 2nd Floor Conf./Conc. Enrolled Vetoed Chaptered

Summary: Would instead require the Controller to make those reports by December 31 and March 31, respectively. The bill also would extend the operation of the provisions described above until April 1 of the year following notification of the Legislature and the Governor by the Controller that the specified events have occurred. This bill contains other related provisions and other existing laws.

Organization: CARF

AB 562(Hall) Horse racing: Wood Memorial. (I-02/16/2011 httml pdf)

Introduced: 02/16/2011

Status: 05/23/2011-In Senate. Read first time. To Com. on RLS. for assignment.

2YR/Dead | 1st Desk | 1st Policy | 1st Fiscal | 1st Floor | 2nd Desk | 2nd Policy | 2nd Fiscal | 2nd Floor | Conf./Conc. | Enrolled | Vetoed | Chaptered |

Summary: Would add the Wood Memorial to the list of races that are not included for purposes of determining compliance with that prohibition.

Organization: CARF

AB 616(Garrick) Horse racing: southern zone. (A-03/31/2011 html pdf)

Introduced: 02/16/2011

Status: 05/11/2011-In committee: Set, first hearing. Hearing canceled at the request of author.

2YR/Dead 1st Desk 1st Policy 1st Fiscal 1st Floor 2nd Desk 2nd Policy 2nd Fiscal 2nd Floor Conf./Conc. Enrolled Vetoed Chaptered

Summary: Would provide that any change of ownership or governance affecting a racetrack in the southern zone be structured so that the real property and applicable personal property encompassed in

that change continue to be used exclusively for live horse racing and associated activities and revenue generated from horse racing operations be reinvested in capital projects directly supporting horse racing.

Organization: CARF

AB 707(Garrick) Horse racing: thoroughbred races. (A-03/31/2011 httml pdf)

Introduced: 02/17/2011

Status: 05/16/2011-Read second time. Ordered to third reading.

2YR/Dead | 1st Desk | 1st Policy | 1st Fiscal | 1st Floor | 2nd Desk | 2nd Policy | 2nd Fiscal | 2nd Floor | Conf./Conc. | Enrolled | Vetoed | Chaptered

Summary: Would increase that limit on the total number of races from 32 to 60.

Organization: CARF

AB 897(Hall) Horse racing: quarter horse racing. (I-02/17/2011 httml pdf)

Introduced: 02/17/2011

Status: 05/26/2011-Referred to Com. on G.O.

2YR/Dead 1st Desk 1st Policy 1st Fiscal 1st Floor 2nd Desk 2nd Policy 2nd Fiscal 2nd Floor Conf./Conc. Enrolled Vetoed Chaptered

Summary: Would additionally permit the board to authorize a licensed quarter horse racing association that is conducting a live racing meeting to accept wagers on the full card of races conducted by another racing association on the day that other association conducts the Texas Classic Futurity and Remington Park Futurity, as specified.

Organization: CARF

AB 1020(Chesbro) Tribal gaming: compact ratification. (A-05/05/2011 html pdf)

Introduced: 02/18/2011

Status: 05/23/2011-In Senate. Read first time. To Com. on RLS. for assignment.

2YR/Dead | 1st Desk | 1st Policy | 1st Fiscal | 1st Floor | 2nd Desk | 2nd Policy | 2nd Fiscal | 2nd Floor | Conf./Conc. | Enrolled | Vetoed | Chaptered |

Summary: Would repeal the ratification of the tribal-state gaming compact entered into between the State of California and the Habematolel Pomo of Upper Lake, executed on September 2, 2009, and would ratify a new tribal-state gaming compact entered into between the State of California and the Habematolel Pomo of Upper Lake, executed on March 17, 2011. The bill would provide that, in deference to tribal sovereignty, certain actions may not be deemed projects for purposes of the California Environmental Quality Act. By imposing additional duties on a lead agency with regard to the implementation of CEQA requirements, this bill would increase the service provided by a local agency, thereby creating a state-mandated local program. This bill contains other related provisions and other existing laws.

Organization: CARF

AB 1228(Halderman) Public agencies: joint power authorities: meetings. (A-04/25/2011 html pdf)

Introduced: 02/18/2011

Status: 05/04/2011-In committee: Set second hearing. Failed passage. Reconsideration granted.

2YR/Dead | 1st Desk | 1st Policy | 1st Fiscal | 1st Floor | 2nd Desk | 2nd Policy | 2nd Fiscal | 2nd Floor | Conf./Conc. | Enrolled | Vetoed | Chaptered

Summary: Would also make various, nonsubstantive, conforming changes. This bill contains other existing laws.

Organization: CARF

AB 1417(Committee on Governmental Organization) Tribal gaming. (I-03/21/2011 https://html.pdf)

Introduced: 03/21/2011

Status: 05/26/2011-In Senate. Read first time. To Com. on RLS. for assignment.

2YR/Dead | 1st Desk | 1st Policy | 1st Fiscal | 1st Floor | 2nd Desk | 2nd Policy | 2nd Fiscal | 2nd Floor | Conf./Conc. | Enrolled | Vetoed | Chaptered

Summary: Would reorganize and make technical, nonsubstantive changes to these provisions. This bill

contains other existing laws.

Organization: CARF

AB 1418 (Committee on Governmental Organization) Gambling control: key employees. (I-

03/21/2011 html pdf)
lntroduced: 03/21/2011

Status: 05/26/2011-In Senate. Read first time. To Com. on RLS. for assignment.

2YR/Dead | 1st Desk | 1st Policy | 1st Fiscal | 1st Floor | 2nd Desk | 2nd Policy | 2nd Fiscal | 2nd Floor | Conf./Conc. | Enrolled | Vetoed | Chaptered |

Summary: Would revise the definition of key employee as any natural person employed in the operation of a gambling enterprise in a supervisory capacity or empowered to make discretionary decisions with regard to gambling operations, delete the term "pit boss" in this context, change the term "shift boss" to "shift manager," and specifically include surveillance managers or supervisors within the definition.

Organization: CARF

AB 1421 (Committee on Governmental Organization) Harness racing organizations. (I-03/21/2011

html pdf)

Introduced: 03/21/2011

Status: 05/26/2011-In Senate. Read first time. To Com. on RLS. for assignment.

2YR/Dead 1st Desk 1st Policy 1st Fiscal 1st Floor 2nd Desk 2nd Policy 2nd Fiscal 2nd Floor Conf./Conc. Enrolled Vetoed Chaptered

Summary: Would additionally require that organization to account to the California Horse Racing Board on or before August 1 of each year with respect to the distribution of funds received pursuant to those provisions during the immediately preceding fiscal year and to obtain an independent audit of those distributions. The bill would also require that a copy of the completed audit be forwarded to the board within 45 days of its receipt by the organization.

Organization: CARF

AB 1423(Committee on Revenue and Taxation) Sales and use taxes: exemptions. (I-03/22/2011

html pdf)

Introduced: 03/22/2011

Status: 05/26/2011-Referred to Com. on GOV. & F.

2YR/Dead 1st Desk 1st Policy 1st Fiscal 1st Floor 2nd Desk 2nd Policy 2nd Fiscal 2nd Floor Conf./Conc. Enrolled Vetoed Chaptered

Summary: Would delete the provisions relating to an authorization for a delayed implementation in 2001

of these exemptions.

Organization: CARF

HR 6(Hall) Relative to Problem Gambling Awareness Week. (C-03/07/2011 html pdf)

Introduced: 02/08/2011

Status: 03/07/2011-Read. Amended. Adopted. (Page 496.).

2YR/Dead 1st Desk 1st Policy 1st Fiscal 1st Floor 2nd Desk 2nd Policy 2nd Fiscal 2nd Floor Conf./Conc. Enrolled Vetoed Chaptered

Summary:

Organization: CARF

SB 40(Correa) Internet poker. (A-05/16/2011 html pdf)

Introduced: 12/06/2010

Status: 05/16/2011-From committee with author's amendments. Read second time and amended. Re-

referred to Com. on G.O.

2YR/Dead | 1st Desk | 1st Policy | 1st Fiscal | 1st Floor | 2nd Desk | 2nd Policy | 2nd Fiscal | 2nd Floor | Conf./Conc. | Enrolled | Vetoed | Chaptered |

Summary: Would establish a framework to authorize intrastate Internet poker, as specified. The bill would require the department to adopt regulations, in consultation with the California Gambling Control Commission, governing the intrastate play of poker games on the Internet, and would provide for licensed entities to operate up to 5 intrastate Internet poker Web sites, as described below. The bill would make it a misdemeanor for any person or entity to offer or participate in any form of illegal Internet gambling, as defined, or to process any financial transaction arising out of participation in illegal Internet gambling. By creating new crimes, this bill would impose a state-mandated local program. This bill contains other related provisions and other existing laws.

Organization: CARF

SB 45(Wright) Internet gambling. (I-12/08/2010 html pdf)

Introduced: 12/08/2010

Status: 01/20/2011-Referred to Com. on G.O.

2YR/Dead | 1st Desk | 1st Policy | 1st Fiscal | 1st Floor | 2nd Desk | 2nd Policy | 2nd Fiscal | 2nd Floor | Conf./Conc. | Enrolled | Vetoed | Chaptered |

Summary: Would establish a framework to authorize intrastate Internet gambling, as specified. The bill would require the department to issue a request for proposals to enter into contracts with up to 3 hub operators, as defined, to provide lawful Internet gambling games to registered players in California for a period of 20 years, as specified. This bill contains other related provisions and other existing laws.

Organization: CARF

SB 162(Anderson) California Gambling Control Commission: Gaming Policy Advisory Committee.

(A-05/16/2011 httml pdf)
httml pdf)
lntroduced: 02/02/2011

Status: 05/24/2011-Read second time. Ordered to third reading.

2YR/Dead | 1st Desk | 1st Policy | 1st Fiscal | 1st Floor | 2nd Desk | 2nd Policy | 2nd Fiscal | 2nd Floor | Conf./Conc. | Enrolled | Vetoed | Chaptered |

Summary: Would delete the requirement that the committee be composed of 10 members and would require that at least 3 members of the committee be members of the general public. The bill would require the advisory committee to meet at least twice a year and would require the commission and the Department of Justice to consult with the committee on recommended proposed regulations and would require the committee to present its recommendations to the Department of Justice. This bill contains other related provisions and other existing laws.

Organization: CARF

SB 305(Calderon) Satellite wagering: minisatellite facilities. (I-02/14/2011 html pdf)

Introduced: 02/14/2011

Status: 05/19/2011-Referred to Com. on G.O.

2YR/Dead | 1st Desk | 1st Policy | 1st Fiscal | 1st Floor | 2nd Desk | 2nd Policy | 2nd Fiscal | 2nd Floor | Conf./Conc. | Enrolled | Vetoed | Chaptered |

Summary: Would direct the board to license a minisatellite facility for a period of up to 5 years. The bill would also make other technical changes.

Organization: CARF

SB 374(Strickland) Gambling control: key employee licenses. (I-02/15/2011 html pdf)

Introduced: 02/15/2011

Status: 05/23/2011-Referred to Com. on G.O.

2YR/Dead 1st Desk 1st Policy 1st Fiscal 1st Floor 2nd Desk 2nd Policy 2nd Fiscal 2nd Floor Conf./Conc. Enrolled Vetoed Chaptered

Summary: Would authorize a key employee with a valid personal portable license to work as a key employee in any key employee position in more than one gambling establishment.

Organization: CARF

SB 732(Wyland) Horse racing: northern zone: vanning of starters. (A-04/11/2011 httml pdf)

Introduced: 02/18/2011

Status: 05/23/2011-In Assembly. Read first time. Held at Desk.

2YR/Dead | 1st Desk | 1st Policy | 1st Fiscal | 1st Floor | 2nd Desk | 2nd Policy | 2nd Fiscal | 2nd Floor | Conf./Conc. | Enrolled | Vetoed | Chaptered |

Summary: Would delete the latter requirement and instead authorize with respect to the northern zone and subject to the availability of the specified funds, at the option of the horse owner, vanning of participating racehorses from any board-approved offsite stabling facility.

Organization: CARF

SB 855(Kehoe) State Race Track Leasing Commission. (A-05/05/2011 httml/pdf)

Introduced: 02/18/2011

Status: 05/09/2011-In Assembly. Read first time. Held at Desk.

2YR/Dead 1st Desk 1st Policy 1st Fiscal 1st Floor 2nd Desk 2nd Policy 2nd Fiscal 2nd Floor Conf./Conc. Enrolled Vetoed Chaptered

Summary: Would extend the operative date of the provision establishing the commission until January 1, 2018.

Organization: CARF

SB 939(Committee on Governmental Organization) California State Lottery. (I-03/21/2011 html pdf)

Introduced: 03/21/2011

Status: 05/23/2011-Referred to Com. on G.O.

2YR/Dead 1st Desk 1st Policy 1st Fiscal 1st Floor 2nd Desk 2nd Policy 2nd Fiscal 2nd Floor Conf./Conc. Enrolled Vetoed Chaptered

Summary: Would amend the act, and a related provision, to correct incorrect references to the provision of the act that requires the commission to promulgate regulations, and would make other technical, nonsubstantive changes to the act and the related provision.

Organization: CARF

Total rows: 26

CONCEPT AND PROPOSAL

Revise California Food & Agricultural Code To Create New Category of Fair:

AGRICULTURAL FAIR

April 2011

CONCEPT AND PROPOSAL Revise Food & Agricultural Code to Create New Category of Fair: AGRICULTURAL FAIR

Background

After the recent passage of budget legislation that eliminated all Fair funding sourced from the General Fund, District Agricultural Associations find themselves in the unenviable position of functioning as a state agency, with all the associated limitations, costs and requirements of that status, yet without the corresponding benefit of receiving public funding. Perhaps now is the time to create an opportunity, through changes in legislation, for DAA's to re-organize into a more flexible and agile structure.

California Food and Agricultural Code (Sections 4601ff.) provides for and describes a category of Fair known as a "citrus fruit fair". The structure of a citrus fruit fair is often acknowledged as the most flexible existing fair structure in statute, insofar as it allows certain characteristics accorded a public agency and certain characteristics accorded a private entity.

Objective

Create a new category of fair known as an **Agricultural Fair**, structured in a manner similar to citrus fruit fairs; allow DAA's to re-organize into this new structure so as to allow them to operate as local public agencies.

Proposal

The following is proposed: revise and expand the existing language in the Food and Agriculture Code which describes "citrus fruit fairs" to create a new category of Fair with the same flexible structure as citrus fruit fairs. This category of fair shall be known as an "Agricultural Fair". Define and describe Agricultural Fair using the same language and description as presently define and describe "citrus fruit fair". Permit this new category of Agricultural Fair to be governed as a non-profit or as a JPA. Allow District Agricultural Associations, by a majority vote of their Board and by declaration of the Secretary of CDFA, to become Agricultural Fairs. Allow likewise for California State Fair and Exposition. Require that Agricultural Fairs require transparency as follows: 1) require performance of an annual audit to standards set by the Secretary and 2) conduct their meetings according to the Brown Act. Create a commission, made up of persons with expertise in management of fairs, to advise the Secretary on governance and oversight matters relating to Agricultural Fairs.

Tactical Considerations and Actions

Prepare language and pursue legislation to accomplish objectives above. Proposal has characteristics that may help it find traction in current political climate: 1) takes state government out of the Fair business; 2) governance of Fairs devolves to local level; 3) transparency; 4) desire from DAA's to find new structure appropriate for current circumstances; 5) helps Fairs without requiring state funds.

DRAFT CK-April 12, 2011 6:35 AM

CONCEPT AND PROPOSAL

Revise Ag Code Using Citrus Fair Statute to Create New Category of Fair: AGRICULTURAL FAIR DRAFT

1.
CALIFORNIA CODES
FOOD AND AGRICULTURAL CODE
SECTION 4601-4603

 $4601. \;$ Unless the context otherwise requires, the definitions in this chapter govern the construction of this part.

4602. "Association" means a nonprofit corporation or joint powers

authority organized and existing under the laws of this state for the
purpose of and which engages in conducting and carrying on a citrus
fruit fair or agricultural fair.

Deleted: ¶

Comment [CK1]:

Deleted: or

Deleted: ¶

Deleted:

Deleted: ¶

Deleted: 9

Formatted: Bullets and Numbering

4603. "Citrus fruit fair" or "agricultural fair" means any citrus fruit fair, citrus fruit fair and exposition, agricultural fair or agricultural fair and exposition which satisfies all of the following requirements:

(a) Has been conducted and carried on by an association for not less than four or more than 15 consecutive days during each calendar year for a period of not less than 20 consecutive years.

- (b) Citrus fruits or agricultural products are exhibited for prizes and premiums at the fair. The fair has for its purpose the promotion and encouragement of the citrus fruit industry or the agricultural industry of this state.
 - (1) A district agricultural association which meets the criteria set forth in (a) and (b) above may, by a majority vote of its board of directors and by declaration of the secretary, re-organize itself as an agricultural fair.
 - (2) By a majority vote of its board of directors and by declaration of the secretary, the California State Fair and Exposition may re-organize itself as an agricultural fair pursuant to this section.
 - pursuant to this section.

 (c) For purposes of this section, "secretary" means the Secretary the Department of Food and Agriculture.
 - (d) Any fair organized pursuant to this section shall conduct its meetings according to California Government Code Sections 54950-54962, the Ralph M. Brown Act 2000.

ADD Section 4605

4605. Created hereby is the California Agricultural Fairs Commission. The secretary shall appoint seven individuals with expertise in management of fairs, of whom not less than four must be members of a fair board of directors, to advise on oversight and governance matters related to California agricultural fairs. The California Agricultural Fairs Commission may advise the secretary on standards for an annual audit of agricultural fairs pursuant to Section 4652.

CALIFORNIA CODES FOOD AND AGRICULTURAL CODE SECTION 4651-4652 4651. The fair shall be deemed to be a fair and association within the meaning of Chapter 1 (commencing with Section 4401), Part 4 of this division and the association so conducting and holding such citrus fruit fair or agricultural fair shall be entitled to participate in the benefits, and appropriations provided for in and by Chapter 1 Deleted: ¶ (commencing with Section 4401), Part 4 of this division and shall Deleted: 9 receive aid, as provided therein and as otherwise provided by law for Deleted: ¶ citrus fruit_fairs_or agricultural fairs, in the same manner as if such citrus fruit fair or agricultural fairs was being conducted and carried Deleted: ¶ on in the manner provided in and under the previous provisions of Deleted: ¶ Chapter 1 (commencing with Section 4401), Part 4 of this division. Deleted: ¶ 4652. An association conducting a citrus fruit fair or agricultural fair may receive and use, for the citrus fruit fair or the agricultural Deleted: ¶ fair , any money which is appropriated for use of a "citrus fruit Deleted: 9 , "district agricultural association", "fair" or "agricultural $\overline{\text{fair}''}$. The secretary shall oversee standards for annual audit Deleted: ¶ CALIFORNIA CODES FOOD AND AGRICULTURAL CODE SECTION 3001-3003 3001. Unless the context otherwise requires, the definitions in this article govern the construction of the chapter. 3002. "Courtesy pass admission" means any admission, without payment of the admission charge, to any state, county, district, agricultural or citrus fruit fair, except any of the following: Deleted: ¶ (a) Credential admission. (b) Admission of any child under 12 years of age. (c) Admission of any military personnel in uniform. 3003. "Credential admission" means any admission which is authorized by the board of directors of a state, district, agricultural or citrus fruit fair, or by the board of supervisors of a county for Deleted: ¶ admission to a fair without payment of the admission charge when a Deleted: ¶ service is rendered by the person who is admitted which is necessary Deleted: ¶ for the conduct of the fair. Deleted: 9

DRAFT

4.
CALIFORNIA CODES
FOOD AND AGRICULTURAL CODE
SECTION 4701-4703

4701. An association that conducts and carries on any <u>agricultural or</u> citrus fruit <u>fair</u> which is eligible to receive apportionments pursuant to Section <u>19626</u> of the Business and Professions Code:

Deleted: ¶

(a) Has the same power as a district agricultural association to construct, maintain and operate recreational and cultural facilities of general public interest.

(b) Is an instrumentality of the state for the purposes mentioned in subdivision (a) of this section and in Section 4603.

4702. Upon dissolution of any such association, all of its property, after payment of outstanding debts, shall escheat to the state.

4703. All property of any such association which is used exclusively in conducting <u>agricultural or</u> citrus fruit fairs, and its recreational and cultural facilities which are of general public interest, are exempt from taxation. No affidavit need be filed to claim this exemption.

Deleted: ¶

Deleted: ¶

Deleted: ¶

5. CALIFORNIA CODES FOOD AND AGRICULTURAL CODE

SECTION 4401.5-4403

4401.5. (a) The director shall expend an amount not to exceed a total of one hundred thousand dollars (\$100,000) in any fiscal year for any exhibit or exhibits located on any state-supported fair demonstrating, in a creative and innovative manner, the process of production and use of food and fiber from the producer to the consumer in this state.

Comment [CK2]: SECRETARY?

Formatted: Strikethrough

Formatted: Strikethrough

(b) The director shall annually provide for a conference of fair judges to aid the department in prescribing regulations adopted pursuant to Section 4501. The director may expend up to fifteen thousand dollars (\$15,000) in any fiscal year for such purposes.

4402. The department may expend funds appropriated by Section 22 of Chapter 1440 of the Statutes of 1985 in the 1985-86 and 1986-87 fiscal years for capital outlay and deferred and major maintenance projects of a health and safety nature at county fairs, district agricultural association fairs, agricultural fair and citrus fruit fairs.

4403. (a) A county fair, district agricultural association fair, agricultural fair or citrus fruit fair may expend funds for promotional and public relations purposes of the fair.

(b) The department may expend funds for promotional and public

Deleted: ¶
Deleted: ¶

DRAFT

relations purposes for county fairs, agricultural fairs, district agricultural association fairs, and citrus fruit fairs. Deleted: ¶ CALIFORNIA CODES FOOD AND AGRICULTURAL CODE SECTION 3021-3029 3021. Every state, district, county, agricultural fair or citrus fruit fair which receives any money from the State Treasury shall permit the Deleted: ¶ admission_without payment of the admission charge of all children 12 Deleted: ¶ years of age or under on at least one day, which is designated by the fair, during each fair period. Deleted: 9 Deleted: ¶ 3022. If a charge is made for admission to enter a state, district, county, agricultural fair, or citrus fruit fair, the following persons may be admitted to such fairgrounds without the payment of the Deleted: ¶ established admission price: (a) Persons with credential admissions. (b) Persons with courtesy pass admissions. (c) Military personnel in uniform. 3023. A credential admission may be issued to any individual, association, or body that does any of the following: (a) Prepares or services any educational, commercial, industrial, livestock, agricultural, horticultural, or viticultural display or exhibit. (b) Services, maintains, or operates any concession. (c) Renders, through agreement with the fair, a service to fair patrons. (d) Renders a necessary public service. (e) Safeguards health. (f) Provides for public safety. (g) Participates in any parade or event which is necessary for the conduct of the fair. Deleted: ¶ 3024. Credential admissions may, also, be issued to any of the following persons: (a) Representatives of press, radio, and television personally engaged in obtaining and transmitting public information. (b) Ambulance drivers. (c) Firemen on duty.

3025. The words "credential admission" shall be printed on each ticket which is issued as a credential admission.

(d) Repairmen who are necessary to service utilities.

(f) State officials in the performance of their duty.

(e) Employees of the fair.

DRAFT

3026. The percentage of courtesy pass admissions to any state, county, district, agricultural fair or citrus fruit fair shall not exceed 4 percent of the gross paid admission to the fair in the preceding calendar year.

Deleted: ¶

3027. A courtesy pass admission is not transferable.

3029. Each fair shall make an annual report to the department, as prescribed by the department, of the total number of credential and courtesy pass admissions issued and honored at the fair.

NOTE:

CERTAIN OTHER SECTIONS OF STATUTE, INCLUDING BUSINESS AND PROFESSIONS CODE, WILL ALSO REQUIRE AMENDMENT.

ABSTRACTS CITRUS FRUIT FAIR IN AG CODE

1.
CALIFORNIA CODES
FOOD AND AGRICULTURAL CODE
SECTION 4601-4603

- 4601. Unless the context otherwise requires, the definitions in this chapter govern the construction of this part.
- 4602. "Association" means a nonprofit corporation organized and existing under the laws of this state for the purpose of and which engages in conducting and carrying on a **citrus** fruit **fair**.
- 4603. "Citrus fruit fair" means any citrus fruit fair or citrus fruit fair and exposition which satisfies all of the following requirements:
- (a) Has been conducted and carried on by an association for not less than four or more than 15 consecutive days during each calendar year for a period of not less than 20 consecutive years.
- (b) **Citrus** fruits are exhibited for prizes and premiums at the **fair**. The **fair** has for its purpose the promotion and encouragement of the **citrus** fruit industry of this state.

2.
CALIFORNIA CODES
FOOD AND **AGRICULTURAL CODE**SECTION 4651-4652

4651. The **fair** shall be deemed to be a **fair** and association within the meaning of Chapter 1 (commencing with Section 4401), Part 4 of this division and the association so conducting and holding such **citrus** fruit **fair** shall be entitled to participate in the benefits and appropriations provided for in and by Chapter 1 (commencing with Section 4401), Part 4 of this division and shall receive aid, as provided therein and as otherwise provided by law for **citrus** fruit fairs, in the same manner as if such **citrus** fruit **fair** was being conducted and carried on in the manner provided in and under the previous provisions of Chapter 1 (commencing with Section 4401), Part 4 of this division.

4652. An association conducting a **citrus** fruit **fair** may receive and use, for the **citrus** fruit **fair**, any money which is appropriated for use of a "citrus fruit **fair**".

- 3.
 CALIFORNIA CODES
 FOOD AND **AGRICULTURAL CODE**SECTION 3001-3003
- 3001. Unless the context otherwise requires, the definitions in this article govern the construction of the chapter.
- 3002. "Courtesy pass admission" means any admission, without payment of the admission charge, to any state, county, district, or citrus fruit fair, except any of the following:
 - (a) Credential admission.
 - (b) Admission of any child under 12 years of age.
 - (c) Admission of any military personnel in uniform.
- 3003. "Credential admission" means any admission which is authorized by the board of directors of a state, district, or **citrus** fruit **fair**, or by the board of supervisors of a county for admission to a **fair** without payment of the admission charge when a service is rendered by the person who is admitted which is necessary for the conduct of the **fair**.

4.
CALIFORNIA CODES
FOOD AND **AGRICULTURAL CODE**SECTION 4701-4703

- 4701. An association that conducts and carries on any **citrus** fruit **fair** which is eligible to receive apportionments pursuant to Section 19626 of the Business and Professions **Code**:
- (a) Has the same power as a district **agricultural** association to construct, maintain and operate recreational and cultural facilities of general public interest.
- (b) Is an instrumentality of the state for the purposes mentioned in subdivision (a) of this section and in Section 4603.
- 4702. Upon dissolution of any such association, all of its property, after payment of outstanding debts, shall escheat to the state.
- 4703. All property of any such association which is used exclusively in conducting **citrus** fruit fairs, and its recreational and cultural facilities which are of general public interest, are exempt from taxation. No affidavit need be filed to claim this exemption.

5.
CALIFORNIA CODES
FOOD AND **AGRICULTURAL CODE**SECTION 4401.5-4403

- 4401.5. (a) The director shall expend an amount not to exceed a total of one hundred thousand dollars (\$100,000) in any fiscal year for any exhibit or exhibits located on any state-supported **fair** demonstrating, in a creative and innovative manner, the process of production and use of food and fiber from the producer to the consumer in this state.
- (b) The director shall annually provide for a conference of **fair** judges to aid the department in prescribing regulations adopted pursuant to Section 4501. The director may expend up to fifteen thousand dollars (\$15,000) in any fiscal year for such purposes.
- 4402. The department may expend funds appropriated by Section 22 of Chapter 1440 of the Statutes of 1985 in the 1985-86 and 1986-87 fiscal years for capital outlay and deferred and major maintenance projects of a health and safety nature at county fairs, district agricultural association fairs, and citrus fruit fairs.
- 4403. (a) A county **fair**, district **agricultural** association **fair**, or **citrus** fruit **fair** may expend funds for promotional and public relations purposes of the **fair**.
- (b) The department may expend funds for promotional and public relations purposes for county fairs, district **agricultural** association fairs, and **citrus** fruit fairs.

6.
CALIFORNIA CODES
FOOD AND **AGRICULTURAL CODE**SECTION 3021-3029

- 3021. Every state, district, county, or **citrus** fruit **fair** which receives any money from the State Treasury shall permit the admission without payment of the admission charge of all children 12 years of age or under on at least one day, which is designated by the **fair**, during each **fair** period.
- 3022. If a charge is made for admission to enter a state, district, county, or **citrus** fruit **fair**, the following persons may be admitted to such fairgrounds without the payment of the established admission price:
 - (a) Persons with credential admissions.
 - (b) Persons with courtesy pass admissions.
 - (c) Military personnel in uniform.
- 3023. A credential admission may be issued to any individual, association, or body that does any of the following:
- (a) Prepares or services any educational, commercial, industrial, livestock, **agricultural**, horticultural, or viticultural display or exhibit.
 - (b) Services, maintains, or operates any concession.
- (c) Renders, through agreement with the **fair**, a service to **fair** patrons.
 - (d) Renders a necessary public service.
 - (e) Safeguards health.

- (f) Provides for public safety.
- (g) Participates in any parade or event which is necessary for the conduct of the **fair**.
- 3024. Credential admissions may, also, be issued to any of the following persons:
- (a) Representatives of press, radio, and television personally engaged in obtaining and transmitting public information.
 - (b) Ambulance drivers.
 - (c) Firemen on duty.
 - (d) Repairmen who are necessary to service utilities.
 - (e) Employees of the fair.
 - (f) State officials in the performance of their duty.
- 3025. The words "credential admission" shall be printed on each ticket which is issued as a credential admission.
- 3026. The percentage of courtesy pass admissions to any state, county, district, or **citrus** fruit **fair** shall not exceed 4 percent of the gross paid admission to the **fair** in the preceding calendar year.
- 3027. A courtesy pass admission is not transferable.
- 3028. Each **fair** shall maintain complete records of the number of credential and courtesy pass admissions which are issued for each **fair** period.
- 3029. Each **fair** shall make an annual report to the department, as prescribed by the department, of the total number of credential and courtesy pass admissions issued and honored at the **fair**.

7.

CALIFORNIA CODES FOOD AND **AGRICULTURAL CODE** SECTION 3021-3029

- 3021. Every state, district, county, or **citrus** fruit **fair** which receives any money from the State Treasury shall permit the admission without payment of the admission charge of all children 12 years of age or under on at least one day, which is designated by the **fair**, during each **fair** period.
- 3022. If a charge is made for admission to enter a state, district, county, or **citrus** fruit **fair**, the following persons may be admitted to such fairgrounds without the payment of the established admission price:
 - (a) Persons with credential admissions.
 - (b) Persons with courtesy pass admissions.
 - (c) Military personnel in uniform.

- 3023. A credential admission may be issued to any individual, association, or body that does any of the following:
- (a) Prepares or services any educational, commercial, industrial, livestock, **agricultural**, horticultural, or viticultural display or exhibit.
 - (b) Services, maintains, or operates any concession.
- (c) Renders, through agreement with the ${\bf fair}$, a service to ${\bf fair}$ patrons.
 - (d) Renders a necessary public service.
 - (e) Safeguards health.
 - (f) Provides for public safety.
- (g) Participates in any parade or event which is necessary for the conduct of the **fair**.
- 3024. Credential admissions may, also, be issued to any of the following persons:
- (a) Representatives of press, radio, and television personally engaged in obtaining and transmitting public information.
 - (b) Ambulance drivers.
 - (c) Firemen on duty.
 - (d) Repairmen who are necessary to service utilities.
 - (e) Employees of the fair.
 - (f) State officials in the performance of their duty.
- 3025. The words "credential admission" shall be printed on each ticket which is issued as a credential admission.
- 3026. The percentage of courtesy pass admissions to any state, county, district, or **citrus** fruit **fair** shall not exceed 4 percent of the gross paid admission to the **fair** in the preceding calendar year.
- 3027. A courtesy pass admission is not transferable.
- 3028. Each **fair** shall maintain complete records of the number of credential and courtesy pass admissions which are issued for each **fair** period.
- 3029. Each **fair** shall make an annual report to the department, as prescribed by the department, of the total number of credential and courtesy pass admissions issued and honored at the **fair**.

CORRESPONDENCE

---- Original Message ----- From: Christopher Korby

To: Alkire, John; Rick Pickering; Stephen Chambers

Cc: George Soares; Louie Brown Sent: April 13, 2011 12:58 PM

Subject: Fw: Some Suggestions for Revisions to Ag Code related to Fair Structure

All,

Please consider this a request that the concept of creating a new "**Agricultural Fair**" structure in statute be added to the discussion items for the WFA/CFA meeting on Friday April 15.

When Stephen and I spoke about this the other day, he mentioned that the WFA advocacy team will continue to focus its efforts toward securing Fair funding, but the team is looking at all options. We'd propose that this concept become one of the options.

While this concept of an new **Agricultural Fair** structure does not include a Fair funding component, it certainly does not preclude continuing efforts to secure Fair funding. It can be viewed as a parallel effort. Both efforts are worthy of support.

In my estimation, the two efforts (i.e., securing Fair funding and creating a new Fair structure: **Agricultural Fair**) are complementary. As drafted, this **Agricultural Fair** proposal is intentionally silent on the subject of funding. It may actually be a better tactic that they proceed separately. This concept for restructuring may have a better prospect for passage if it is <u>not</u> connected to state funding and presented as <u>bootstrap legislation</u> that could help Fairs succeed by allowing them to step away from state structure.

So far in this session, Fairs have not fared well in budget legislation. There are probably are many legislators who would like to help Fairs in ways that do not require state funds, if there is a way to do so. This proposal aligns with those circumstances.

The re-structuring proposal also includes "transparency" components, important in today's political environment, in the form of open-meeting requirements and audit requirements. Furthermore, it keeps Fairs connected to CDFA through

creation of a California Agricultural Fairs Commission, a body which can be further defined now or later.

If we were successful in modifying Ag Code to allow this new structure, participation on the part of any Fair would be voluntary; the decision to restructure would begin at the local level. Any Fair that wished to continue as a state agency would be free to do so.

With respect to personnel issues and PERS coverage for employees, contracts with PERS to cover continuing employees can be transferred to local agency-status. There are Fairs that operate now under a local agency contract with PERS. In my estimation, the mechanics of such a transfer are not difficult. The difficulty, if there is one, will be how Fairs pay for the benefits.

If you wish, we can offer a reference to an Human Resources JPA that could advise on and manage a personnel transition of this sort.

With respect to potential union opposition, I believe that any responsible union representatives would be interested in preserving jobs for as many members as they can. For smaller to medium-size DAA's, with no state funding available, the choice may be re-structure or go out of business; going out of business means loss of jobs. I can't imagine why the SEIU or any other union group wouldn't be willing to talk about strategies that preserve public sector jobs in the current environment.

These are difficult times and we hope every possible solution on the table for discussion. The approach outlined in this proposal may work for some Fairs, it may not work for others. If it might help some Fairs survive or operate more efficiently, it's worth exploring. In any event, we need to look at all the options.

Thanks for your consideration.

Respectfully offered, --Chris

Christopher Korby Executive Director California Authority of Racing Fairs 916-263-3348

Explore...

LIFORNIA FAIRS







Senate Bill No. 1085

CHAPTER 320

An act to amend Section 19418 of the Business and Professions Code, and to add Article 3.8 (commencing with Section 4171) to Chapter 6 of Part 3 of Division 3 of the Food and Agricultural Code, relating to district agricultural associations.

[Approved by Governor September 25, 2010. Filed with Secretary of State September 27, 2010.]

LEGISLATIVE COUNSEL'S DIGEST

SB 1085, Runner. 50th District Agricultural Association: joint powers agreement.

Existing law divides the state into agricultural districts within the boundaries of which agricultural associations may be formed. Existing law provides that District 50 is all that portion of Los Angeles County which lies north of the south line of Township 5 North, San Bernardino base.

This bill would authorize the 50th District Agricultural Association, with the consent of the Secretary of Food and Agriculture, to enter into a joint powers agreement for the purpose of creating a joint powers agency to operate, maintain, and improve the facilities and functions of the 50th District Agricultural Association. The bill would specify the powers of the joint powers agency, and would authorize it to accept the donation of, acquire, own, sell, or lease real property and to pledge its property or revenue for the sale of bonds to construct, equip, and furnish related facilities. The bill would permit employees of the 50th District Agricultural Association to make an election concerning employment with the joint powers agency, as provided. This bill would provide that the state is not liable for any debt of the joint powers agency.

Existing law authorizes a nonprofit organization to elect to be a member of the network of California fairs on conditions mutually agreed upon by the Department of Food and Agriculture and the nonprofit organization.

This bill would also provide that the joint powers agency may elect to be a member of the network of California fairs on terms and conditions mutually agreed upon by the Department of Food and Agriculture and the joint powers agency.

The people of the State of California do enact as follows:

SECTION 1. Section 19418 of the Business and Professions Code is amended to read:

Ch. 320 -2-

- 19418. (a) "State designated fairs," referred to in this chapter as fairs, means the California Exposition and State Fair in the City of Sacramento and those fairs specified in Sections 19418.1, 19418.2, and 19418.3 that may receive financial support or are otherwise governed pursuant to this chapter. These fairs may also be referred to as part of the "network of California fairs."
- (b) A nonprofit organization that holds an annual fair pursuant to Section 4163 of the Food and Agricultural Code may elect to be a member of the network of California fairs on terms and conditions mutually agreed upon by the Department of Food and Agriculture and the nonprofit organization.
- (c) A joint powers agency that holds an annual fair pursuant to Section 4171 of the Food and Agricultural Code may elect to be a member of the network of California fairs on terms and conditions mutually agreed upon by the Department of Food and Agriculture and the joint powers agency.
- SEC. 2. Article 3.8 (commencing with Section 4171) is added to Chapter 6 of Part 3 of Division 3 of the Food and Agricultural Code, to read:

Article 3.8. 50th District Agricultural Association

- 4171. (a) Notwithstanding any other provision of law, the 50th District Agricultural Association, with the consent of the secretary, may enter into a joint powers agreement pursuant to Chapter 5 (commencing with Section 6500) of Division 7 of Title 1 of the Government Code for the purpose of creating a joint powers agency to operate, maintain, and improve the facilities and functions of the 50th District Agricultural Association. This joint powers agency's duties shall include planning, designing, and constructing real property improvements, including new construction, alteration, extension, betterment, and repair, and purchasing fixed and movable equipment related to the facilities and functions of the 50th District Agricultural Association.
- (b) The joint powers agency may accept the donation of, acquire, own, sell, or lease real property, and may pledge its property or revenue for the sale of bonds to construct, equip, and furnish the facilities, parking facilities, and any betterments, improvements, and facilities related thereto.
- (c) The joint powers agency may make and enter into contracts and employ agents and employees. The joint powers agency may manage, maintain, and operate the facilities, or may enter into management contracts for the operation of the facilities. The planning, designing, and constructing of these improvements, and the agency's other duties, as specified in this section, shall be undertaken in accordance only with those restrictions applicable to the joint powers agency.
- (d) Prior to the commencement of the joint powers agreement, the parties to the agreement and the department shall ensure that every employee in the civil service of the 50th District Agricultural Association is provided with the option of continuing his or her employment with the state, or of accepting a position as an employee of the joint powers agency.

_3 _ Ch. 320

- (1) With respect to an employee who chooses to continue his or her employment with the state, the employee shall continue to be subject to all of the provisions governing civil service employees, and, additionally, all of the following shall apply:
- (A) The joint powers agency shall contract with the department for the services of the employee, consistent with his or her civil service classification and status.
- (B) The employee has the right to continue to provide services to the joint powers agency pursuant to that contract during the time the employee continues in the civil service classification he or she held at the time of the employee's election.
- (2) With respect to an employee who chooses to leave his or her employment with the state and become an employee of the joint powers agency, those employees are not employees of the state, and are not subject to the requirements of Chapter 10.3 (commencing with Section 3512) and Chapter 10.5 (commencing with Section 3525) of Division 4 of Title 1 of the Government Code.
- (3) If a position filled by a civil service employee pursuant to contract with the department becomes vacant, the joint powers agency may fill the position with a non-civil-service employee.
- (e) If the joint powers agency contracts with another entity for the operation or management of the facilities, the requirements of subdivision (d) shall apply to the new entity prior to commencement of any agreement.
- (f) The State of California is not liable for any debts, liabilities, settlements, liens, or any other obligations incurred by or imposed upon the joint powers agency. The joint powers agreement executed pursuant to this section shall expressly provide that the General Fund and the Fair and Exposition Fund shall be held harmless from all debts, liabilities, settlements, judgments, or liens incurred by the joint powers agency, and that neither the state nor any agency or division thereof shall be liable for any contract, tort, action or inaction, error in judgment, mistake, or other act taken by the joint powers agency, or any of its employees, agents, servants, invitees, guests, or anyone acting in concert with, or on the behalf of, the joint powers agency.

SIXTH DISTRICT AGRICULTURAL ASSOCIATION CALIFORNIA SCIENCE CENTER

California Food and Agricultural Code Sections 4102-4108

4101. The Sixth District Agricultural Association shall be known as the California Science Center. It is in the State and Consumer Services Agency and is deemed to be a tax-exempt organization as an instrumentality of this state in accordance with Section 23706 of the Revenue and Taxation Code.

- 4101.2. (a) Notwithstanding any other provision of law, the California Science Center, with the approval of the Director of General Services, may enter into a long-term lease agreement, not to exceed 40 years, with terms and conditions determined by the director to be in the best interest of the state, with the Los Angeles Unified School District to convert the Armory and surrounding land in or near Exposition Park to a demonstration mathematics and science-based school.
- (b) For the purposes of carrying out subdivision (a), all of the following requirements apply:
- (1) Plans shall be developed by the Los Angeles Unified School District for the conversion described in subdivision (a).
- (2) The Los Angeles Unified School District shall demonstrate to the Director of General Services that it has sufficient funds, from sources other than the California Science Center, to complete the conversion.
- (3) The Los Angeles Unified School District shall give attention to the historical preservation of the Armory in developing plans and completing the conversion.
- (4) All lease documents necessary to complete the conversion shall be approved by the Director of General Services prior to their execution.

California Science Center is hereby authorized to enter into a site lease with the California Science Center Foundation, a California Nonprofit Corporation, with the approval of the State and Consumer Services Agency, Department of Finance, and the Department of General Services, for the purpose of the foundation developing, constructing, equipping, furnishing, and funding the project known as Phase II of the California Science Center. The overall construction cost and scope shall be consistent with the amount authorized in 2002 Budget Act, provided that nothing in this section shall prevent the foundation from expending additional nonstate funds to complete Phase II provided that the additional expenditures do not result in additional state operation and maintenance costs. Any additional expenditure of nonstate funds by the foundation shall not increase the state's contribution.

- (b) For the purpose of carrying out subdivision (a), all of the following shall apply:
- (1) In connection with the development described in subdivision
- (a), above, the foundation may, in its determination, select the most qualified construction manager/general contractor to oversee and manage the work and prepare the competitive bid packages for all major subcontractors to be engaged in the construction of Phase II Project. Any construction manager/general contractor selected shall be required to have a California general contractor's license.
- (2) Prior to commencement of construction of the Phase II Project, the California Science Center shall enter into a lease-purchase agreement upon approval by the Department of Finance with the foundation on terms that are compatible with the Phase I Project financing. The term of the lease-purchase agreement shall be a term not to exceed 25 years. Lease payments on behalf of the state shall be commensurate with the twenty-two million nine hundred forty-five thousand two hundred sixty-three dollars (\$22,945,263), (nineteen million one hundred thirty-seven thousand dollars (\$19,137,000) plus 19.9 percent augmentation authority) construction cost allocation of the state. Lease payments may also include any cost of financing that the foundation may incur related to tax exempt financing. The California Science Center shall be authorized to direct the State Controller's Office to send the rental payments under the lease-purchase agreement directly to the foundation's bond trustee.
- (3) The foundation shall ensure that the Phase II Project is inspected during construction by the state in the manner consistent

with state infrastructure projects. The foundation shall also indemnify and defend and save harmless the Department of General Services for any and all claims and losses accruing and resulting from or arising out of the foundation's use of the state's plans and specifications. The foundation and the California Science Center, upon consultation with the Director of the Department of General Services and the Department of Finance shall agree on a reasonable level of state oversight throughout the construction of the Phase II Project in order to assist the foundation in the completion of the project within the intended scope and cost.

(4) At the end of the term of the site lease and the lease-purchase agreement unencumbered title to the land and improvements shall return to the State of California with jurisdiction held by the California Science Center.

4101.4. (a) The Legislature finds and declares that the operation of the California Science Center may require individual skills not generally available in state civil service to support specialized functions, such as exhibit maintenance, and educational and guest services programs, including animal care and horticulture.

(b) Notwithstanding any other provision of law, the California Science Center may enter into a personal services contract or contracts with the California Science Center Foundation without a competitive bidding process. These contracts shall be subject to approval by the State and Consumer Services Agency and the Department of General Services and be subject to all state audit requirements.

4102. The California Science Center, with the approval of the State and Consumer Services Agency, may build, construct, and maintain and operate a stadium or any arena, pavilion, or other building that is to be used for the holding of sports events, athletic contests, contests of skill, exhibitions, spectacles, and other public meetings. It may lease, let, or grant licenses for the use of that stadium, arena, pavilion, or other building, with the approval of the agency.

4103. The California Science Center may establish a space-age museum in its building at Exposition Park in the City of Los Angeles.

- 4104. (a) The Legislature hereby finds and declares that there is a need for a state repository dedicated to the diverse contributions of African-Americans to the history and culture of this state and the nation.
- (b) The California African-American Museum is a part of, and coexists with, the California Science Center.
- (c) The California African-American Museum is governed by a seven-member board of directors. The Governor shall appoint the seven members, at least four of whom shall reside within the boundaries of the 6th Agricultural District. In addition, the Senator representing the Senate district in which the California African-American Museum is located and the Assembly Member representing the Assembly district in which the museum is located shall be ex officio nonvoting members of the board. The two legislative ex officio nonvoting members of the board shall participate in the activities of the board to the extent that their participation is not incompatible with their respective positions as Members of the Legislature. The appointees of the Governor shall be appointed to four-year terms with the initial terms of appointment expiring as follows: one term expiring January 1, 1984, one term expiring January 1, 1985, one term expiring January 1, 1986, and one term expiring January 1, 1987. The person appointed to the Advisory Board of the California Museum of African-American History and Culture by the Board of Directors of the California Science Center prior to the amendments made to this section by Chapter 1439 of the Statutes of 1987 shall serve on the Board of Directors of the California African-American Museum until the Governor makes the fifth appointment authorized pursuant to those amendments. The fifth appointment made to the board shall serve a term expiring on January 1, 1990, the sixth appointment shall serve a term expiring on January 1, 1991, and the seventh appointment shall serve a term expiring on January 1, 1992.
- (d) The Board of Directors of the California African-American Museum shall have the sole authority, subject to existing state laws,

regulations, and procedures, to determine how funds that have been appropriated and duly allocated by the Legislature and the Governor for support of the museum shall be expended. The board also shall have the sole authority, subject to existing state laws, regulations, and procedures, to contract with any state agency, institution, independent contractor, or private nonprofit organization that the board determines to be appropriate and qualified to assist in the operation of the museum. The board shall further have authority to establish the operations, programs, activities, and exhibitions of the California African-American Museum. The Board of Directors of the California African-American Museum shall be solely responsible for the actions taken and the expenditures made by the staff of the California African-American Museum in the scope and course of their employment.

- (e) The Board of Directors of the California African-American Museum shall appoint an executive director, who shall be exempt from civil service, and any necessary staff to carry out the provisions of this section, who shall be subject to the State Civil Service Act (Part 2 (commencing with Section 18500) of Division 5 of Title 2 of the Government Code). The California African-American Museum shall submit its annual budget request directly to the State and Consumer Services Agency. The California African-American Museum may accept grants, contributions, and appropriations from federal, state, local, and private sources for its operation.
- (f) The California African-American Museum shall preserve, collect, and display samples of African-American contributions to the arts, sciences, religion, education, literature, entertainment, politics, sports, and history of the state and the nation. The enrichment and historical perspective of that collection shall be made available for public use and enjoyment.
- (g) The California African-American Museum shall use stationery and other supplies of the former museum and shall phase in the name change with existing resources.

4105. Notwithstanding any other provision of law, from December 14 to December 21, inclusive, of any year, the California Science Center may not charge parking fees for the parking facilities surrounding the Los Angeles Memorial Coliseum when an event is being held at the

facilities of the museum by a private nonprofit charitable organization for the purpose of collection and distribution of toys and food.

- 4106. (a) The California Science Center shall work with the Los Angeles Memorial Coliseum Commission, the City of Los Angeles, and the County of Los Angeles to develop additional parking facilities in Exposition Park to the extent necessary to allow for expansion of the park.
- (b) The California Science Center shall manage or operate its parking facilities in a manner that preserves and protects the interests of itself and the California African-American Museum and recognizes the cultural and educational character of Exposition Park.
- (c) The Exposition Park Improvement Fund is hereby created in the State Treasury. All revenues received by the California Science Center from its parking facilities, from rental of museum facilities, or from other business activities shall be deposited in the Exposition Park Improvement Fund.
- (d) The moneys in the Exposition Park Improvement Fund may only be used, upon appropriation by the Legislature, for improvements to Exposition Park, including, but not limited to, maintenance of existing parking and museum facilities, replacement of museum equipment, supplies and wages expended to generate revenues from rental of museum facilities, development of new parking facilities, and acquisition of land within or adjacent to Exposition Park.
- (e) The Legislature hereby finds and declares that there is a need for development of additional park, recreation, museum, and parking facilities in Exposition Park. The Legislature recognizes that the provision of these needed improvements as identified in the California Science Center Exposition Park Master Plan may require the use of funds provided by other governmental agencies or private donors.

The California Science Center may accept funds from other governmental agencies or private contributions for the purpose of implementation of the California Science Center Exposition Park Master Plan. The private contributions and funds from governmental agencies other than state governmental agencies shall be deposited in the Exposition Park Improvement Fund in the State Treasury and shall

be available for expenditure without regard to fiscal years by the California Science Center for implementation of the California Science Center Exposition Park Master Plan. Funds from other state governmental agencies shall be deposited in the Exposition Park Improvement Fund and shall be available for expenditure, upon appropriation, by the California Science Center for implementation of the California Science Center Exposition Park Master Plan. However, any expenditure is not authorized sooner than 30 days after notification in writing of the necessity therefor to the chairperson of the committee in each house that considers appropriations and the Chairperson of the Joint Legislative Budget Committee, or not sooner than whatever lesser time as the chairperson of the joint committee, or his or her designee, may in each instance determine. Neither the City of Los Angeles nor the County of Los Angeles shall impose any tax upon tickets purchased authorizing the use of parking facilities owned by the California Science Center.

4107. Notwithstanding any other provision of law, a Member of the Legislature representing any district in Los Angeles County may be appointed as a director of the California Science Center.

4108. The California Science Center shall establish the position of Exposition Park Manager to be filled by a person appointed by the Governor for the purpose of managing, scheduling, and administering all park-related events, including oversight for the police and security services of the park.

- (a) The Exposition Park Manager may appoint the following persons:
- (1) The chief and assistant chief of museum security and safety who shall have the powers of peace officers as specified in Section 830.3 of the Penal Code.
- (2) Other safety officers who shall have the powers of arrest as specified in Section 830.7 of the Penal Code.
- (b) The officers appointed pursuant to subdivision (a) shall provide police and security services to keep order and to preserve the peace and safety of persons and property at the California Science Center and at Exposition Park on a year-round basis.

2010/2011 Live Racing and Satellite Wagering Facility Programs

Fair ID	Fair Name	Program Eqpt Replacement Fund	Eligibility \$80,880.50	Sent to Fair	Fund Agmt Rec'd from Fair X	Initial Claim Processed (15%) 4/20/2011	CARF Board Approval	Project Application to CARF	CARF Admin Fee Received 5/10/2011	Final Claim Processed (85% or 100%) 5/13/2011	ERF Allocation to Fair 74,814.46	Remit to CARF Date Received
	San Joaquin County Fair	Special Circumstances	·				X	X			/4,014.40	
		Special Circumstances Total	\$100,000.00 \$180,880.50		X	4/20/2011	Λ	Λ	5/6/2011	5/13/2011		
		1000	φ100,000.00									
7	Monterey County Fair	Eqpt Replacement Fund	\$15,779.69	X	X	4/20/2011	X	X	5/10/2011	5/13/2011	14,596.21	
	, ,	Capital Improvements at Satellite Facilities	\$36,382.30		X	4/20/2011	X	X	5/10/2011	5/13/2011	,	
		Total	\$52,161.99									
15	Kern County Fair	Eqpt Replacement Fund	\$16,472.26		X	4/20/2011	X	X	5/9/2011	5/13/2011	15,236.84	
		Capital Improvements at Satellite Facilities	\$37,979.12	X	X	4/20/2011	X	X	5/9/2011	5/13/2011		
		Total	\$54,451.38	3								
21	Die Engage Esta	Front Double county Front	\$60,670. 53	v	v	4/20/2011	v	•	E/0/2011	5/12/2011	(2 520 55	
21	Big Fresno Fair	Eqpt Replacement Fund Capital Improvements at Live Racing Facilities	\$68,679.52 \$525,000.00		X	4/20/2011 4/20/2011	X	X X	5/9/2011 5/9/2011	5/13/2011 5/13/2011	63,528.55	
		Track Safety and Maintenance	\$323,000.00		X	N/A	X	N/A	5/9/2011	4/20/2011		
		Satellite Development	\$550,000.00		X	N/A N/A	X	N/A N/A	5/9/2011 5/9/2011	4/20/2011		
		Change Fund	\$507,000.00		X	N/A	X	N/A	3/9/2011	5/13/2011		
		Total	\$1,343,679.52		78	14/14	78	11/14		3/13/2011		
		1000	Ψ1,010,077102									
24	Tulare County Fair	Eqpt Replacement Fund	\$6,667.67	X	X	4/27/2011	X	X	5/10/2011	5/13/2011	6,167.60	
	,	Capital Improvements at Satellite Facilities	\$15,373.26		X	4/27/2011	X	X	5/10/2011	5/13/2011	,	
		Total	\$22,040.93									
27	Shasta District Fair	Eqpt Replacement Fund	\$4,192.61	X	X	4/20/2011	X	X	5/9/2011	5/13/2011	3,878.17	
		Capital Improvements at Satellite Facilities	\$9,666.66		X	4/20/2011	X	X	5/9/2011	5/13/2011		
		Total	\$13,859.27									
20			Φ1 7 01 7 62	T 7	***	4/20/2011	***	***	1/00/0014	F/12/2011	16 772 70	
28	San Bernardino County Fair		\$17,917.62		X	4/20/2011	X	X		5/13/2011	16,573.79	
		Capital Improvements at Satellite Facilities Total	\$41,311.59		X	4/20/2011	X	X	4/28/2011	5/13/2011		
		Total	\$59,229.21									
31	Ventura County Fair	Eqpt Replacement Fund	\$55,056.53	X	X	4/27/2011	X	X	5/9/2011	5/13/2011	50,927.29	
31	ventura county I an	Capital Improvements at Satellite Facilities	\$126,940.58		X	4/27/2011	X	X	5/9/2011	5/13/2011	30,721.27	
		Total	\$181,997.11			1,21,2011	1-		0//2011	0/10/2011		
		1000	,									
38	Stanislaus County Fair	Eqpt Replacement Fund	\$16,377.91	X	X	4/20/2011	X	X	5/11/2011	5/13/2011	15,149.56	
		Capital Improvements at Satellite Facilities	\$37,761.57	X	X	4/20/2011	X	X	5/11/2011	5/13/2011		
		Total	\$54,139.48									
46	Southern CA Fair	Eqpt Replacement Fund	\$31,084.00		X	4/27/2011	X	X	5/9/2011	5/13/2011	28,752.70	
		Capital Improvements at Satellite Facilities	\$71,668.53		X	4/27/2011	X	X	5/9/2011	5/13/2011		
		Total	\$102,752.53									
50	Antelope Valley Fair	Eqpt Replacement Fund	\$31,487.24	. X	v	4/20/2011	X	v	5/9/2011	5/13/2011	29,125.70	
50	Anterope variey rail	Capital Improvements at Satellite Facilities	\$31,487.24		X	4/20/2011	X	X X	5/9/2011	5/13/2011	49,145.70	
		Total	\$12,398.27 \$104,085.51		Λ	7/20/2011	A	Λ	3/9/2011	3/13/2011		
		Total	ΨΙΟΤ,ΟΟΟ.ΟΙ	•								
ALA	Alameda County Fair	Eqpt Replacement Fund	\$156,743.83	X	X	4/20/2011	X	X	5/6/2011	5/13/2011	144,988.04	
1	1 County I will	т Г	+						2, 0, 2 0 1 1		_ : .,, 00.0 1	

2010/2011 Live Racing and Satellite Wagering Facility Programs

	<u> </u>	1			Ī	<u> </u>	Ι					<u> </u>
						Tm:4:al				Einal Claim		Domit to
						Initial	CADE	D • 4	CARE	Final Claim		Remit to
E .					Fund Agmt	Claim	CARF	Project	CARF	Processed	ERF	CARF
Fair	7	_			Rec'd from	Processed	Board	Application	Admin Fee	(85% or	Allocation to	Date
ID	Fair Name	Program	Eligibility	Sent to Fair		(15%)	Approval	to CARF	Received	100%)	Fair	Received
		Capital Improvements at Live Racing Facilities	\$525,000.00		X	4/20/2011	X	X	5/6/2011	5/13/2011		
		Track Safety and Maintenance	\$200,000.00		X	N/A	X	N/A	5/24/2011	4/20/2011		
		Total	\$881,743.83									
			-									1
HUM	Humboldt County Fair	Eqpt Replacement Fund	\$9,513.82		X	4/20/2011	X	X	4/21/2011	5/13/2011	8,800.28	
		Special Circumstances	\$100,000.00		X	4/20/2011	X	X	4/21/2011	5/13/2011		
		Total	\$109,513.82	;								
L							_					
NOS	National Orange Show	Eqpt Replacement Fund	\$60,818.40		X	4/20/2011	X	X	5/11/2011	5/13/2011	56,257.02	
		Capital Improvements at Satellite Facilities	\$140,225.38		X	4/20/2011	X	X	5/11/2011	5/13/2011		
		Total	\$201,043.78									
RIV	Riverside County Fair	Eqpt Replacement Fund	\$13,052.36		X	5/13/2011	X	X	5/17/2011	6/3/2011	12,073.43	
		Capital Improvements at Satellite Facilities	\$30,094.06		X	5/13/2011	X	X	5/17/2011	6/3/2011		
		Total	\$43,146.42	,								
												
SMA	San Mateo County Fair	Eqpt Replacement Fund	\$164,812.61		X	5/13/2011	X	N/A	5/26/2011	6/3/2011	N/A	4
		Capital Improvements at Satellite Facilities	\$379,998.69		X	5/13/2011	X	N/A	5/26/2011	6/3/2011	N/A	
		Total	\$544,811.30									
SOL	Solano County Fair	Eqpt Replacement Fund	\$59,362.59		X	4/20/2011	X	X	5/4/2011	5/13/2011	54,910.40	
		Special Circumstances	\$200,000.00		X	4/20/2011	X	X	5/4/2011	5/13/2011		
		Total	\$259,362.59)								
001	g g 7.		000 1000			4/0=/00/5	**	T *	# 14 0 18 0 c 1	# Id 0 1001 1	= (000 11	
SON	Sonoma County Fair	Eqpt Replacement Fund	\$82,186.06		X	4/27/2011	X	X	5/10/2011	5/13/2011	76,022.11	
		Capital Improvements at Live Racing Facilities	\$525,000.00		X	4/27/2011	X	X	5/10/2011	5/13/2011		
		Track Safety and Maintenance	\$200,000.00		X	N/A	X	N/A	5/10/2011	4/27/2011		
		Total	\$807,186.06									
VDC	CA E	E and D and a consent Family	¢100 01 4 70	T 7	X 7	4/20/2011	*7	\ 77	E/10/0044	E/12/2011	100 746 10	
XPO	CA Expo and State Fair	Eqpt Replacement Fund	\$108,914.79		X	4/20/2011	X	X	5/10/2011	5/13/2011	100,746.19	
		Capital Improvements at Live Racing Facilities	\$525,000.00		X	4/20/2011	X	X	5/10/2011	5/13/2011		
		Track Safety and Maintenance	\$200,000.00		X	N/A	X	N/A	5/19/2011	4/20/2011		
		Change Fund	\$507,000.00		X	N/A	X	N/A		5/13/2011		
		Total	\$833,914.79	1								-
-		Com IT-4.1	<i>\$5</i> 050 000 02								\$772 E 40 24	
		Grand Total	\$5,850,000.02		<u> </u>						\$772,548.34	

10 YEAR ANALYSIS ON CARF MEMBER DUES

CARF MEMBER FAIRS TOTAL HANDLE

Handle Year	2000	2000	2000	2000	2000	2000	2004	2004	2007	2009	2009
Location	Actual 2001 Dues	Actual 2002 Dues	Actual 2003 Dues	Actual 2004 Dues	Actual 2005 Dues	Actual 2006 Dues	Actual 2007 Dues	Actual 2008 Dues	Actual 2009 Dues	Actual 2010 Dues	2011 Dues
Eureka	2,019	2,423	2,783	2,783	3,061	3,367	3,367	3,367	3,367	(842)	
Anderson	2,019	2,423	2,783	2,783	3,061	3,367	3,367	3,367	3,367	3,367	3,367
Tulare	2,019	2,423	2,783	2,783	3,061	3,367	3,367	3,367	3,367	3,367	3,367
Ferndale	2,019	2,423	2,783	2,783	3,061	3,367	3,367	3,367	3,367	3,367	3,367
Santa Maria	4,710	5,652	6,493	6,493	7,142	7,856	7,856	7,856	7,856	7,856	7,856
Santa Barbara	4,710	5,652	6,493	6,493	7,142	7,856	7,856	7,856	7,856	(1,964)	
Shalimar (Indio)	4,710	5,652	6,493	6,493	7,142	7,856	7,856	7,856	7,856	7,856	7,856
Monterey	4,710	5,652	6,493	6,493	7,142	7,856	7,856	7,856	7,856	7,856	7,856
Turlock	4,710	5,652	6,493	6,493	7,142	7,856	7,856	7,856	7,856	7,856	7,856
Bakersfield	4,710	5,652	6,493	6,493	7,142	7,856	7,856	7,856	7,856	7,856	7,856
Victorville	4,710	5,652	6,493	6,493	7,142	7,856	7,856	7,856	7,856	7,856	7,856
Lake Perris	10,093	12,112	13,912	13,912	15,303	16,834	16,834	16,834	16,834	16,834	16,834
Lancaster	4,710	5,652	6,493	6,493	7,142	7,856	7,856	7,856	7,856	16,834	16,834
Ventura	12,616	15,139	17,390	17,390	19,129	21,042	21,042	21,042	21,042	21,042	21,042
Vallejo	12,616	15,139	17,390	17,390	19,129	21,042	21,042	21,042	21,042	21,042	21,042
San Bernardino	12,616	15,139	17,390	17,390	19,129	21,042	21,042	21,042	21,042	21,042	21,042
Fresno	10,093	12,112	13,912	13,912	15,303	16,834	16,834	16,834	16,834	21,042	21,042
Stockton	12,616	15,139	17,390	17,390	19,129	21,042	21,042	21,042	21,042	21,042	21,042
Santa Rosa	12,616	15,139	17,390	17,390	19,129	21,042	21,042	21,042	21,042	21,042	21,042
Sacramento	15,140	18,168	20,869	20,869	22,956	4,209		25,252	25,252	25,252	25,252
Pleasanton	15,140	18,168	20,869	20,869	22,956	25,252	25,252	25,252	25,252	25,252	25,252
San Mateo	10,093	12,112	13,912	13,912	15,303	16,834	16,834	16,834	16,834	25,252	25,252
Del Mar	15,140	18,168	20,869	20,869	22,856						
Totals	184,535	221,444	254,365	254,365	279,700	261,486	257,280	282,532	282,532	290,107	292,913

DUES ANALYSIS FOR STRUCTURE

Jan 1, 2010-Dec 31, 2010 2010 CARF MEMBER FAIRS TOTAL HANDLE

2010 CARF MEM			-										\$290,000
		run takeout s	summary repor	t for each hos	it	2	010 handle	Actual	Actual	Actual	Actual		Dues as
	Off-Track	On-Track	Out-of-State	Off Track	ADW	Total	% of	2007	2008	2009	2010	2011	Handle
Location	S/W Handle	Handle	Handle	Handle	Handle	Handle	Total	Dues	Dues	Dues	Dues	Dues	Percentage
Anderson	1,656,026					1,656,026	0.379%	3,367	3,367	3,367	3,367	3,367	\$1,099.04
Tulare	3,074,610				_	3,074,610	0.704%	3,367	3,367	3,367	3,367	3,367	\$2,040.49
Shalimar (Indio)	4,487,825					4,487,825	1.027%	7,856	7,856		7,856	7,856	
Monterey	6,722,027					6,722,027	1.538%	7,856	7,856		7,856	7,856	
Turlock	7,214,446					7,214,446	1.651%	7,856	7,856	7,856	7,856	7,856	
Bakersfield	6,558,942					6,558,942	1.501%	7,856	7,856	7,856	7,856	7,856	
Victorville	5,473,667					5,473,667	1.253%	7,856	7,856	7,856	7,856	7,856	\$3,632.65
Ferndale	87,615	792,947	1,949,331	5,694,349	2,364,511	10,888,753	2.492%	3,367	3,367	3,367	3,367	3,367	\$7,226.42
Lake Perris	14,054,300					14,054,300	3.216%	16,834	16,834	16,834	16,834	16,834	\$9,327.26
Lancaster	14,660,143					14,660,143	3.355%	7,856	7,856	7,856	16,834	16,834	\$9,729.33
Vallejo	16,238,687					16,238,687	3.716%	21,042	21,042	21,042	21,042	21,042	
Ventura	25,470,222					25,470,222	5.829%	21,042	21,042	21,042	21,042	21,042	
San Bernardino	26,956,148					26,956,148	6.169%	21,042	21,042	21,042	21,042		\$17,889.69
Fresno	9,693,638	3,190,911	5,673,723	8,754,919	3,522,389	30,835,580	7.057%	16,834	16,834	16,834	21,042		\$20,464.31
Stockton	17,506,805	830,251	1,950,333	4,012,283	1,841,358	26,141,029	5.982%	21,042	21,042	21,042	21,042		\$17,348.73
Santa Rosa	10,701,934	4,007,624	10,971,548	16,101,870	6,005,314	47,788,290	10.936%	21,042	21,042	21,042	21,042		\$31,715.12
Sacramento	24,573,807	1,881,408	4,316,892	9,196,006	3,727,868	43,695,981	10.000%	0	25,252	25,252	25,252		\$28,999.23
Pleasanton	37,549,471	5,468,668	9,047,139	13,475,915	6,471,083	72,012,275	16.480%	25,252	25,252	25,252			<u>-</u>
San Mateo	73,042,525	0	0		0	73,042,525	16.716%	16,834	16,834		25,252		\$47,791.59
				· ·	v	. 5,0 15,525	10.71070	10,00	10,634	16,834	25,252	23,232	\$48,475.32
Totals	305,722,835	16,171,809	33,908,967	57,235,341	23,932,522	436,971,474	100%					···	290,000



Detailed Distribution Report database:db: gunboat Back_to_CHRIMS_Menu



New Search

Date Range: 01/01/2000 - 12/31/2000
Race Type: All Races
Hosts: All Hosts
Locations: All Locations
Tracks: All Tracks
Report By: Location Location Types: Fairs

			CHRB										1	Harness						To Out
Location	Handle	License S Fee	upport Fee	F&E	City Tax	Equine	Workers Comp	Location	Evenes	. D	Ob alas		Proxy	Loc					Breeders	of State
Anderson	3,710,817,50	42,590,44	0.00	3.503.68		•				Promotion				Fees	Track	Purses :	5B1072	Owners	Sires	Tracks
Bakersfield	12,255,373.00	124,096.48	0.00	7.862.25	12,145.08		0.00	73,605.19		,			0.00	0.00	188,738.90	188,591.05	0.00	2,641.85	19,263.75	0.00
Bay Meadows	9,092,555.40	64,105.32	0.00	44.701.22	40,210.46		0.00	243,699.42				64,408.63	0.00	0.00	642,523.76	641,040.51	0.00	6,577.67	60,286.33	0.00
Del Mar	1,121,768.10	6,770.84	0.00	0.00	,		0.00	25,593.71	302,851.47		0.00		0.00	0.00	588,017.51	615,240.69	0.00	6,714.99	43,478.65	0.00
Eureka	2,109,597.90	24,477.38	0.00	1.531.19	3,701.85 6,904.71	.,	0.00	22,435.35	67,306.08	-,	0.00	0.00	0.00	0.00	53,073.98	57,889.08	0.00	0.00	4,567.84	0.00
Femdale	984,238,30	4,452.69	0.00	8.232.54	3.248.02	2,110.24 984.30	0.00	41,846.88	68,957.37	-,	0.00	14,619.79	0.00	0.00	89,000.87	88,078.99	0.00	1,489.31	10,987.43	0.00
Fresno	18,878,264.80	181,382.05	0.00	-,			0.00	4,928.51	14,785.53		0.00	1,707.64	0.00	0.00	72,686.47	78,060.84	0.00	812.66	4,717.80	0.00
Fresno Club One	4,459,389.30	45,152.55	0.00	3.737.00	14,678.64		0.00	314,440.54	575,939.35		0.00	,	0.00		1,068,269.14		0.00 1	2,082.02	94,581.67	0.00
Imperial	63,557.80	1,310.37	0.00	0.00	2.48	63.56	0.00	88,960.66 1,083.82	177,310.51	,	0.00	24,037.44	0.00	0.00	229,542.78	229,171.77	0.00	2,450.93	22,072.95	0.00
Lake Perris	26,969,696.00	495,725.07	0.00		88,534.63		0.00	536,572.38	1,354.85		0.00	303.49	0.00	0.00	2,630.86	2,593.24	0.00	37.93	292.66	0.00
Lakeport	40,997.50	533.00	0.00	0.00	0.00	41.01	0.00	674,72	840,819.12 843.45	,		129,679.01	0.00		1,381,015.58			6,235.11	139,134.02	0.00
Lancaster	18,029,341.10	320.461.89	0.00		59,232.83		0.00	358,984.34	584,392.96		0.00	236.15	0.00	0.00	1,684.30	1,716.16	0.00	23.59	182.15	0.00
Merced	49,104.00	638.36	0.00	0.00	0.00	49.12	0.00	801.03	1,001.33		0.00	82,334.70	0.00	0.00	944,243.35	937,163.93			92,133.10	0.00
Monterey	15,635,565.70	161,201.13	0.00		51,305.04		0.00	310.940.57	596,815,83		0.00	280.37	0.00	0.00	2,080.88	2,089.38	0.00	28.02	216.29	0.00
Paso Robles	229,914.70	4,740.73	0.00	0.00	20.82	229.92	0.00	3,983.80	4,979.81	65,563.19 796.76		85,222.33	0.00	0.00	840,975.23	837,331.71			77,680.83	0.00
Pleasanton	70,284,177.20	748,274.63	0.00	106,258.55				1,252,445.01			0.00	1,115.45	0.00	0.00	10,065.92	9,926.89	0.00	139.43	1,075.58	0.00
Pomona	84,116,338.80	1,479,938.85		150,135.74				1,429,320.28				393,315.74	0.00		3.813,308.40				354,134.39	0.00
Sacramento	56,974,533.50	602,335.37		65,402.19				1,068,268.45				359,116.95	0.00		1,662,489.46				432,044.96	0.00
San Bernardino	51,708,817.70	943,243.35		38,445.30				1,028,910.93				320,603.08	0.00		2,970,242.57				286,237.81	0.00
San Jose	60,059,435.70	612,613.43		47,450.04				1,197,033.43				245,334.33	0.00		2,685,742.26				266,040.00	0.00
Santa Barbara	10,306,291.50	200,020.05	0.00		33,763.69		0.00	204,629.08				331,503.43	0.00		3,122,181.81				298,473.73	0.00
Santa Maria	11,379,353.90	222,912.76	0.00		37,392.24		0.00	226,618.36	323,911.04			53,567.75	0.00	0.00	534,651.37	527,824,24			54,067.11	0.00
Santa Rosa	29,129,845.40	305,128.36	0.00		95,696.39		0.00	453,988.05	916,513.09			59,090.27 141.019.45	0.00	0.00		573,332.09			59,885.40	0.00
Shalimar (Indio)	12,253,286.00	234,028.78	0.00		40,175.18		0.00	243,486,43	362,683.94				0.00	0.00 1	,				144,965.52	0.00
Sonora	50,770.60	660.02	0.00	0.00	0.00	50.76	0.00	853.72	1.067.21	170.74	0.00	61,206.68 298.81	0.00	0.00	632,212.28	624,204.31			63,773.79	0.00
Stockton	33,614,249.00	346,249.55	0.00	45,011.79 1	110,535.07	33,615.56	0.00	_				298.61	0.00	0.00	2,166.33	2,184.22	0.00	29.85	230.52	0.00
Surfside Race Place	99,487,567.90	1,928,879.76	0.00	42,808.89	325,210.97	99,488.70		1,970,974.89				11,340.09	0.00		,808,858.52				67,429.44	0.00
Tulare	5,363,493.70	59,621.16	0.00		17,567.86		0.00		186,360.27			34,797.82			,091,100.29				19,724.49	0.00
									.00,000.21	21,041.27	0.00	34,787.02	0.00	0.00	271,453.50	271,230.53	0.00	3.545.30	27,513,98	0.00

			CHRB										- 1	Harness					•	To Out
Location	Handle		Support	F&E	City Tax	Equine	Workers	Lagarian	F	6	a			Loc					Breeders	
Turlock	10.639,611.10	119.778.19	0.00	10.925.79		•		Location	•	Promotion (-	Stable		Fees	Track	Purses S	B1072	Owners	Sires 1	fracks
Vallejo				,	34,907.70			211,560.84	367,283.35	42,741.81	0.00	71,043.96	0.00	0.00	544,771.02	545,576.72	0.00	7,296.23	54,897.32	0.00
•	31,039,815.00	318,547.10			102,116.61	-	0.00	548,336.61	1,105,557.24	118, 6 02.41	0.00	162,498.89	0.00	0.00	1,699,596.80	1,718,117.98	0.00	18,749.45	154,504.03	0.00
Ventura	46,363,544.10	867,767.68	0.00	32,390.45	152,188.16	46,364.64	0.00	922,351.31	1,397,963.21	189,672.66	0.00	229,225.19	0.00	0.00	2,417,239.73	2,388,134.64	0.00	28,700.01	240,811.52	0.00
Victorville	14,341,574.20	255,320.95	0.00	9,591.06	47,135.72	14,342.94	0.00	285,670.65	466,887.13	59,746.52	0.00	65,370.65	0.00	0.00	732,989.78	725.800.27	0.00	8.191.48	73,244.51	0.00
Yuba City	44,477.60	578.23	0.00	0.00	0.00	44.50	0.00	702.94	878.72	140.56	0.00	246.04	0.00	0.00	1.830.18	1,837.34	0.00	24.58	189.77	0.00
(Total: 33 records)															.,	.,,,,,,,,,,,,,,,,,,,,,,,,,,,,,,,,,,,,,,	0.00	400	100.77	0.00
	740,787,364.00 1	10,723,536.52	0.00	846,648.58	2,430,496.60	740,814.54	0.00 1	3.808,276,39	24.034.419.68	2.903.601.21	0.00 3	3.780.694.76	0.00	0.00	39 349 482 35	39 411 481 10	0.00	454 061 21	2 769 920 24	0.00

Send to Excel



New Search

Date Range: 01/01/2004 - 12/31/2004
Race Type: All Races
Hosts: All Hosts
Locations: All Locations
Tracks: All Tracks
Report By: Location Location Types: Fairs

			CHRB										- 1	Harness						To Out
Location	11		Support		City		Workers					Van	Proxy	Loc					Breeders	of State
	Handle	Fee		F&E	Tax	Equine	Comp	Location	Expense	Promotion (Chrims	Stable	Fees	Fees	Track	Purses 9	B1072	Owners		Tracks
Anderson	3,280,003.50	37,467.35	0.00	2,504.04	10,661.07	3,280.75	4,391.58	64,611.90	107,729.37	12,867.64	0.00	30,033.58	0.00	0.00	164,886.73	164,715,10	0.00	2,278.26	16,815,55	0.00
Bakersfield	10,693,709.00	107,854.76	0.00	6,177.14	34,933.20	10,694.71	13,827.75	211,715.24	422,771.70	44,429.49	0.00	75,409.12	4,159.58	0.00	536,722.37	537,701.76	0.00	5,674.51	51,980.43	0.00
Bay Meadows	6,616,630.80	44,073.27	0.00	24,703.87	21,834.89	6,616.69	14,751.79	18,843.01	248,774.75	16,584.98	0.00	38,974.73	0.00	0.00	402,790,75	418,763.91	0.00	4,650.04	31,759.84	0.00
Del Mar	977,477.50	5,755.89	0.00	0.00	3,225.70	977.56	2,004.73	19,549.53	58,648.65	4,887.67	0.00	0.00	0.00	0.00	46.869.50	50,538.28	0.00	0.00	4.004.53	0.00
Eureka	2,208,215.10	25,277.82	0.00	1,669.42	7,206.37	2,209.12	2,531.75	43,673.30	73,689.01	8,705.05	0.00	20,453.36	0.43	0.00	104.058.47	103,579.41	0.00	1,547.91	11,381.39	0.00
Ferndale	958,149.90	4,297.91	0.00	7,763.68	3,161.92	958.14	2,373.30	5,181.38	15,544.14	1,036.58	0.00	2,432,20	0.00	0.00	69,800.08	74,892.62	0.00	797.28	4,597.94	0.00
Fresno	16,925,999.20	157,711.12	0.00	40,364.75	55,386.84	16,927.12	24,899.10	273,321.89	500,229.36	56,240.55	0.00	109.146.12	4.161.72	0.00	953,662,77	979,100.36	0.00	10,766.06	83.747.64	
Fresno Club One	4,096,945.00	41,220.17	0.00	2,478.34	13,418.38	4,098.23	4,775.46	81,321.39	159,611.36	17.059.86	0.00	29,304.83	2.124.55	0.00	206.842.25	207,104.55	0.00	2.206.76	20,059.88	0.00
Lake Perris	28,346,715.10	508,094.46	0.00	17,709.58	92,933.12	28,348.09	40,639.96	563,230.05	893,045.97	116.387.60	0.00	250,142,51	4,801.78	0.00	1.364.949.50	1,353,244,58	0.00	_,		0.00
Lancaster	21,242,411.15	372,168.76	0.00	12,550.37	69,639.62	21,243.41	29,775.31	422,057.91	693,269.03	87,822.42	0.00	180,283,44	3.662.34	0.00	, ,	1.046.895.41		,	144,756.84	0.00
Monterey	13,963,587.90	140,284.65	0.00	6,820.72	45,668.62	13,964.66	16,873.37	276,779.50	538,469.83	58,038.18	0.00	97,435.48	7,027.02	0.00	730,563,36	730,035,96			107,486.34	0.00
Pleasanton	67,774,434.20	713,527.63	0.00	81,589.99	222,259.73	67,775.55	94,152.47	1,231,040,80	2,362,592,19	260,139,63	0.00		20.533.86	0.00		,	0.00	7,352.13	67,955.43	0.00
Pomona	83,084,159.70	1,443,691.92	0.00	127,459.79	272,855.05	83,085.69	135,846.46	1,437,947.82	2,279,327.60	303.072.42	0.00		11,085,30		4,420,118.17	3,623,224.60	0.00	41,305.65	337,796.22	0.00
Sacramento	47,752,078.20	502,375.40	0.00	52,794.81	156,386.17	47,752.84	63,991.49	886,970.18		185,633.38	0.00		10.383.36		2,383,584.15		0.00	,	423,927.61	0.00
San Bernardino	48,160,516.60	855,728.62	0.00	28,315.89	157,765.61	48,161.59	67,681.37	956,154.62	1,543,673.07	197,964.59	0.00		11,401.96				0.00		238,006.62	0.00
San Jose	51,809,432.10	523,341.43	0.00	34,516.88	170,250.08	51,810.45	66.065.92	1.031.817.97	2.033.882.90	215,147.17	0.00		24,233.66		2,368,755.79			27,655.24	244,471.54	0.00
Santa Barbara	9,742,999.70	182,681.29	0.00	5,763.47	31,882.33	9,743.92	13,208.12	193,225.39	287,106.09	39.309.63	0.00	92,065.57	1,100.68		2,640,383.14			28,534.49	254,275.83	0.00
Santa Maria	9,237,572.60	174,335.22	0.00	5,558.53	30,192.09	9,238.32	12.949.56	182,981.66	268,712,76	37,207.31	0.00	87,321.56	619.65	0.00	482,461.03	476,951.65	0.00	6,105.77	50,387.07	0.00
Santa Rosa	26,557,914.00	273,972.36	0.00	57,712.12	86,976.64	26,559.09	40,310.96	412,596.55	860,112.77	90,789.52	0.00	171,392.37	7,869.93	0.00	459,517.25	454,225.75	0.00	5,787.05	47,770.60	0.00
Shalimar (Indio)	9,154,109.60	174,308.08	0.00	4,329.16	29,849.15	9,155.09	12,173,93	180,903.72	265,460,26	36,797.92	0.00	86,596.82	1,000.36	0.00	1,464,430.54	1,499,372,71	0.00	16,289.05	130,527.30	0.00
Stockton	32,828,494.10	333,566.02	0.00	38,595.24	107,767.37	32,829.48	43,644.70	· ·	1,200,589.65	128,591.95	0.00	229.311.85	12,613.76	0.00	445,120.33	440,033.99	0.00	5,737.71	47,288.12	0.00
Surfside Race Place	80,866,792.00 1	,531,935.04	0.00	23,565.15	263,221.73	80,867.52	90,545.51		2,337,830,37	324,559.02	0.00		13.559.59			1,726,157.41	0.00	18,781.07	161,309.59	0.00
Sycuan	336.00	1.44	0.00	0.00	1.11	0.34	0.00	6.72	20.16	1.68	0.00	0.00	0.00	0.00		3,784,287.74	0.00		417,505.38	0.00
Tulare	5,391,529.80	59,595.14	0.00	4,113.22	17,601.01	5,392.37	6,351.86	106.671.54	185.949.08	21,502.91	0.00	46,905,52	701.07		12.64	14.33	0.00	0.00	1.34	0.00
Turlock	9,927,459.60	113,578.79	0.00	7,646.97	32,483.06	9,928.50	11,448,77	196,865.92	326,459,15	39,152.92	0.00	90,426.57		0.00	261,454.31	261,315.04	0.00	3,532.06	27,402.96	0.00
Vallejo	29,180,564.90	293,207.48	0.00	33,479.62	95,839.65	29,181.96	39,777,55	524.655.58	1,077,728.20	113,534.16	0.00		117.64	0.00	501,276.51	500,851.26	0.00	6,857.39	51,048.51	0.00
Ventura	40,936,250.80	749,990.92	0.00	22,595.18			54,651.84	812,348.81	1,246,872,16	166,910.53		197,453.45	12 330.37	0.00	1,553,925.42	1,569,457.72	0.00	16,390.72	142,867.90	0.00
Victorville	15,072,280.50	263,540.27	0.00	8,895.74			20,090.34	299,781.10	494,827.95		0.00	371,730.80	4 744.52			2,021,289.29	0.00	24,617.99	210,250.11	0.00
(Total: 28 records)						-,-,-,-,00	,,,,,,,,	_00,701.10	734,041.90	62,301.61	0.00	127,076.59	4 929.89	0.00	732,900.53	727,820.72	0.00	8,426.17	76,082.03	0.00
	676,786,768.55 9	,633,583.21	0.00	659,673.67	2,216,902.10 (76,811.79 9	29,734.95 1	2.641.342.30	22,190,325.23 2	646 676 37	0.00 =	424 750 25 -	C2 4C2 0C							
Send to Excel								-14 111042100 2		,040,010,31	v.00 8	5,431,752.35 1	63,763.02	0.00 3	4,526,831.76 3	4,629,090.15	0.00 4	104,568.62 3	,405,464.54	0.00



0.00

0.00 32,350,578.90 32,544,681.88

7.308.64

0.00 372,403.16 3,417,910.79

72,820,10

0.00

0.00

Back to CHRIMS Menu



New Search

Date Range: 01/01/2007 - 12/31/2007

Race Type: All Races Hosts: All Hosts Locations: All Locations Tracks: All Tracks Report By: Location Location Types: Fairs

Harness To Out **CHRB** License Support City Workers Var Proxy Loc Breeders State Location Handle Fee F&E Tax Equine Comp Location Expense **Promotion Chrims** Stable Fees Fees Track Purses SB1072 Owners Sires Tracks Anderson 2,779,450.50 31,996.04 0.00 1.748.27 9.018.78 2,779.90 5,547,11 54,659.24 87,645.70 10.946.84 0.00 31,262.26 0.00 0.00 139,010.58 138,384.06 0.00 1,922.93 14,385.13 0.00 Bakersfield 10,213,510,00 102,929,47 0.00 4,610.79 33,413.46 10,214.71 21,453.37 202,505.02 388,142.77 42,740.95 0.00 90,694.75 0.00 0.00 515,006.29 518,432.94 0.00 5,572.34 55.028.59 0.00 **Bay Meadows** 5,546,695.70 35.251.16 0.00 18,312.33 18,304.14 5,546.71 11,669.27 18,008.09 222.927.87 14.861.89 0.00 42,727.90 0.00 0.00 326,123.82 337,356.84 0.00 3.939.45 26,624.12 0.00 Del Mar 1,023,257.70 5,115.21 0.00 0.00 3,376.74 1,023.28 2,269,19 20,465.19 61,395.48 5,116.49 0.00 0.00 0.00 0.00 51.483.81 54.444.94 0.00 0.00 5,726.16 0.00 Eureka 1,928,327.00 22,952.62 0.00 775.69 6.267.25 1.928.57 3,669.94 37,984.14 55,623.40 7,600.21 0.00 21.802.3€ 0.00 0.00 95,260.88 94,652.15 0.00 1,336.50 10.082.75 0.00 Ferndale 976,846.90 4.184.25 0.00 8,311.18 3,223.58 976.88 2,413.57 3,826.85 11,480,50 765.74 0.00 2.196.39 0.00 0.00 73,397,48 79,219.36 0.00 777.18 4,688.09 0.00 Fresno 13,889,683.80 124,482.70 0.00 37,388.46 45,390.04 13,890.45 29,547.14 211,706,47 373,703.42 43,752.82 0.00 105,512.04 0.00 0.00 794,195.69 819,067.97 0.00 9,175.07 71,892.65 0.00 Fresno Club One 5,156,684.90 53,334.02 0.00 2,546.51 16,933.11 5.157.45 10,760,47 102,625.08 191,982.38 21,492.61 0.00 47,896.05 0.00 0.00 259,153.87 260,317.97 0.00 2.940.22 27.748.44 0.00 Hollywood Park 3.202.00 20.82 0.00 0.00 10.57 3.20 0.00 32.02 80.05 12.81 0.00 33.94 0.00 0.00 218.72 211.69 0.00 2.24 17.29 0.00 Lake Perris 24,017,783.10 420,185,41 0.00 11,927.41 78,663.76 24,018.50 54,196.70 476,749.76 766,428,45 99,386.55 0.00 209,686.66 0.00 0.00 1,166,985,09 1,164,515.89 0.00 13,892.55 130.028.23 0.00 Lancaste 21,486,983.90 369,672.78 0.00 9.747.89 70.453.95 21,487,88 46,971.72 426,993.97 695,058.88 89.346.66 0.00 184,323,49 0.00 1,057,553.57 0.001,056,830.10 0.00 12,206.32 117,256.99 0.00 Monterey 13,643,139.80 141,654,99 0.00 5.917.22 44.665.40 13,644.15 24,375.59 270,698,49 515,869.93 56,522,38 0.00 128,263,71 0.00 0.00 653,441.60 655,700.78 0.00 7,876.04 72,767.58 0.00 Pleasanton 60,573,380,90 630.883.15 0.00 64,905,26 198,479.28 60.573.86 123,014.93 1,090,767.29 2,097,580.64 234,932.13 0.00 547,636.60 0.00 0.00 3,110,552.68 3,151,773.61 0.00 36,298.36 320,553.48 0.00 Pomona 79,040,023.80 1,336,869.37 0.00 114,510.05 259,557.50 79,040.67 182 341 01 1,371,711.80 2,167,679.18 289,661,76 0.00 633,328,64 0.00 0.00 4,202,495.36 4,254,175.53 0.00 48.353.72 424,461.43 0.00 Sacramento 49,288,686.80 463,795,39 0.00 24,471.75 49,289.75 161.438.30 111,387.66 800,774.76 1,482,201.87 166,213,63 0.00 390,775.07 0.00 0.00 2,838,022.43 2,860,664.93 0.00 24,082.64 308,062.30 0.00 San Bernardino 42.981.348.50 741,714.19 0.00 20,862.23 140,920.61 42,982.14 98,264,82 854,062.60 1,381,867.70 372,720.34 178,316.66 0.00 0.00 0.00 2,120,910.94 2,117,245.48 0.00 24,695.02 233,218,72 0.00 San Jose 50,528,525.20 504,999.73 0.00 25.576.04 165,926.92 50.529.48 98,314.05 1.005,617.46 1,918,466,83 211,941.85 0.00 453,834.15 0.00 0.00 2,526,126.02 2,544,753.62 0.00 27,929.18 272,233,21 0.00 Santa Barbara 9,860,013.50 182,366.63 0.00 4.935.29 32,266.26 9,860,74 195,551.89 21,148.28 287,163.61 39,934,48 0.00 94,850.02 0.00 0.00 477.943.45 473,869.18 0.00 6,276.67 53,640.05 0.00 Santa Maria 7,645,181.80 141,151.86 0.00 4,151.63 24,982.87 7,645.74 15,768.86 151,409.59 225,977.31 31,066.17 0.00 71,871.81 0.00 0.00 365,779.15 363,154.16 0.00 4.759.81 41,206,43 0.00 Santa Rosa 23,678,524,70 245,980.09 0.00 52,893.09 77,465.70 23.679.39 50.365.00 351,197.81 712,615.88 79,101.65 0.00 186,735.03 0.00 0.00 1,309,333.24 1.345,347,86 0.00 14.780.90 123,022.21 0.00 Shalimar (Indio) 10,098,170.00 192,118.22 0.00 4.356.61 32.923.62 10.098.97 25,548.02 199,537,37 283,785.13 40.580.69 0.00 98,573 24 0.00 0.00 507,815.28 503.337.51 0.00 6.523.69 53,695.74 0.00 Stockton 29,295,842.10 296,531.11 0.00 29.579.69 96.082.82 29,296.66 60.824.74 540,572.90 1,047,416.83 116,205,80 0.00 251,533.34 0.00 0.00 1,526.016.77 1,546,984.25 0.00 16,671.55 156,445,12 0.00 Surfside Race Place 77,766,376.70 1,454,377.14 0.00 22,714.04 253,375.55 77,766.96 176,430,59 1.535,607.65 2,264,799.78 314,105.15 0.00 739,417.54 0.00 0.00 3,713,636.25 3,683,444.92 0.00 48.924.60 415,821.46 Tulare 4,536,041.90 0.00 49,975.73 0.00 3,213.97 14,806.44 4,536.91 8,431.65 89,733.95 154,132,67 18,196,90 0.00 48,723,60 0.00 0.00 214,621.35 214.147.71 0.00 3.000.34 Turlock 23,712.87 0.00 10,139,943.20 114,676.62 0.00 6,205.34 33.177.94 10,140.38 18,545.06 201,078.06 328,176,99 40 481 73 0.00 112,566.57 0.00 0.00 506 711 44 504,785.12 6,941.49 0.00 52,935.71 0.00 Valleio 23,322,734.90 232,498.37 0.00 17,961.75 76,544.42 23,323.49 50,195.66 444,464,14 870,508.92 95,258.13 0.00 201,207.68 0.00 0.00 1,219,142.66 1,231,328.02 0.00 12,914.35 123,441.59 Ventura 38,437,440.40 0.00 681.074.69 0.00 19,344.15 125,775.48 38,438.57 86.235.54 762,275.04 1,175,326.00 157,352.59 0.00 351,816.00 0.00 0.00 1,920,520.85 1,910,366.28 0.00 23,301.36 Victorville 206,394.35 13,375,630.90 0.00 222,658.12 0.00 6,543.77 43.884.20 13,376.36 265,964.96 29,859.32 450,246.21 56,084.32 0.00 110,151.99 659,119.63 0.00 0.00 660,169.01

0.00 5,530,141.17 0.00

0.00 523,510.41 2,067,328.69 631,251.75 1,369,549.26 11,686,581.59 20,218,284.38 2,461,979.59

Send to Excel

(Total: 28 records)

631,233,430.60 8,803,449,88



Detailed Distribution Report database:db: gunboat Back to CHRIMS Menu

INFORMATION MANAGEMENT STETEMS New Search

Date Range: 01/01/2009 - 12/31/2009
Race Type: All Races
Hosts: All Hosts
Locations: All Locations
Tracks: All Tracks
Report By: Location Location Types: Fairs

			CHRB																	To Out
Location	Handle	License Fee	Support Fee	F&E	City Tax	Equine	Workers Comp	Location	Expense	Promotion (Chrims	Van Stable		Harness Loc Fees	Track	Purses S	B1072	Owners	Breeders	of State Tracks
Anderson	2,128,018.80	14,819.59	4,232.78	1,968.92	6,931.37	2,128.56	3,649,44	42,007.39	76,934.17	8,420.82	0.00	24,960,71	0.00	0.00	102,435.95	101,931.96	0.00			
Bakersfield	8,360,728.90	53,076.03	13,955.89	5,716.04	27,333.20	8,361.30	16,891,48	165,654.96	341.094.21	34,870.90	0.00	77.002.48	1,715.28	0.00	413,815.61	416,967,87		1,476.97	11,062.04	0.00
Del Mar	626,835.40	0.00	1,362.13	105.46	2,068.58	626.80	1,530,12	12,536.76		3,134.29	0.00	0.00	0.00	0.00	30,554.20	33,384.19	0.00	4,530.17	44,694.02	0.00
Eureka	1,453,789.20	14,008.68	1,497.56	1,151.02	4,744.71	1,454.00	2.096.67	28,754,88	51,939.66	5.751.73	0.00	17.243.54	0.00	0.00	64,009.63	64,035,99		0.00	2,973.42	0.00
Ferndale	939,035.20	0.00	3,653.88	8,259.64	3,098.83	939.02	2,218.54	3.497.62	10.583.27	706.39	0.00	2,107.62	0.00	0.00	70,360,67	75,800.57	0.00	1,017.49	7,537.81	0.00
Fresno	11,033,844.80	51,940.93	27,130.53	35,166.22	36,129.15	11,034.40	22,699.33	154,166,44	330,980.48	33,657.52	0.00	83,450.66	1.271.28	0.00	629,487.61	650,712,40		719.88	4,646.02	0.00
Fresno Club One	3,480,570.30	20,252.87	6,865.10	2,930.46	11,404.94	3,481.12	6,950.36	69.119.30	138,264.25	14,375.11	0.00	34.034.14	970.60	0.00	173,068.39	174,203,74	0.00	7,155.47	57,038.32	0.00
Lake Perris	15,777,119.80	155,598.87	52,521.37	13,014.28	51,811.01	15,777.55	35,367,60	314,006,20	497,893.46	65,184,22	0.00		1,916,21	0.00	785,928.45	784,672.95	0.00	2,002,31	18,115.59	0.00
Lancaster	15,981,792.80	151,485.79	51,516.30	12,905.67	52,502.43	15,982.37	33,676,58	318,197,70	521.031.11	66,481,21	0.00	,	3.188.79	0.00	817,492,31	-	0.00	9,231.23	86,347.96	0.00
Monterey	8,009,204.00	51,733.87	13,266.61	4,717.74	26,183.02	8,009.78	14,410,20	158,684,88	319,968,11	33,291.76	0.00	74,566.87		0.00	406.261.97	818,070.98	0.00	8,994.13	88,338.58	0.00
Pleasanton	47,287,309.50	256,194.47	103,630.70	75,988.70	155,237.88	47,287.65	89,368,22	828,446,54		177.848.14	0.00			0.00	-	409,105.03	0.00	4,409.77	41,558.95	0.00
Pomona	62,076,941.00	500,602.33	236,923.24	106,719.41	204,169.59	62,077.24	137,798.35	1.099.892.68	1,752,928.02	231,992.68	0.00	599,423.30				2,464,206.59		,	247,286.56	0.00
Sacramento	31,219,297.00	182,724.21	63,365.94	39,174.98	102,224.67		61,669.46	569,442,32	1,199,423.02	122,473,38	0.00	297,717.74		0.00	3,376,957.55			37,591.58	339,076.26	0.00
San Bernardino	30,869,233.20	299,811.08	100,547.94	26,157.11		30,869.82	70,294,42	614,688.94	984,582.49	127,745.21	0.00				1,470,792.42	,	0.00	18,781.48	157,646.11	0.00
San Jose	37,246,209.70	224,164.41	66,653.68	29,191.89	-	37,246.81	72,644.00	741,739.85		155.418.98	0.00		4,542.19	0.00	1,568,123.92			17,918.53	168,751.81	0.00
San Mateo County	83,652,961.10	510,473.61	162,240,89	74,190.39		83,653.77	159,689,73	1.666,739.53	3,352,677.51	344,522.91	0.00	350,372.00		0.00	1,863,251.58			20,710.03	196,694.04	0.00
Santa Barbara	5,219,010.70	59,539.93	17,755,51	5,012.14	17.049.26	5,219.39	10,682.57	103,327.79	141,630,40	20,787,31		847,847.55 2			4,115,403.16			50,125.77	444,695.20	0.00
Santa Maria	5,294,804.70	58,734.07	19,749.92	5,079,71	17,328,41	5,295.47	11,051,50	105,020,41	138,753.40		0.00	63,047.06	0.00	0.00	263,548.32	260,414.08	0.00	3,532.66	28,413.80	0.00
Santa Rosa	15,821,447.10	78,511.66	37.998.33	39,969.86	*	15.822.29	31,198.76	241,999,43	513,069.61	21,017.25	0.00	65,360.25	104.60	0.00	266,354.20	262,800.30	0.00	3,662.25	28,969.46	0.00
Shalimar (Indio)	6,624,910.10	80,817,77	19.782.50	5.012.92	21,671.35	6,625.33	15.410.83	131,340.29	183,665.09	52,782.25 26,588.10	0.00		2,675.68	0.00	860,003.22	883,286.29	0.00	9,939.56	82,821.11	0.00
Stockton	21,782,646.40	133,747.45	38,325.12	29,043.45	71,519.78	-	43,563.71	403,159,72	854,199,39	86,026,53	0.00	78,043.04	43.82	0.00	340,473.18	337,066.02	0.00	4,372.61	35,964.86	0.00
Surfside Race Place	56,505,784.20	691,719.98		32,108,23		56,506.38	119,373.26	1,121,707.04	1,644,312,42	228.722.48	0.00		4,639.49	0.00	1,108,882.07	1,123,092.38		12,620.08	114,788.39	0.00
Tulare	3,384,271.10	23,225.92	6,796.29	3.320.25	11,057.67	3.384.64	5,568.87	67.015.04	123,661.28	13.451.55	0.00	-	9,131.22		2,663,346.92		0.00	35,740.90	305,526.04	0.00
Turlock	8,312,837.50	54,271.43	17,480.51	8,396,59	27,208.64	8,313.13	13,786.50	164.899.91	309,762.95	33,133.19	0.00	39,526.32	108.04	0.00	154,703.75	154,030.42	0.00	2,323.51	17,667.20	0.00
Vallejo	18,639,676.10	102,349.99	36,364.47	21,620.69		18,640.37	37.562.85	353.043.41	759,762.13		0.00	96,762.92	323.74	0.00	404,240.96	402,507.22	0.00	5,726.65	43,398.08	0.00
Ventura	27,944,715.30	269,733.29		23,057,35		27,945.47	57,049.62	556,256.68	842,823.90	75,217.52	0.00		6,447.26	0.00	958,864.30	969,725.15	0.00	10,445.20	97,116.62	0.00
Victorville	9,094,338.30	79,835.94	29,217.88	7.533.44	29.883.07	9,094.90	20,302.63	181,111,35	308,621,94	114,398.60	0.00		3,359.19	0.00	1,432,078.44	1,425,078.52	0.00	17,107.95	153,092.93	0.00
(Total: 27 records)						0,004.00	20,002.00	101,111,35	300,021.94	38,076.82	0.00	87,348.10	2,898.54	0.00	465,310.66	467,112.16	0.00	4,895.66	49,467.01	0.00
ज्ञ े	538,767,332.20 4	1,119,374.17 1	,380,802.60	617,512.56 1	,768,226.83 5	38,780.21 1	,096,505.60 1	0.216,457.06	18,717,504.33	2,136,076.85	0.00 5	6,367,849.93 <u>9</u>	8,766.10 ·	180,143.97 2	7,233,033.26	27,406,029.67	0.00 3	124,090.34 2	873,688,19	0.00





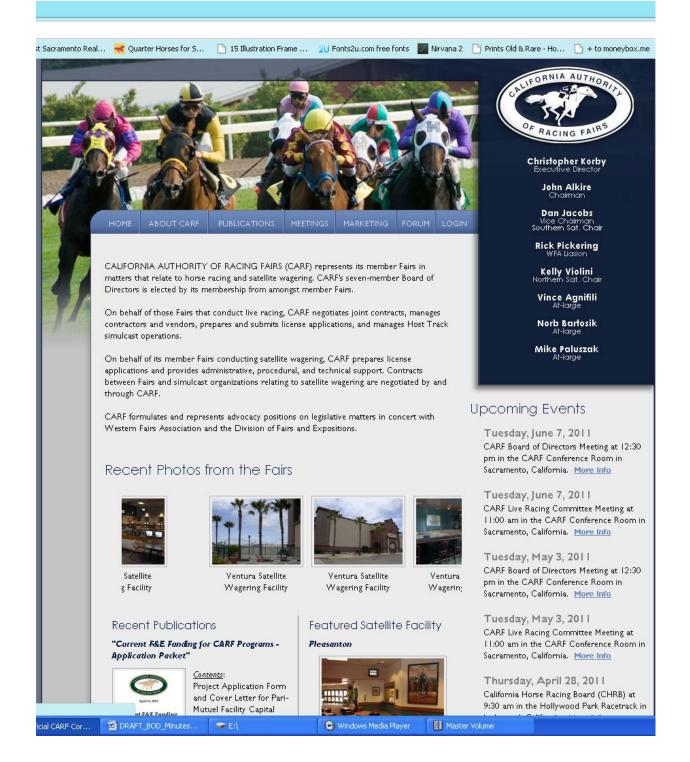
New Search

Date Range: 01/01/2010 - 12/31/2010
Race Type: All Races
Hosts: All Hosts
Locations
Tracks: All Locations
Tracks: All Tracks
Report By: Location Location Types: Fairs

			CHRB																	To Out
Location	Handle	License Fee	Support Fee	F&E	City Tax	Equine	Workers Comp	Location	Evacaca	Dramatian i	Phalasa.	Van		Harness				_	Breeders	State
Anderson						•			•	Promotion (unrims	Stable	rees	Loc Fees	Track	Purses S	B1072	Owners	Sires	Tracks
Angerson Bakersfield	1,656,026.40	0.00	9,014.61	1,542.92	5,332.69	1,656.48	2,888.82	32,374.66	53,817.20	6,471.49	0.00	19,296.81	0.49	0.00	82,747.04	82,507.91	0.00	1,136.23	8,822.89	0.00
	6,558,941.70	0.00	31,402.30	5,434.36	21,326.15	6,559.49	12,303.13	133,475.87	252,170.35	26,502.75	0.00	61,132.05	9,523.05	0.00	335,449.23	337,066.07	0.00	3,595.28	35,069.00	0.00
Commerce Casino	9,294.90	0.00	79.19	6.13	30.67	9.29	0.00	185.89	232.38	37.17	0.00	116.18	0.00	0.00	511.30	504.82	0.00	6.51	53.22	0.00
Del Mar	575,706.00	0.00	1,546.53	117.25	1,899.88	575.74	1,167.36	14,372.87	32,982.65	2,488.65	0.00	0.00	5,068.59	0.00	27,782.04	29,848.36	0.00	0.00	2,453.17	0.00
Femdale -	880,561.80	0.00	4,117.62	7,350.37	2,905.90	880.61	2,085.88	2,167.60	11,900.29	793.59	0.00	2,372.77	5.50	0.00	65,084.93	69,926.00	0.00	672.32	4.346.40	0.00
Fresno	9,451,972.40	0.00	46,169.25		30,854.89	9,452.51	18,688.68	129,785.00	263,057.33	27,113.30	0.00	66,786.23	6,736.48	0.00	561,264.09	581,538.06	0.00	6,146,68	48,960,84	0.00
Fresno Club One	3,432,576.00	0.00	16,815.98	2,888.98	11,226.17	3,433.24	6,642.75	69,957.20	127,778.68	13,911.61	0.00	34,341.48	3,377.20	0.00	180,883.81	181,125,91	0.00	2.022.81	18,278.59	0.00
Lake Perris	14,054,300.10	0.00	110,788.67	15,259.05	45,903.24	14,054.99	29,156.12	285,815.11	435,648.03	56,855.20	0.00	146,444.88	13,059.93	0.00	701,205.22	698,856.05	0.00	8.212.15	78.196.85	0.00
Lancaster	14,660,143.20	0.00	113,505.22	15,787.37	47,919.70	14,660.69	29,640.40	300,195.40	473,455.22	59,468.60	0.00	146,152.27	18,925.20	0.00	777,101.01	776,620.03	0.00	8,197,11	81,400.17	0.00
Monterey	6,722,027.00	0.00	31,975.80	4,997.08	21,871.52	6,722.69	11,250.69	137,434.07	260,033.08	27,059.53	0.00	61,181.88	13,601.74	0.00	351,500.49	353,020,09	0.00	3,640.01	35,300.74	0.00
Pleasanton	43,018,138.80	0.00	211,939.96		140,754.74	43,018.89	74,989.61	773,171.41	1,489,256.57	158,647.71	0.00	403,285.94	65,251,77	0.00	2,258,942,63	2,289,820.38	0.00	26.184.14	226,853.39	0.00
Pomona	60,983,940.00	0.00	471,059.50	112,287.95	199,701.36	60,984.39	125,846.36	1,105,820.17	1,712,565.06	222,162.54	0.00	582,478.04	94,640.09	0.00	3,380,244.36			36,452,17	333,736,31	0.00
Sacramento	26,372,280.80	0.00	131,898.80	30,745.66	86,031.91	26,372.85	47,819.88	508,899.95	944,416.91	101,836.69	0.00	257,011.49	28,238.75	154,196.45	1,288,692.39			15,956.10	135,263.52	0.00
San Bernardino	26,956,147.60	0.00	211,515.57	29,418.77	88,092.59	26,956.86	58,119.13	550,277.39	848,988.73	109,353.33	0.00	277,830.89	25,797.99	0.00	1,424,670.60	, ,		15,584.06	149,006.55	0.00
San Jose	34,915,775.50	0.00	167,085.93	28,728.37	114,485.58	34,916.29	62,100.83	716,276.55	1,345,271.99	140,149.98	0.00	327,376.05	85,227.54	0.00		1,798,511.05		19.324.31	184,294.00	0.00
San Mateo County	72,931,077.80	0.00	360,053.67	65,810.13	239,159.87	72,931.66	132,371.61	1,483,813.61	2,754,268.77	291,885.82	0.00	728,923.35	136,249,43	0.00				43,026.05	389,714.02	0.00
Santa Maria	4,296,919.80	0.00	37,973.99	5,302.50	13,944.73	4,297.46	8,303.31	84,839.94	113,497.44	16,929.27	0.00	51,916.26	603.27	0.00	224,675,10	222,017.17	0.00	2,910.57	23.938.81	0.00
Santa Rosa	14,709,557.60	0.00	72,020.33	40,117.89	47,941.94	14,709.81	27,500.25	220,490.10	451,382.58	46,785.36	0.00	115,553.07	17,681,74	0.00	829.856.46	853,455.92	0.00	9,008.00	76,641.76	0.00
Shalimar (Indio)	4,487,824.60	0.00	39,950.27	5,095.09	14,491.06	4,488.16	10,456.89	87,988.87	115,575.71	17,587.36	0.00	54,405,08	204.39	0.00	241,353.36	238,442.83	0.00	3.049.66	24.980.37	0.00
Stockton	18,337,055.80	0.00	87,559.52	21,251.45	60,024.77	18,337.77	33,540.66	359,115.42	686,739.59	71,389.13	0.00	167,363.47		0.00	956,197,69	965,314.31	0.00	10.348.16	96,867,45	
Surfside Race Place	48,566,108.80	0.00	396,398.73	47,156.03	157,428.30	48,566.54	93,974.48	969,371.88	1,396,079.21	191,396.79	0.00	538.527.19	55.118.61	0.00	2,409,525.53	2,390,463.35		30,181.88		0.00
Tulare	3,074,610.20	0.00	16,428.13	3,126.19	9,996.03	3,074.78	5,171.24	60,845.62	103,940.79	12,133.50	0.00	35,730.32	467.34	0.00	153.096.22	152,306.42	0.00	-	266,907.82	0.00
Turlock	7,214,445.80	0.00	38,516.51	7,192.33	23,541.55	7,214.76	11,465.91	143,543.79	245,408.46	28,621,95	0.00	83,458,69	1.076.98	0.00	370,253.93	368,832.02		2,103.51	16,447.41	0.00
Vallejo	16,238,686.70	0.00	77,797.77	14,423.33	53,206.69	16,239.47	30,687.86	332,174.17	627,814,22	64,856.86	0.00	152,722,12	46,050.84	0.00	846,085.58	849,635.09	0.00	4,931.64	38,831.70	0.00
Ventura	25,470,221.60	0.00	207,081.91	27,405.72	83,066.23	25,470.90	48,838.95	512,480.37	754,700,22	102,180.12	0.00		18,579,66	0.00	1,353,155,44	1.344.995.62	0.00	9,033.79	84,838.73	0.00
Victorville	5,473,666.60	0.00	41,301.03	4,764.39	17,893.80	5,474.25	11,214.14	112,333.01	174,690,47	22,029.48	0.00			0.00			0.00	15,620.32	141,191.62	0.00
(Total: 26 records)									•	• • •	2.00	02,000.70	-2,000	0.00	289,124.81	289,471.27	0.00	2,942.94	29,770.46	0.00
	471,048,007.50	0.00 2	2,933,996.79	595,762.88 1	,539,031.96 4	71,060.57	396,224.94	9,127,205.92	15,675,671.93 1	,818,647.78	0.00 4	1.645.578.69	895.829.28	154 196 45 1	4,639,268.84	24 761 274 04	0.00	100 000 40 0		
Send to Excel												.,_ ,0,0,0,0,0		10-11100-10-1	. P0.007,400.09	·~,101,3/4.34	0.00 2	80,286.40 2	,532,165.79	0.00

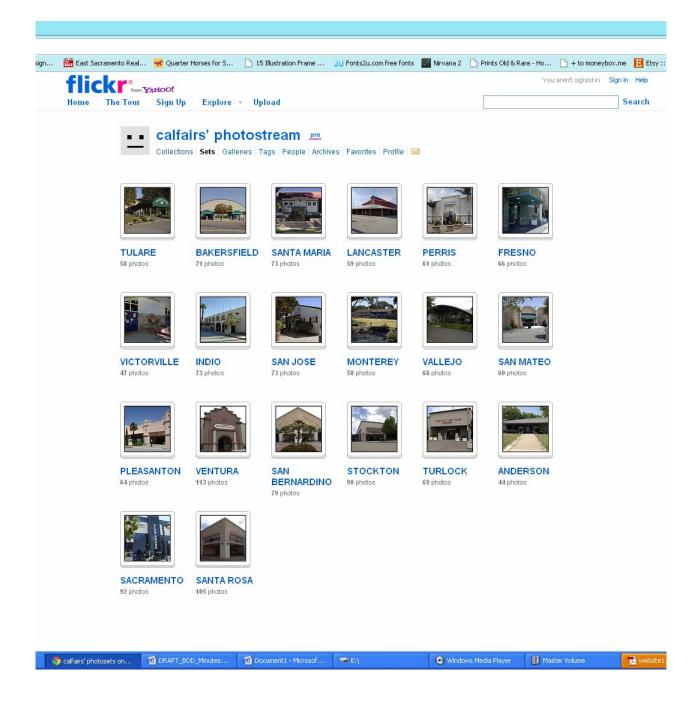
Anderson 49,396.43 0.00 110.56 49,506.99 (\$3,367) \$46,139.99 Bakerfield 15,902.93 0.00 35.59 15,938.53 (\$7,856) \$8,082.53 Pol Mar 0.00 0.00 0.00 0.00 Gureka 47,586.23 (47,692.74) 106.51 0.00 \$0.00 Fresno 45,888.50 0.00 102.71 45,991.21 (\$21,042) \$24,949.21 Indio 138,217.67 (270.00) 309.37 138,257.03 (\$7,856) \$130,401.03 Lancaster 118,403.60 (850.00) 265.02 117,818.61 (\$16,834) \$100,984.61 Lake Perris 229,069.37 (1,130.00) 512.71 228,452.08 (\$16,834) \$211,618.08 Monterey 36,350.09 35,000.00 (18,728.16) 81.36 52,703.29 (\$7,856) \$44,847.29 Pleasanton 223,659.30 0.00 500.61 224,159.91 (\$25,252) \$198,907.91 San Bernardino 199,350.36 4,026.50 (146,166.22) 446.20 57,656.84 (\$21,042) \$36,614.84 Santa Barbara 0.00 0.00 0.00 Santa Maria 114,963.26 0.00 257.32 115,220.58 Santa Moria 114,963.26 0.00 343.88 153,982.78 (\$21,042) \$36,614.84 Santa Rosa 153,638.89 0.00 343.88 153,982.78 (\$21,042) \$132,940.78 Stockton 0.00 0.00 0.00 0.00 Fullare 50,610.34 0.00 113.28 50,723.62 (\$3,367) \$47,356.62 Furlock 104,379.03 (\$27,50.21) 233.63 51,862.45 (\$7,856) \$44,006.45 Fullare 280,220.04 (680.00) 627.20 280,167.24 (\$21,042) \$259,125.24	California Authority	0						
Balance @ Current Interest Balance @ 2012 CARF Fair's ERF Balance	Equipment Replacem	ent Fund						
Numberson 49,396.43 0.00 110.56 49,506.99 (\$3,367) \$46,139.99	05/31/11							
Numberson 49,396.43 0.00 110.56 49,506.99 (\$3,367) \$46,139.99								
Numberson 49,396.43 0.00 110.56 49,506.99 (\$3,367) \$46,139.99								
Numberson 49,396.43 0.00 110.56 49,506.99 (\$3,367) \$46,139.99								
Anderson 49,396.43 0.00 110.56 49,506.99 (\$3,367) \$46,139.99 Bakersfield 15,902.93 0.00 35.59 15,938.53 (\$7,856) \$8,082.53 Pol Mar 0.00 0.00 0.00 0.00 0.00 Gureka 47,586.23 (47,692.74) 106.51 0.00 \$0.00 Fresno 45,888.50 0.00 102.71 45,991.21 (\$21,042) \$24,949.21 Indio 138,217.67 (270.00) 309.37 138,257.03 (\$7,856) \$130,401.03 Lancaster 118,403.60 (850.00) 265.02 117,818.61 (\$16,834) \$100,984.61 Lake Perris 229,069.37 (1,130.00) 512.71 228,452.08 (\$16,834) \$211,618.08 Monterey 36,350.09 35,000.00 (18,728.16) 81.36 52,703.29 (\$7,856) \$44,847.29 Pleasanton 223,659.30 0.00 500.61 224,159.91 (\$25,252) \$198,907.91 San Bernardino 199,350.36 4,026.50 (146,166.22) 446.20 57,656.84 (\$21,042) \$36,614.84 Santa Barbara 0.00 0.00 0.00 0.00 Santa Maria 114,963.26 0.00 257.32 115,220.58 Santa Moria 114,963.26 0.00 343.88 153,982.78 (\$21,042) \$36,614.84 Santa Rosa 153,638.89 0.00 343.88 153,982.78 (\$21,042) \$132,940.78 Santa Rosa 153,638.89 0.00 343.88 153,982.78 (\$21,042) \$132,940.78 Santa Rosa 153,638.89 0.00 131.28 50,723.62 (\$3,367) \$47,356.62 Furlock 104,379.03 (\$25,752.1) 233.63 51,862.45 (\$7,856) \$44,006.45 Furlock 104,379.03 (\$25,752.1) 233.63 51,862.45 (\$7,856) \$44,006.45 Furlock 280,220.04 (680.00) 627.20 280,167.24 (\$21,042) \$259,125.24								
Bakersfield 15,902.93 0.00 35.59 15,938.53 (\$7,856) \$8,082.53 Del Mar 0.00 0.00 0.00 0.00 0.00 0.00 Gureka 47,586.23 (47,692.74) 106.51 0.00 \$0.00 Fresno 45,888.50 0.00 102.71 45,991.21 (\$21,042) \$24,949.21 ndio 138,217.67 (270.00) 309.37 138,257.03 (\$7,856) \$130,401.03 Lancaster 118,403.60 (850.00) 265.02 117,818.61 (\$16,834) \$100,984.61 Jack Perris 229,069.37 (1,130.00) 512.71 228,452.08 (\$16,834) \$211,618.08 Monterey 36,350.09 35,000.00 (18,728.16) 81.36 52,703.29 (\$7,856) \$44,847.29 Pleasanton 223,659.30 0.00 500.61 224,159.91 (\$25,252) \$198,907.91 Garcamento 0.00 0.00 0.00 0.00 0.00 0.00 Garta Bernardino 199,350.3	Location	12/31/2010	Funds	Disbursements	Earned	5/31/2011	DUES	after 2012 Dues
Bakersfield 15,902.93 0.00 35.59 15,938.53 (\$7,856) \$8,082.53 Del Mar 0.00 0.00 0.00 0.00 0.00 0.00 Gureka 47,586.23 (47,692.74) 106.51 0.00 \$0.00 Fresno 45,888.50 0.00 102.71 45,991.21 (\$21,042) \$24,949.21 ndio 138,217.67 (270.00) 309.37 138,257.03 (\$7,856) \$130,401.03 Lancaster 118,403.60 (850.00) 265.02 117,818.61 (\$16,834) \$100,984.61 Jack Perris 229,069.37 (1,130.00) 512.71 228,452.08 (\$16,834) \$211,618.08 Monterey 36,350.09 35,000.00 (18,728.16) 81.36 52,703.29 (\$7,856) \$44,847.29 Pleasanton 223,659.30 0.00 500.61 224,159.91 (\$25,252) \$198,907.91 Garcamento 0.00 0.00 0.00 0.00 0.00 0.00 Garta Bernardino 199,350.3								
Del Mar 0.00 0.00 0.00 0.00 Eureka 47,586.23 (47,692.74) 106.51 0.00 \$0.00 Fresno 45,888.50 0.00 102.71 45,991.21 (\$21,042) \$24,949.21 ndio 138,217.67 (270.00) 309.37 138,257.03 (\$7,856) \$130,401.03 Lancaster 118,403.60 (850.00) 265.02 117,818.61 (\$16,834) \$100,984.61 Lake Perris 229,069.37 (1,130.00) 512.71 228,452.08 (\$16,834) \$211,618.08 Monterey 36,350.09 35,000.00 (18,728.16) 81.36 52,703.29 (\$7,856) \$44,847.29 Pleasanton 223,659.30 0.00 500.61 224,159.91 (\$25,252) \$198,907.91 Garamento 0.00 0.00 0.00 0.00 0.00 Garamento 0.00 0.00 0.00 0.00 0.00 Garamento 0.00 0.00 0.00 0.00 0.00 0.00 <td>Anderson</td> <td>,</td> <td></td> <td></td> <td></td> <td></td> <td>V: / /</td> <td></td>	Anderson	,					V: / /	
Eureka 47,586.23 (47,692.74) 106.51 0.00 \$0.00 Fresno 45,888.50 0.00 102.71 45,991.21 (\$21,042) \$24,949.21 ndio 138,217.67 (270.00) 309.37 138,257.03 (\$7,856) \$130,401.03 Lake Perris 229,069.37 (1,130.00) 512.71 228,452.08 (\$16,834) \$211,618.08 Monterey 36,350.09 35,000.00 (18,728.16) 81.36 52,703.29 (\$7,856) \$44,847.29 Pleasanton 223,659.30 0.00 500.61 224,159.91 (\$25,252) \$198,907.91 Garamento 0.00 0.00 0.00 0.00 0.00 0.00 Ganta Barbara 0.00 0.00 0.00 0.00 0.00 57,656.84 (\$21,042) \$36,614.84 Ganta Maria 114,963.26 0.00 257.32 115,220.58 \$115,220.58 Ganta Rosa 153,638.89 0.00 343.88 153,982.78 (\$21,042) \$132,940.78 Gu	Bakersfield					15,938.53	(\$7,856)	\$8,082.53
Gresno 45,888.50 0.00 102.71 45,991.21 (\$21,042) \$24,949.21 ndio 138,217.67 (270.00) 309.37 138,257.03 (\$7,856) \$130,401.03 Lancaster 118,403.60 (850.00) 265.02 117,818.61 (\$16,834) \$100,984.61 Lake Perris 229,069.37 (1,130.00) 512.71 228,452.08 (\$16,834) \$211,618.08 Monterey 36,350.09 35,000.00 (18,728.16) 81.36 52,703.29 (\$7,856) \$44,847.29 Pleasanton 223,659.30 0.00 500.61 224,159.91 (\$25,252) \$198,907.91 Garamento 0.00 0.00 0.00 0.00 0.00 0.00 0.00 Ganta Barbara 0.00 0.00 0.00 0.00 0.00 0.00 0.00 0.00 \$343.88 153,982.78 (\$21,042) \$132,940.78 \$10,420 \$132,940.78 \$10,420 \$132,940.78 \$10,420 \$132,940.78 \$10,420 \$132,940.78 \$10,420 \$132,940.	Del Mar							
Maio 138,217.67 (270.00) 309.37 138,257.03 (\$7,856) \$130,401.03 Lancaster 118,403.60 (850.00) 265.02 117,818.61 (\$16,834) \$100,984.61 Lake Perris 229,069.37 (1,130.00) 512.71 228,452.08 (\$16,834) \$211,618.08 Monterey 36,350.09 35,000.00 (18,728.16) 81.36 52,703.29 (\$7,856) \$44,847.29 Measanton 223,659.30 0.00 500.61 224,159.91 (\$25,252) \$198,907.91 Macramento 0.00 0.00 0.00 Man Bernardino 199,350.36 4,026.50 (146,166.22) 446.20 57,656.84 (\$21,042) \$36,614.84 Manta Barbara 0.00 0.00 0.00 Manta Maria 114,963.26 0.00 257.32 115,220.58 Manta Rosa 153,638.89 0.00 343.88 153,982.78 (\$21,042) \$132,940.78 Mata Maria 50,610.34 0.00 113.28 50,723.62 (\$3,367) \$47,356.62 Marlare 50,610.34 0.00 113.28 50,723.62 (\$7,856) \$44,006.45 Marlare 50,610.34 0.00 113.28 50,723.62 (\$7,856) \$44,006.45 Marlare 50,610.34 0.00 105.78 47,364.20 (\$21,042) \$26,322.20 Marlare 280,220.04 (680.00) 627.20 280,167.24 (\$21,042) \$259,125.24 Marlare 280,220.04 (880.00) 627.20 280,167.24 (\$2	Eureka	47,586.23		(47,692.74)				· ·
Lancaster 118,403.60 (850.00) 265.02 117,818.61 (\$16,834) \$100,984.61 Lake Perris 229,069.37 (1,130.00) 512.71 228,452.08 (\$16,834) \$211,618.08 Monterey 36,350.09 35,000.00 (18,728.16) 81.36 52,703.29 (\$7,856) \$44,847.29 Pleasanton 223,659.30 0.00 500.61 224,159.91 (\$25,252) \$198,907.91 Garramento 0.00 0.00 0.00 0.00 0.00 0.00 Ganta Barbara 0.00 0.00 0.00 0.00 0.00 \$36,614.84 Ganta Maria 114,963.26 0.00 257.32 115,220.58 \$115,220.58 Ganta Rosa 153,638.89 0.00 343.88 153,982.78 (\$21,042) \$132,940.78 Glockton (0.00) 0.00 0.00 0.00 0.00 0.00 Fuller 50,610.34 0.00 113.28 50,723.62 (\$3,367) \$47,356.62 Fuller 47,258.42	Fresno	,				,		
Lake Perris 229,069.37 (1,130.00) 512.71 228,452.08 (\$16,834) \$211,618.08 Monterey 36,350.09 35,000.00 (18,728.16) 81.36 52,703.29 (\$7,856) \$44,847.29 Pleasanton 223,659.30 0.00 500.61 224,159.91 (\$25,252) \$198,907.91 Garamento 0.00 0.00 0.00 0.00 0.00 57,656.84 (\$21,042) \$36,614.84 Ganta Barbara 0.00 0.00 0.00 0.00 0.00 0.00 0.00 Ganta Rosa 114,963.26 0.00 257.32 115,220.58 \$115,220.58 Ganta Rosa 153,638.89 0.00 343.88 153,982.78 (\$21,042) \$132,940.78 Stockton (0.00) 0.00 0.00 0.00 0.00 0.00 Culare 50,610.34 0.00 113.28 50,723.62 (\$3,367) \$47,356.62 Gulock 104,379.03 (\$52,750.21) 233.63 51,862.45 (\$7,856) \$44,006.45 <td>Indio</td> <td>138,217.67</td> <td></td> <td>(270.00)</td> <td>309.37</td> <td>138,257.03</td> <td>(\$7,856)</td> <td></td>	Indio	138,217.67		(270.00)	309.37	138,257.03	(\$7,856)	
Monterey 36,350.09 35,000.00 (18,728.16) 81.36 52,703.29 (\$7,856) \$44,847.29 Pleasanton 223,659.30 0.00 500.61 224,159.91 (\$25,252) \$198,907.91 Gacramento 0.00 0.00 0.00 0.00 0.00 0.00 Ganta Bernardino 199,350.36 4,026.50 (146,166.22) 446.20 57,656.84 (\$21,042) \$36,614.84 Ganta Barbara 0.00 0.00 0.00 0.00 0.00 0.00 0.00 Ganta Rosa 114,963.26 0.00 257.32 115,220.58 \$150,000 \$100,000 \$113,28 \$10,000 \$113,28 \$10,000	Lancaster	118,403.60		(850.00)	265.02	117,818.61	(\$16,834)	\$100,984.61
Pleasanton 223,659.30 0.00 500.61 224,159.91 (\$25,252) \$198,907.91 Gacramento 0.00 0.00 0.00 0.00 0.00 0.00 San Bernardino 199,350.36 4,026.50 (146,166.22) 446.20 57,656.84 (\$21,042) \$36,614.84 Santa Barbara 0.00 0.00 0.00 0.00 0.00 0.00 Santa Rosa 153,638.89 0.00 343.88 153,982.78 (\$21,042) \$132,940.78 Stockton (0.00) 0.00 (0.00) (0.00) Fulare 50,610.34 0.00 113.28 50,723.62 (\$3,367) \$47,356.62 Furlock 104,379.03 (52,750.21) 233.63 51,862.45 (\$7,856) \$44,006.45 Vallejo 47,258.42 0.00 105.78 47,364.20 (\$21,042) \$26,322.20 Ventura 280,220.04 (680.00) 627.20 280,167.24 (\$21,042) \$259,125.24	Lake Perris	229,069.37		(1,130.00)	512.71	228,452.08	(\$16,834)	\$211,618.08
Sacramento 0.00 0.00 0.00 0.00 San Bernardino 199,350.36 4,026.50 (146,166.22) 446.20 57,656.84 (\$21,042) \$36,614.84 Santa Barbara 0.00 0.00 0.00 0.00 0.00 0.00 Santa Maria 114,963.26 0.00 257.32 115,220.58 \$115,220.58 Santa Rosa 153,638.89 0.00 343.88 153,982.78 (\$21,042) \$132,940.78 Stockton (0.00) 0.00 (0.00) (0.00) Fulare 50,610.34 0.00 113.28 50,723.62 (\$3,367) \$47,356.62 Furlock 104,379.03 (52,750.21) 233.63 51,862.45 (\$7,856) \$44,006.45 Vallejo 47,258.42 0.00 105.78 47,364.20 (\$21,042) \$26,322.20 Ventura 280,220.04 (680.00) 627.20 280,167.24 (\$21,042) \$259,125.24	Monterey	36,350.09	35,000.00	(18,728.16)	81.36	52,703.29	(\$7,856)	\$44,847.29
San Bernardino 199,350.36 4,026.50 (146,166.22) 446.20 57,656.84 (\$21,042) \$36,614.84 Santa Barbara 0.00 0.00 0.00 0.00 0.00 0.00 Santa Maria 114,963.26 0.00 257.32 115,220.58 \$115,220.58 Santa Rosa 153,638.89 0.00 343.88 153,982.78 (\$21,042) \$132,940.78 Stockton (0.00) 0.00 (0.00) (0.00) (0.00) (0.00) Fulare 50,610.34 0.00 113.28 50,723.62 (\$3,367) \$47,356.62 Furlock 104,379.03 (52,750.21) 233.63 51,862.45 (\$7,856) \$44,006.45 Vallejo 47,258.42 0.00 105.78 47,364.20 (\$21,042) \$26,322.20 Ventura 280,220.04 (680.00) 627.20 280,167.24 (\$21,042) \$259,125.24	Pleasanton	223,659.30		0.00	500.61	224,159.91	(\$25,252)	\$198,907.91
Santa Barbara 0.00 0.00 0.00 0.00 Santa Maria 114,963.26 0.00 257.32 115,220.58 \$115,220.58 Santa Rosa 153,638.89 0.00 343.88 153,982.78 (\$21,042) \$132,940.78 Stockton (0.00) 0.00 (0.00) (0.00) Fulare 50,610.34 0.00 113.28 50,723.62 (\$3,367) \$47,356.62 Furlock 104,379.03 (52,750.21) 233.63 51,862.45 (\$7,856) \$44,006.45 Vallejo 47,258.42 0.00 105.78 47,364.20 (\$21,042) \$26,322.20 Ventura 280,220.04 (680.00) 627.20 280,167.24 (\$21,042) \$259,125.24	Sacramento	0.00		0.00	0.00			
Santa Maria 114,963.26 0.00 257.32 115,220.58 \$115,220.58 Santa Rosa 153,638.89 0.00 343.88 153,982.78 (\$21,042) \$132,940.78 Stockton (0.00) 0.00 (0.00) (0.00) Fulare 50,610.34 0.00 113.28 50,723.62 (\$3,367) \$47,356.62 Furlock 104,379.03 (52,750.21) 233.63 51,862.45 (\$7,856) \$44,006.45 Vallejo 47,258.42 0.00 105.78 47,364.20 (\$21,042) \$26,322.20 Ventura 280,220.04 (680.00) 627.20 280,167.24 (\$21,042) \$259,125.24	San Bernardino	199,350.36	4,026.50	(146,166.22)	446.20	57,656.84	(\$21,042)	\$36,614.84
Santa Rosa 153,638.89 0.00 343.88 153,982.78 (\$21,042) \$132,940.78 Stockton (0.00) 0.00 (0.00) (0.00) (\$3,367) \$47,356.62 Fulare 50,610.34 0.00 113.28 50,723.62 (\$3,367) \$47,356.62 Furlock 104,379.03 (\$2,750.21) 233.63 51,862.45 (\$7,856) \$44,006.45 Vallejo 47,258.42 0.00 105.78 47,364.20 (\$21,042) \$26,322.20 Ventura 280,220.04 (680.00) 627.20 280,167.24 (\$21,042) \$259,125.24	Santa Barbara	0.00		0.00	0.00	0.00		
Stockton (0.00) 0.00 (0.00) (0.00) Culare 50,610.34 0.00 113.28 50,723.62 (\$3,367) \$47,356.62 Curlock 104,379.03 (52,750.21) 233.63 51,862.45 (\$7,856) \$44,006.45 Vallejo 47,258.42 0.00 105.78 47,364.20 (\$21,042) \$26,322.20 Ventura 280,220.04 (680.00) 627.20 280,167.24 (\$21,042) \$259,125.24	Santa Maria	114,963.26		0.00	257.32	115,220.58		\$115,220.58
Fulare 50,610.34 0.00 113.28 50,723.62 (\$3,367) \$47,356.62 Furlock 104,379.03 (\$2,750.21) 233.63 \$1,862.45 (\$7,856) \$44,006.45 Vallejo 47,258.42 0.00 105.78 47,364.20 (\$21,042) \$26,322.20 Ventura 280,220.04 (680.00) 627.20 280,167.24 (\$21,042) \$259,125.24	Santa Rosa	153,638.89		0.00	343.88	153,982.78	(\$21,042)	\$132,940.78
Furlock 104,379.03 (52,750.21) 233.63 51,862.45 (\$7,856) \$44,006.45 Vallejo 47,258.42 0.00 105.78 47,364.20 (\$21,042) \$26,322.20 Ventura 280,220.04 (680.00) 627.20 280,167.24 (\$21,042) \$259,125.24	Stockton	(0.00)		0.00	(0.00)	(0.00)		
Vallejo 47,258.42 0.00 105.78 47,364.20 (\$21,042) \$26,322.20 Ventura 280,220.04 (680.00) 627.20 280,167.24 (\$21,042) \$259,125.24	Tulare	50,610.34		0.00	113.28	50,723.62	(\$3,367)	\$47,356.62
Ventura 280,220.04 (680.00) 627.20 280,167.24 (\$21,042) \$259,125.24	Turlock	104,379.03		(52,750.21)	233.63	51,862.45	(\$7,856)	\$44,006.45
	Vallejo	47,258.42		0.00	105.78	47,364.20	(\$21,042)	\$26,322.20
Victorville 11,231.49 0.00 25.14 11,256.63 (\$7,856) \$3,400.63	Ventura	280,220.04		(680.00)	627.20	280,167.24	(\$21,042)	\$259,125.24
	Victorville	11,231.49		0.00	25.14	11,256.63	(\$7,856)	\$3,400.63

WWW.CALFAIRS.NET HOMEPAGE



WWW.CALFAIRS.NET

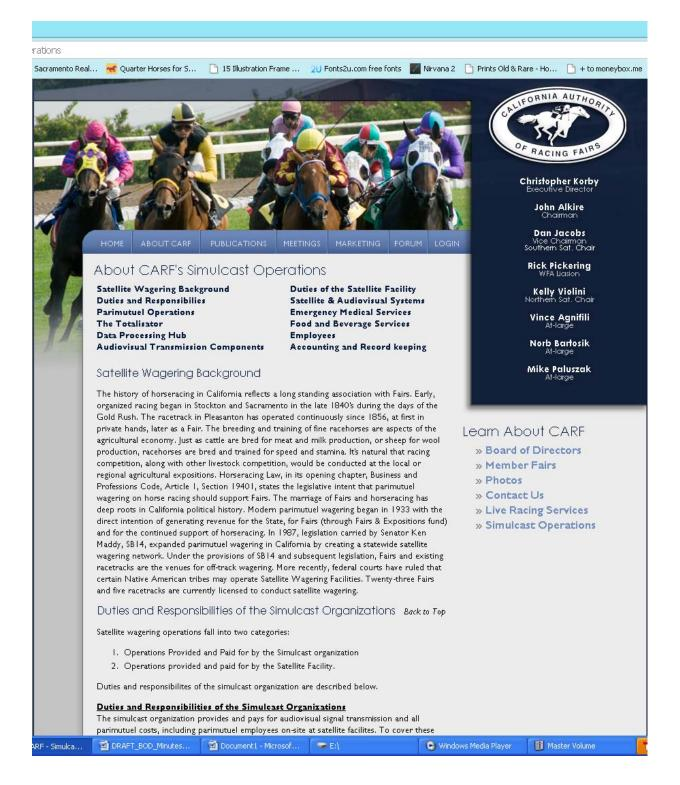
SATELLITE PHOTOS



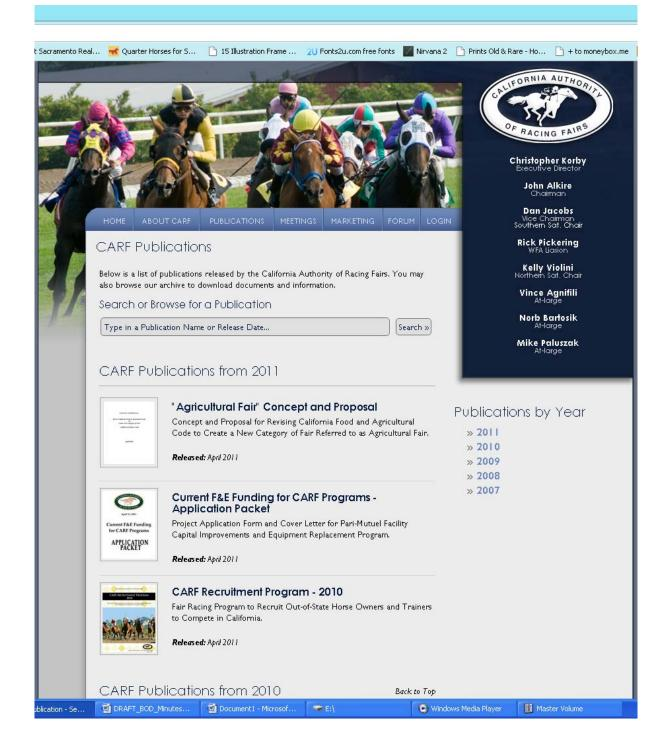
WWW.CALFAIRS.NET LIVE RACING SERVICES



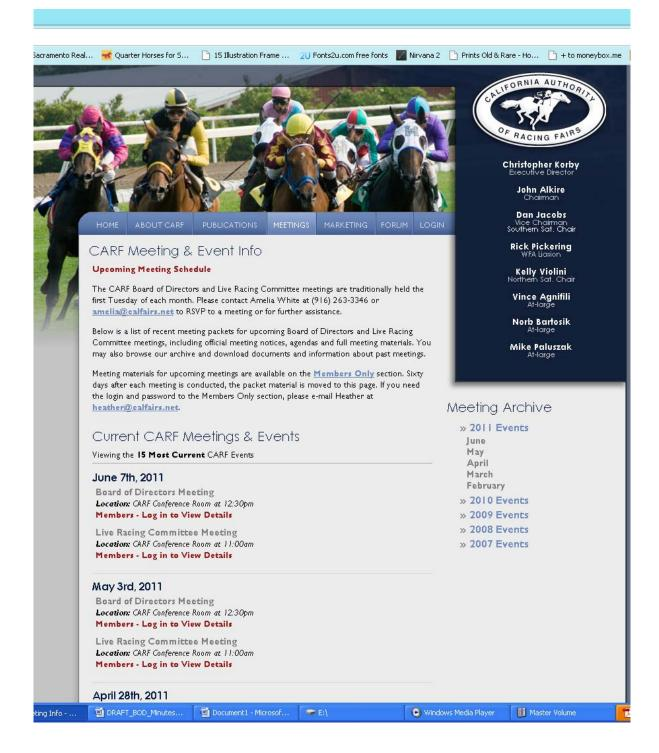
WWW.CALFAIRS.NET SIMULCAST OPERATIONS



WWW.CALFAIRS.NET PUBLICATIONS

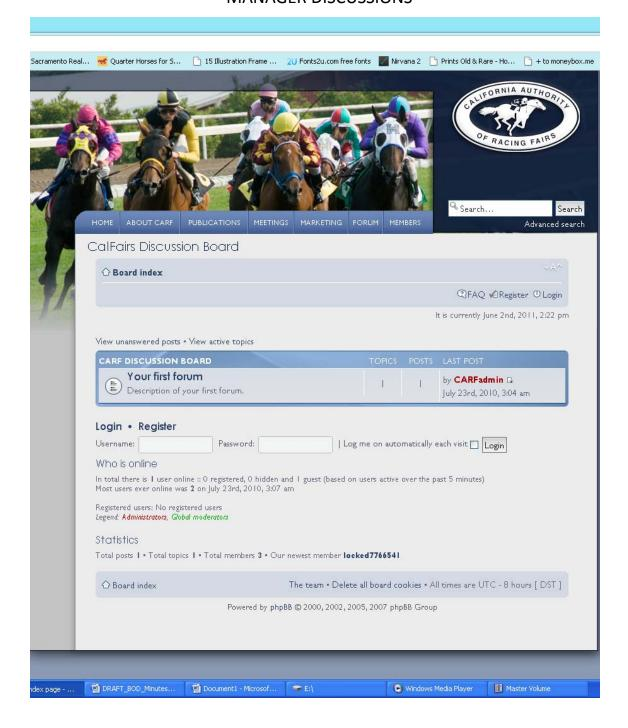


<u>WWW.CALFAIRS.NET</u> MEETING MINUTES & PACKETS



WWW.CALFAIRS.NET

FORUM FOR NOTIFICATIONS AND SATELLITE MANAGER DISCUSSIONS

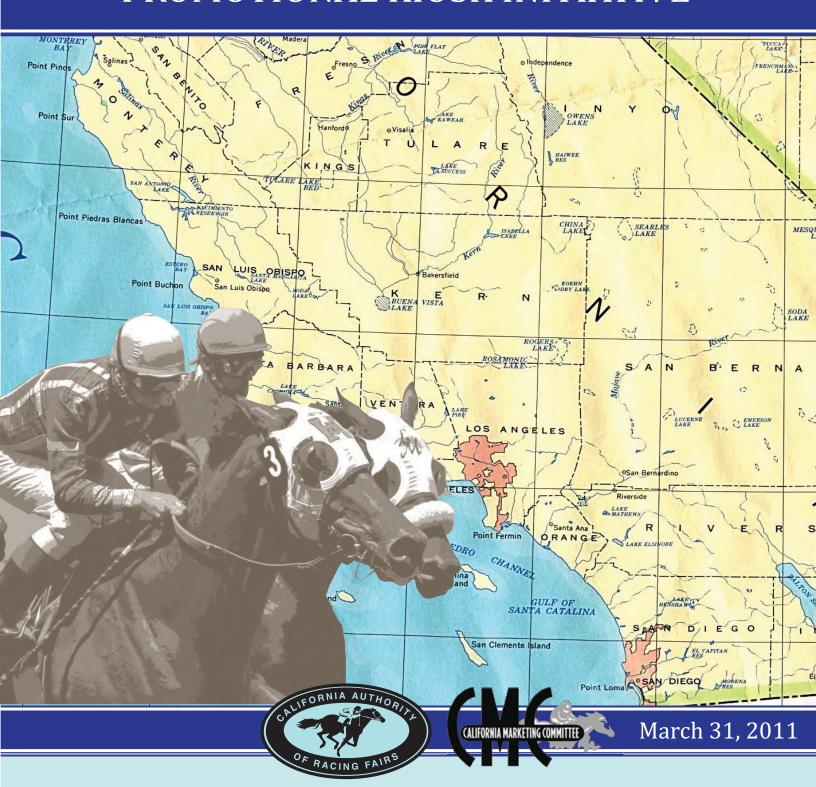


Prepared by the California Authority of Racing Fairs

CALIFORNIA MARKETING COMMITTEE

Statewide Initiative for Deploying Promotional Kiosks at Venues Outside of Racetracks:

PROMOTIONAL KIOSK INITIATIVE



CALIFORNIA MARKETING COMMITTEE Promotional Kiosk Initiative

Overview:

The Race Tracks and Fairs are initiating a program in association with Local 280 (pari-mutuel clerks) to deploy **PROMOTIONAL KIOSKS** at venues outside of racetracks. CMC has offered assistance in this initiative. Locations being considered for deployment include but are not limited to Fairs, street fairs and farmer's markets. The objective of the initiative is to promote California racing (highlighting current live meets) and to generate a database of new prospective racing fans. All CA racing associations will share in database information.

Kiosk Design:

Bailey Gardiner, at the direction of the CMC (California Marketing Committee) has created potential design concepts (attached.) CARF, in collaboration with CMC, has initiated design and production of two kiosks (one indoor / one outdoor) for placement at CA Fairs throughout the state. CARF has indicated a budget and design concepts will be available by March 25. The possibility exists for CARF to produce kiosks that will be utilized at non-Fair sites in Southern California as well.

ADW Component:

In an effort to create additional customer interest, inclusion of ADW platforms has been discussed with the kiosk initiative. The ADW component would allow the promotion of wagering on key events (i.e. Kentucky Derby) as well as the ability to educate customers on the ease of in-home wagering and subsequent incentive offers (i.e. "bet \$100 / get \$100.") If an ADW component is added, the current live meet operator would have the opportunity to select its designated ADW partner. No wagering would take place at the promotional kiosks.

Locations:

Due to costs involved with renting kiosk space at high traffic malls and airports (monthly fees of \$5,000 - \$20,000) more economical locations are suggested (i.e. Fairs, street fairs, farmer's markets.) CARF will coordinate placement at recognized California agricultural Fairs.

CMC:

Subject to the approval of the CMC Board of Directors, it's suggested CMC be the contracting entity for non-Fair location rentals and kiosks production. CARF has offered to coordinate production and deployment of kiosks at recognized agricultural Fairs. Upon approval from the CMC BOD, CMC would make recommendations to race tracks / CMC subcommittee on kiosk locations.

Race Track Involvement:

During its live meet, each racing association will be responsible for providing promotional materials for kiosks as well as the coordination / implementation of staffing (Local 280 employees.)

Staffing Levels:

Once a schedule has been developed and approved by all parties, the total number of "work days" provided for Local 280 employees will be compiled. It's recommended that additional on-track (during live racing) customer service positions (two per live racing day as needed) be provided to Local 280 employees until the total number of "work days" is equal to the total amount of live thoroughbred racing days in California for the calendar year, multiplied by two.

Costs:

Each racing association is responsible for employee (Local 280 employees) costs associated with the promotional kiosk initiative through N/SCOTWInc. Any other program funding for kiosk design, production and location rental costs in excess of \$8,000 would need CMC Board review and approval. CMC may designate racing associations, CARF or other designees to carry out the program. ADW companies may provide sponsorship funding through racing associations.

California Authority of Racing Fairs California Horse Racing

COMPOSITE: Horse Racing Display

Concept #2 - Indoor







California Authority of Racing Fairs Agency Income Statement March 31, 2011

	2009 Year End Actual	2010 Year End Actual	2009 YTD Actual	2010 YTD Actual	2011 YTD Actual	2011 Annual Budget	2011 Budget Variance	2011 % Budget
Revenue:								
Other Revenue	148	(2,326)	15	30	0	500	(500)	0%
Interest Income	30,515	18,003	3,587	7,185	2,229	30,000	(27,771)	7%
Member Dues	282,532	290,107	70,633	73,228	73,228	292,913	(219,685)	25%
CARF South Programs Admin Fee	25,351	21,256	6,908	5,665	4,033	18,806	(14,773)	21%
CARF Projects Admin Fee	66,063	141,872	9,543	8,422	0	195,000	(195,000)	0%
CARF Live Racing Admin Fee	112,869	108,854	13,043	13,867	89,020	182,611	(93,591)	49%
CARF @ Leased Facility Revenue	(311,170)	0	0	0	0	0	0	0%
Total Revenue	206,308	577,767	103,729	108,397	168,510	719,830	(551,320)	23%
Expenses:								
Salaries	226,671	241,506	56,518	56,462	66,062	305,173	239,111	22%
Employee Benefits	23,714	18,890	6,398	3,240	8,688	30,000	21,312	29%
Post Retirement Benefits	666,317	34,458	13,228	8,617	8,706	35,000	26,294	25%
Payroll Taxes	12,487	12,529	4,669	4,452	4,757	15,000	10,243	32%
Accounting Costs	17,209	17,272	4,644	4,067	5,688	18,750	13,063	30%
Audit Services	7,125	6,375	0	0	0	6,375	6,375	0%
Automobile Expense	435	10,650	10	3,668	0	4,000	4,000	0%
Contracted Services	543	10,435	256	328	30	5,000	4,970	1%
Depreciation	13,881	11,985	3,558	3,394	0	10,000	10,000	0%
Dues & Subscriptions	36,048	11,952	3,282	2,863	202	1,000	798	20%
Insurance Expense	37,784	37,127	9,446	9,286	9,277	41,000	31,723	23%
Legal Expenses	11,413	21,720	195	11,105	1,570	12,500	10,930	13%
Legislative Expenses	53,508	53,796	13,271	13,450	9,411	63,000	53,589	15%
Meetings Expense	5,398	6,852	1,459	729	815	5,000	4,185	16%
Misc. (Ag Day Sponsor)	2,482	2,010	2,083	200	0	2,500	2,500	0%
Office Supplies	23,754	27,882	6,743	6,817	4,913	25,000	20,087	20%
Postage & Shipping	5,987	3,117	890	461	470	4,000	3,530	12%
Rent (Tribute Road)	38,916	38,265	9,605	9,936	8,942	45,000	36,058	20%
Repairs & Maintenance	0	674	0	674	0	1,000	1,000	0%
Telephone Expense	7,390	9,492	1,894	2,114	2,950	10,000	7,050	29%
Training	0	0	0	0	0	2,500	2,500	0%
Travel Expense	25,280	27,226	7,775	7,503	1,677	27,500	25,823	6%
Total Expenses	1,216,340	604,215	145,925	149,365	134,158	669,298	535,140	20%
Agency Income (Loss)	(1,010,031)	(26,448)	(42,197)	(40,969)	34,352	50,532	(16,181)	
Southern Program Income (Loss)	7,142	8,153	2,367	2,702	4,212	2,444	(27,778)	
Total BS Net Income (Loss)	(1,002,890)	(18,295)	(39,830)	(38,266)	38,564	52,976	(43,959)	

California Authority of Racing Fairs Southern Region Income Statement March 31, 2011

	2009	2010	2009	2010	2011	2011	2011	2011
	Year End	Year End	YTD	YTD	YTD	Annual	Budget	% Budget
	Actual	Actual	Actual	Actual	Actual	Budget	Variance	
Program Revenue:								
Program Sales	343,634	285,716	92,112	75,537	63,820	250,750	(186,930)	25%
Other Revenue	0	0	0	0	0	0	0	0%
Royalties/Fees Due Host	(311,141)	(256,307)	(82,837)	(67,169)	(55,575)	(229,500)	173,925	24%
Total Revenue	32,493	29,409	9,275	8,367	8,245	21,250	(13,005)	39%
Expenses:								
Legal Expenses	0	0	0	0	0	0	0	0%
Meetings Expense	0	0	0	0	0	0	0	0%
Misc Exp.(Storage)	0	0	0	0	0	0	0	0%
Office Supplies	0	0	0	0	0	0	0	0%
Paper Expense	0	0	0	0	0	0	0	0%
Postage & Shipping	0	0	0	0	0	0	0	0%
Printing Supplies	0	0	0	0	0	0	0	0%
Rent & Utility Expenses	0	0	0	0	0	0	0	0%
Repairs & Maintenance	0	0	0	0	0	0	0	0%
Telephone Expense	0	0	0	0	0	0	0	0%
Travel Expense	0	0	0	0	0	0	0	0%
Total Expenses	0	0	0	0	0	0	0	0%
Operating Income (Loss)	32,493	29,409	9,275	8,367	8,245	21,250	(13,005)	39%
CARF Admin Fee Rebate	25,351	21,256	6,908	5,665	4,033	18,806	14,773	21%
Income (Loss)	7,142	8,153	2,367	2,702	4,212	2,444	(27,778)	172%

California Authority of Racing Fairs Project Management Income Statement March 31, 2011

	2009 Year End	2010 Year End	2009 YTD	2010 YTD	2011 YTD	2011 Annual	2011 Budget	2011 % Budget
	Actual	Actual	Actual	Actual	Actual	Budget	Variance	
Revenue:								
CARF Admin Fee	66,063	141,872	9,543	8,422	0	195,000	(195,000)	0%
Project Management	79,199	85,559	18,190	19,240	0	81,935	(81,935)	0%
Total Revenue	145,262	227,432	27,733	27,662	0	276,935	(276,935)	0%
Expenses:								
Salaries Expense	58,723	63,396	13,416	14,310	0	58,035	58,035	0%
Employee Benefits	7,287	8,538	2,056	2,133	0	9,000	9,000	0%
Payroll Taxes	2,832	3,076	909	930	0	3,000	3,000	0%
Accounting Costs	6,500	6,620	1,625	1,625	0	7,500	7,500	0%
Audit Services	2,550	2,550	0	0	0	2,550	2,550	0%
Automobile Expense	0	0	0	0	0	0	0	0%
Contracted Services	0	0	0	0	0	0	0	0%
Telephone Expense	708	754	185	173	0	1,000	1,000	0%
Travel Expense	42	68	0	68	0	250	250	0%
Misc. Storage	558	558	0	0	0	600	600	0%
Total Expenses	79,199	85,559	18,190	19,240	0	81,935	81,935	0%
CARF Admin Fee	66,063	141,872	9,543	8,422	0	195,000	195,000	0%

California Authority of Racing Fairs Live Racing Income Statement March 31, 2011 2009 = 79dys 2010 = 64 days

	2009 Year End	2010 Year End Actual	2009 YTD	2010 YTD	2011 YTD	2011 Annual	2011 Budget Variance	2011 % Budget
Revenues:	Actual	Actual	Actual	Actual	Actual	Budget	variance	
Change Fund Admin Fee	17,065	14,074	4,865	4,596	0	15,000	(15,000)	0%
Racing Fairs Admin Fee	74,561	69,032	8,178	9,271	6,520	85,111	(78,591)	8%
Supplemental Purses Admin Fee	22,000	22,000	0,176	9,271	82,500	82,500	(78,391)	100%
				0				
NCOTWINC Reimbursement	29,000	29,000	100.044		0	29,000	(29,000)	0%
Racing Fairs Reimbursement	1,059,854	1,003,686	109,044	123,614		1,082,942	(996,022)	8%
Advertising Revenue	4,100	4,550	122.097	127.491	175.040	4,000	(4,000)	0%
Total	1,206,580	1,142,343	122,087	137,481	175,940	1,298,553	(1,122,613)	14%
Exponence								
Expenses: Salaries	230,562	255,146	47,160	57,779	50,778	251,517	200,739	20%
Employee Benefits	44,792	46,948	11,427	11,801	11,555	47,000	35,445	25%
Payroll Taxes	11,877	13,103	3,433	4,078	3,698	13,500	9,802	27%
Accounting Costs	52,250	43,035	10,562	10,562	10,567	48,750	38,183	22%
Audit Services	16,575	25,323	0	7,128	0	16,575	16,575	0%
Automobile Expense	1,182	64	0	0	0	5,100	5,100	0%
Depreciation	0	0	0	0	0	0	0	0%
Dues & Subscriptions, NTRA	12,286	10,109	2,993	2,527	0	1,000	1,000	0%
Insurance Expense	0	0	0	0	0	0	0	0%
Legal Expenses	0	8,734	0	0	0	10,000	10,000	0%
Meetings Expense	1,111	3,440	142	341	1	5,000	4,999	0%
Misc. Exp (Harness, Storage, Bank fee)	58	0	0	0	0	0	0	0%
Telephone Expense	3,363	3,924	837	1,009	539	3,000	2,461	18%
Travel Expense	45,184	29,898	3,150	1,601	1,129	35,000	33,871	3%
Sub-Totals	419,240	439,725	79,704	96,826	78,268	436,442	358,174	18%
Racing Support Services:								
Announcer	26,596	23,904	0	0	0	26,000	26,000	0%
Condition Bk/Program Cover	22,491	15,245	0	222	0	20,000	20,000	0%
Courier Service (Pgm Distribution)	0	0	0	0	0	0	0	0%
Racing Operations Support	79,601	78,325	3,273	4,672	2,428	90,000	87,572	3%
TC02 Testing	54,880	7,425	0	0	0	15,000	15,000	0%
Marketing	1,783	3,901	456	648	70	5,000	4,930	1%
Network Management	3,321	1,548	710	405	330	3,000	2,670	11%
Paymaster	20,298	8,106	848	1,826	677	11,500	10,823	6%
Program Production	178,814	179,004	2,114	2,548	2,196	205,000	202,804	1%
Racing Office System	53,156	43,739	2,417	619	523	55,000	54,477	1%
Recruitment	22,721	31,108	15,569	11,865	104	10,000	9,896	1%
Jumbo Screen	125,000	126,250	0	0	0	160,000	160,000	0%
Supplies	19,158	15,964	1,811	177	170	20,000	19,830	1%
Tattooing	20,469	17,200	2,140	3,808	2,153	19,000	16,847	11%
Timing/Clocker	22,430	22,805	0	0	0	0	0	0%
Transportation	3,465	2,150	0	0	0	5,000	5,000	0%
TV Production/Simulcast	20,288	17,088	0	0	0	35,000	35,000	0%
Sub-Totals	674,471	593,763	29,340	26,788	8,652	679,500	670,848	1%
	J 1 1 1 1 1 1 1 1 1 1 1 1 1 1 1 1 1 1 1	575,105	-2,510	_0,700	5,052	0.7,000	0,0,010	1/0
Total Expenses	1,093,711	1,033,488	109,044	123,614	86,920	1,115,942	1,029,022	8%
CARF Admin Fee	112,869	108,854	13,043	13,867	89,020	182,611	93,591	49%

California Authority of Racing Fairs								
CARF @ Leased Facility								
March 31, 2011								
	2009	2010	2009	2010	2011	2011	2011	2011
	Year End	Year End	YTD	YTD	YTD	Annual	Budget	% Budget
	Actual	Actual	Actual	Actual	Actual	Budget	Variance	
Revenues:								
Commissions - CARF@GG	2,859,642	0	0	0	0	0	0	0%
Non Wagering Revenue - CARF@GG	0	0	0	0	0	0	0	0%
Total	2,859,642	0	0	0	0	0	0	0%
Expenses:								
PRA - Labor (Sal,Bene,Tax)	96,106	0	0	0	0	0	0	0%
PRA - COGS	0	0	0	0	0	0	0	0%
PRA - Financial Dept. Allocation	0	0	0	0	0	0	0	0%
PRA - Direct Invoices	2,998,791	0	0	0	0	0	0	0%
CARF Direct Invoices	18,531	0	0	0	0	0	0	0%
CARF Billback Allocation	57,383	0	0	0	0	0	0	0%
Sub-Totals	3,170,811	0	0	0	0	0	0	0%
CARF @ Leased Facility Net Income	-311,170	0	0	0	0	0	0	0%

CALIFORNIA AUTHORITY OF RACING FAIRS BALANCE SHEET March 31, 2011

ASSETS

Current Assets	CURRENT YTD 3/31/11	PRIOR YTD 3/31/10
CASH - LAIF & INVESTMENTS	243,741	4,285,214
CASH - OPERATING/MM	141,188	791,048
CHECKING - TOC PURSE	24,600	257,332
CHECKING - RACING TRUST	1,195,763	0
MARKETABLE SECURITIES	2,393,513	4,232,725
A/R - DUES	73,229	19,851
A/R - PROGRAMS	55,042	112,442
A/R - RACING FAIRS	142,261	449,410
A/R - F&E/OTHER A/R	52,229	2,011,546
PREPAIDS/DEPOSITS	43,573	38,759
OPEB ASSETS	91,955	91,955
Total Current Assets	4,457,093	12,290,283
Fixed Assets		
AUTOMOBILE	37,967	4,018
FURNITURE & EQUIPMENT	1,646	2,239
COMPUTER HARDWARE/SOFTWARE	7,050	10,071
TRACK EQUIPMENT	59,400	59,400
Total Fixed Assets (Net of Depr.)	106,062	75,728
TOTAL ASSETS	4,563,155	12,366,011
LIABILITIES & NET ASSETS		
Current Liabilities		
A/P & WITHHOLDINGS	334,589	1,233,306
A/P - PROGRAM ROYALTIES TO HOST	58,672	99,246
RACING DISTRIBUTIONS	45,022	(134,985)
PURSES	1,435,368	1,290,761
TRACK SAFETY/MAINT.	(16,487)	852,362
INFOTEXT UPGRADE	0	159,129
MISC PROJECT FUNDS	0	0
LOU-1 - TIMING/TRACK SURFACE/AREA ENHANC	0	0
LOU-2 - SPECIAL EVENT CENTERS	0	0
LOU-3 - SATELLITE SURVEY/TURF STUDY	0	0
EQUIPMENT REPLACEMENT FUND	0	1,372,674
LOU-5 - SYMPOSIUM	3,805	3,805
FACILITY IMPROVEMENTS & UPGRADES	0	515,013
CAPITAL IMPROVEMENT FUND	1,000,000	3,162,324
Total Current Liabilities Non-Current Liabilities	1,860,969	8,553,634
CHRIMS FUNDS	90,770	89,718
CHANGE FUND	0	1,014,000
FAIRS - EQUIP REPLACEMENT FUNDS	1,841,668	1,996,550
Total Non-Current Liabilities		3,100,267
TOTAL LIABILITIES	3,793,406	11,653,902
Net Assets		
FUND EQUITY	708,911	728,101
F&E Net Assets	22,275	22,275
CARF@GG	0	0
RETIREMENT CONTINGENCY	0	0
NET INCOME/LOSS	38,564	(38,266)
Total Net Assets	769,749	712,110
TOTAL LIABILITIES & NET ASSETS	4,563,155	12,366,011
		·



OPERATING ACCOUNT 1776 TRIBUTE ROAD SUITE 100 SACRAMENTO, CA 95815 (916) 263-6160

WEST AMERICA BANK POINT WEST OFFICE 1610 ARDENWAY, SUITE 199 SACRAMENTO, CA 95815

90-4021-1211

CHECK NUMBER

35461

4

DATE 4/27/2011

Twenty-four thousand and xx / 100-----

\$

24,000.00

VOID AFTER 90 DAYS

PAY TO THE ORDER OF

Blue Ribbon Foundation 1776 Tribute Rd. Suite 200 Sacramento, CA 95815

#O35461# #121140218# O601062268#

Check Number: 35461 **Check Date:**

4/27/2011

Blue Ribbon Foundation

Inv / Acct / Policy #	Date	Description	Balance	Discount	Withheld	Net Pay
2010 CMC Marketing	4/27/2011	2010 CMC Marketing	24,000.00	0.00	0.00	24,000.00
		Totals:	24,000.00	0.00	0.00	24,000.00

OFFICIAL PROGRAM 2011





296573

SAN JOAQUIN COUNTY FAIR 296573